



SunLine Transit Agency/ SunLine Services Group February 22, 2023 12:00 p.m.

Joint Regular Meeting of the SunLine Transit Agency & SunLine Services Group Board of Directors Regular Board of Directors Meeting

VIA VIDEOCONFERENCE

Pursuant to California Government Code section 54953(e), the Board of Directors regular meeting will be conducted remotely through Zoom. Please follow the instructions below to join the meeting remotely.

INSTRUCTIONS FOR ELECTRONIC PARTICIPATION

Join Zoom Meeting - from PC, Laptop or Phone

https://us02web.zoom.us/j/88168365128 Meeting ID: 881 6836 5128

Teleconference Dial In 888-475-4499 (Toll Free) Conference Number: 881 6836 5128

One tap mobile +16699009128,,88168365128#

Phone controls for participants:

The following commands can be used on your phone's dial pad while in Zoom meeting:

• *6 - Toggle mute/unmute

• *9 - Raise hand

For members of the public wishing to submit comment in connection with the Board Meeting: public comment requests may be submitted via email to the Clerk of the Board at clerkoftheboard@sunline.org prior to February 21, 2023 at 5:00 p.m. with your name, telephone number and subject of your public comment (agenda item or non-agenda item). Members of the public may make public comments through their telephone or Zoom connection when recognized by the Chair. Those who have submitted a request to speak by the deadline above will be recognized first, then anyone else who wishes to speak will be provided an opportunity to make public comment. If you send written comments, your comments will be made part of the official record of the proceedings and read into the record if they are received by the deadline above.

SUNLINE TRANSIT AGENCY/ SUNLINE SERVICES GROUP BOARD OF DIRECTORS MEETING FEBRUARY 22, 2023 ITEM

PAGE 2

RECOMMENDATION

In compliance with the Brown Act and Government Code Section 54957.5, agenda materials distributed 72 hours prior to the meeting, which are public records relating to open session agenda items, will be available for inspection by members of the public prior to the meeting at SunLine Transit Agency's Administration Building, 32505 Harry Oliver Trail, Thousand Palms, CA 92276 and on the Agency's website, www.sunline.org.

In compliance with the Americans with Disabilities Act, Government Code Section 54954.2, and the Federal Transit Administration Title VI, please contact the Clerk of the Board at (760) 343-3456 if special assistance is needed to participate in a Board meeting, including accessibility and translation services. Notification of at least 72 hours prior to the meeting time will assist staff in assuring reasonable arrangements can be made to provide assistance at the meeting.

<u>ITEM</u> <u>RECOMMENDATION</u>

- 1. CALL TO ORDER
- 2. FLAG SALUTE
- 3. ROLL CALL
- 4. PRESENTATIONS
- 5. FINALIZATION OF AGENDA
- 6. APPROVAL OF MINUTES
 - a) January 25, 2023 Joint Board Meeting (PAGE 5-9)
- 7. PUBLIC COMMENTS

RECEIVE COMMENTS

APPROVE

NON AGENDA ITEMS

Members of the public may address the Board regarding any item within the subject matter jurisdiction of the Board; however, no action may be taken on off-agenda items unless authorized. Comments shall be limited to matters not listed on the agenda. Members of the public may comment on any matter listed on the agenda at the time that the Board considers that matter. Each person's presentation is limited to a maximum of three (3) minutes.

8. BOARD MEMBER COMMENTS

RECEIVE COMMENTS

SUNLINE TRANSIT AGENCY/ SUNLINE SERVICES GROUP BOARD OF DIRECTORS MEETING FEBRUARY 22, 2023 ITEM

PAGE 3

RECOMMENDATION

9. CONSENT CALENDAR

All items on the Consent Calendar will be approved by one motion, and there will be no discussion of individual items unless a Board Member requests a specific item be pulled from the calendar for separate discussion. The public may comment on any item.

| | RECEIVE & FILE |
|---|------------------------------|
| 9a) Checks \$1,000 and Over Report for December 2022 | (PAGE 10-14) |
| 9b) Credit Card Statement for December 2022 | (PAGE 15-23) |
| 9c) Monthly Budget Variance Report for December 2022 | (PAGE 24-28) |
| 9d) Contracts Signed in Excess of \$25,000 for January 2023 | (PAGE 29-30) |
| 9e) Union & Non-Union Pension Investment Asset Summary December 2022 | (PAGE 31-42) |
| 9f) Ridership Report for January 2023 | (PAGE 43-46) |
| 9g) SunDial Operational Notes for January 2023 | (PAGE 47-49) |
| 9h) Metrics for January 2023 | (PAGE 50-72) |
| 9i) Board Member Attendance for January 2023 | (PAGE 73-74) |
| 9j) SSG/SRA Checks \$1,000 and Over Report for December 2022 | (PAGE 75-76) |
| 9k) SSG Monthly Budget Variance Report for December 2022 | (PAGE 77-79) |
| 9l) Taxi Trip Data – January 2023 | (PAGE 80-81) |
| ENHANCED SECURITY GUARD SERVICES (Staff: Bryan Valenzuela, Deputy Chief Safety Officer) | INFORMATION (PAGE 82) |

11. GENERAL COUNSEL'S REPORT

10.

12. CEO/GENERAL MANAGER'S REPORT

PAGE 4

RECOMMENDATION

13. CLOSED SESSION

a) CONFERENCE WITH LEGAL COUNSEL - EXISTING LITIGATION

Pursuant to Government Code section 54956.9(d)(1) Two (2) matters:

Navarrete v. SunLine Transit Agency

Riverside Co. Superior Court; Case No. CVRI2103875 (previously consolidated with CVRI2104825)

<u>Javier Francisco Rendon (deceased) v. SunLine Transit Agency</u> Workers Compensation Appeals Board, Case No. ADJ 15111949

b) **CONFERENCE WITH LABOR NEGOTIATORS**

Pursuant to Government Code section 54957.6

Agency designated representatives: Lauren Skiver, CEO/GM SunLine, Irma

Rodriguez Moisa, Special Legal Counsel

Employee organizations: Amalgamated Transit Union Local 1277

c) PUBLIC EMPLOYEE PERFORMANCE EVALUATION

Pursuant to Government Code section 54957(b)
Positions: Chief Executive Officer/General Manager

d) CONFERENCE WITH LABOR NEGOTIATOR

Pursuant to Government Code section 54957.6 Labor Negotiator: Board Chair Glenn Miller, General Counsel Eric Vail Employee Organizations:

Unrepresented Employee – Chief Executive Officer/General Manager

14. NEXT MEETING DATE

March 22, 2023 at 12 p.m.

15. ADJOURN

ITEM 6

MINUTES

Joint SunLine Transit Agency/SunLine Services Group Board of Directors Meeting January 25, 2023

A joint regular meeting of the SunLine Transit Agency and SunLine Services Group Board of Directors was held at 12:00 p.m. on Wednesday, January 25, 2023 via Zoom videoconference, pursuant to California Government Code section 54953(e).

1. CALL TO ORDER

The meeting was called to order at 12:00 p.m. by Chairperson Glenn Miller.

2. FLAG SALUTE

Board Member Peabody led the pledge of allegiance.

3. ROLL CALL

Members Present:

Glenn Miller, Chair, SunLine Agency Board Member, City of Indio
Lisa Middleton, Vice-Chair, SunLine Agency Board Member, City of Palm Springs
Denise Delgado, SunLine Agency Board Member, City of Coachella
Nancy Ross, SunLine Agency Board Member, City of Cathedral City
Russell Betts, SunLine Agency Board Member, City of Desert Hot Springs
Ty Peabody, SunLine Agency Board Member, City of Indian Wells
John Peña, SunLine Agency Board Member, City of La Quinta
Kathleen Kelly, SunLine Agency Board Member, City of Palm Desert*
Lynn Mallotto, SunLine Agency Board Member, City of Rancho Mirage
Supervisor V. Manuel Perez, SunLine Agency Board Member, County of
Riverside

*Joined the meeting after it was called to order.

4. PRESENTATIONS

None

5. FINALIZATION OF AGENDA

No changes to the agenda.

Board Chair Miller welcomed Board Member Peabody and Board Member Mallotto to the SunLine Transit Agency Board of Directors.

SUNLINE TRANSIT AGENCY/
SUNLINE SERVICES GROUP
BOARD OF DIRECTORS MEETING - MINUTES
JANUARY 25, 2023

6. APPROVAL OF MINUTES FOR THE JOINT STA/SSG DECEMBER 7, 2022 BOARD MEETING

Board Member Peña moved to approve the minutes of the December 7, 2022 Joint STA/SSG Board meeting. The motion was seconded by Board Member Peabody. The motion was approved by a unanimous vote of 6 yes; 0 no; 3 abstain

7. PUBLIC COMMENTS

One (1) public comment was made by:

Gina Lopez

8. BOARD MEMBER COMMENTS

Board Member Comments were made by:

- Board Member Betts, City of Desert Hot Springs
- Board Chair Miller, City of Indio
- Board Member Peña, City of La Quinta

9. CONSENT CALENDAR

Board Member Peña moved to approve the consent calendar. The motion was seconded by Board Member Betts. The motion was approved by a unanimous vote of 9 yes; 0 no; 0 abstain

10. RATIFICATION OF PROVISIONAL COMMITTEE APPOINTMENTS

Board Chair Glenn Miller gave an oral report on this item. SunLine Transit Agency Board Member Peabody moved to approve the Ratification of Provisional Committee Appointments. The motion was seconded by Board Vice-Chair Middleton. The motion was approved by a unanimous vote of 9 yes; 0 no; 0 abstain

11. DISCONTINUATION OF EMERGENCY DECLARATION AND RETURN TO LIVE IN-PERSON BOARD MEETINGS

Board Operations Committee Chair Betts reported that this item was brought to the committee and they unanimously approved the item. An oral report was provided by Eric Vail, General Counsel, on this action item. SunLine Transit Agency Board Member Betts moved to approve the Discontinuation of Emergency Declaration and Return to Live In-Person Board Meetings. The direction to staff was to return to in-person Board of Director and Committee meetings starting March 2023. The motion was approved by a unanimous vote of 9 yes; 0 no; 0 abstain

SUNLINE TRANSIT AGENCY/
SUNLINE SERVICES GROUP
BOARD OF DIRECTORS MEETING - MINUTES
JANUARY 25. 2023

12. FISCAL YEARS 2023-2025 TITLE VI TRIENNIAL PLAN UPDATE

Board Operations Committee Chair Betts reported that this item was brought to the committee and they unanimously approved the item. SunLine Transit Agency Board Member Betts moved to approve the Fiscal Years 2023-2025 Title VI Triennial Plan Update. The motion was approved by a unanimous vote of 9 yes; 0 no; 0 abstain

13. EQUAL EMPLOYMENT OPPORTUNITY & AFFIRMATIVE ACTION PROGRAM STATEMENT APPROVAL PURSUANT TO TITLE VII OF THE CIVIL RIGHTS ACT OF 1964; TITLE 49, CHAPTER 53, SECTION 5332 OF THE UNITED STATES CODE; AND THE FEDERAL TRANSIT ADMINISTRATION'S CIRCULAR 4704.1A

Board Operations Committee Chair Betts reported that this item was brought to the committee and they unanimously approved the item. SunLine Transit Agency Board Member Betts moved to approve the Equal Employment Opportunity & Affirmative Action Program Statement Approval Pursuant to Title VII of the Civil Rights Act of 1964; Title 49, Chapter 53, Section 5332 of the United States Code; and the Federal Transit Administration's Circular 4704.1A. The motion was approved by a unanimous vote of 9 yes; 0 no; 0 abstain

14. LIQUID HYDROGEN STATION CHANGE ORDER/CHANGE DIRECTIVE

Finance/Audit Committee Vice-Chair Ross reported that this item was brought to the committee and they unanimously approved the item. An oral report was provided by Lauren Skiver, CEO/General Manager, on this action item. SunLine Transit Agency Board Member Ross moved to approve the Liquid Hydrogen Station Change Order/Change Directive. The motion was approved by a unanimous vote of 9 yes; 0 no; 0 abstain

15. APPROVAL OF FUEL CELL EXTENDED WARRANTY AGREEMENT

Finance/Audit Committee Vice-Chair Ross reported that this item was brought to the committee and they unanimously approved the item. SunLine Board Member Ross moved to approve the Fuel Cell Extended Warranty Agreement. The motion was approved by a unanimous vote of 9 yes; 0 no; 0 abstain

16. PURCHASE OF TRANSIT ASSET MANAGEMENT SOFTWARE

Finance/Audit Committee Vice-Chair Ross reported that this item was brought to the committee and they unanimously approved the item. SunLine Transit Agency Board Member Ross moved to approve the Purchase of Transit Asset Management Software. The motion was approved by a unanimous vote of 9 yes; 0 no; 0 abstain

SUNLINE TRANSIT AGENCY/
SUNLINE SERVICES GROUP
BOARD OF DIRECTORS MEETING - MINUTES
JANUARY 25. 2023

17. LOCAL PREFERENCE PROGRAM

An oral report was provided by Walter Watcher, Procurement Officer, on this information item.

18. GENERAL COUNSEL'S REPORT

General Counsel, Eric Vail, provided a brief oral report.

19. CEO/GENERAL MANAGER'S REPORT

CEO/General Manager, Lauren Skiver, provided a brief oral report.

*Board Member Kelly joined the meeting at 12:40 pm.

20. CLOSED SESSION

a) <u>CONFERENCE WITH LEGAL COUNSEL – EXISTING LITIGATION</u>

Pursuant to Government Code section 54956.9(d)(1) One (1) matter:

Patricia Hildebrand v. SunLine Transit Agency Superior Court, County of Riverside Case No. CVPS2104962

a) General Counsel, Eric Vail reported that the Board received a briefing and direction on the case, other than that there was no reportable action taken.

b) PUBLIC EMPLOYEE PERFORMANCE EVALUATION

Pursuant to Government Code section 54957(b)
Positions: Chief Executive Officer/General Manager

b) General Counsel, Eric Vail reported that this item will continue at the February Joint STA/SSG Board meeting but the Board may also call a special meeting.

c) <u>CONFERENCE WITH LABOR NEGOTIATOR</u>

Pursuant to Government Code section 54957.6 Labor Negotiator: Board Chair Glenn Miller, General Counsel Eric Vail Employee Organizations:

- Unrepresented Employee Chief Executive Officer/General Manager
- c) General Counsel, Eric Vail reported that this item will continue at the February Joint STA/SSG Board meeting but the Board may also call a special meeting.

SUNLINE TRANSIT AGENCY/ SUNLINE SERVICES GROUP BOARD OF DIRECTORS MEETING - MINUTES JANUARY 25, 2023

21. NEXT MEETING DATE

February 22, 2023 at 12 p.m.

22. ADJOURN

The SunLine Services Group and SunLine Transit Agency meeting concurrently adjourned at 1:36 p.m.

Respectfully Submitted,

Edith Hernandez Clerk of the Board

A recording of the January 25, 2023 Board proceedings is available here.

SunLine Transit Agency

CONSENT CALENDAR

DATE: February 22, 2023 RECEIVE & FILE

TO: Finance/Audit Committee

Board of Directors

RE: Checks \$1,000 and Over Report for December 2022

Summary:

The Checks \$1,000 and Over Report lists all of the checks processed at the Agency with a value of over \$1,000 for a given month.

• The table below identifies the checks \$50,000 and over in the month of December which required signature from the Chair or Vice Chair.

| Vendor | Check # | Amount |
|--------------------------|---------|--------------------|
| Jessup Auto Plaza | 691329 | <i>\$84,595.37</i> |
| Tyler Technologies, Inc. | 691330 | \$60,613.69 |

Recommendation:

Receive and file.

| Vendor Filed As Name CALPERS | Description Group Health Premiums | Check # 691556 | Payment Date 12/29/2022 | Payment Amount 376,146.29 |
|--|---|-----------------------|----------------------------|----------------------------------|
| PERMA - INSURANCE | Dec General Liability/Workers Comp Premiums | 691589 | 12/29/2022 | 230,128.71 |
| PERMA - INSURANCE | Nov General Liability/Workers Comp Premiums | 691383 | 12/08/2022 | 229,173.33 |
| IMPERIAL IRRIGATION DIST | Utilities | 691578 | 12/29/2022 | 145,343.94 |
| U.S. BANK INSTITUTIONAL TRUST-WESTERN | Pension Deposit | 691603 | 12/29/2022 | 119,646.59 |
| U.S. BANK INSTITUTIONAL TRUST-WESTERN | Pension Deposit | 691491 | 12/15/2022 | 117,232.01 |
| ANEW RNG, LLC | Utilities | 691336 | 12/08/2022 | 114,857.01 |
| ANEW RNG, LLC | Utilities | 691554 | 12/29/2022 | 103,669.35 |
| JESSUP AUTO PLAZA | WIP-Purchase 3 of 5 Chevy Bolts Project Acct#2111-00 | 691329 | 12/07/2022 | 84,595.37 |
| SO CAL GAS CO. | Utilities | 691479 | 12/15/2022 | 60,668.07 |
| TYLER TECHNOLOGIES, INC. | Computer/Network Software Agreement | 691330 | 12/07/2022 | 60,613.69 |
| MUTUAL OF OMAHA INSURANCE COMPANY | Supplement Benefits LTD/STD/LIFE Ins Prem | 691584 | 12/29/2022 | 27,195.69 |
| MICHELIN NORTH AMERICA, INC. | Lease Tires Services | 691372 | 12/08/2022 | 26,276.36 |
| MICHELIN NORTH AMERICA, INC. | Lease Tires Services | 691582 | 12/29/2022 | 25,137.97 |
| HTEC HYDROGEN TECHNOLOGY & ENERGY | Consulting-General | 691575 | 12/29/2022 | 23,921.71 |
| TRAPEZE SOFTWARE GROUP INC. | WIP-Payroll Software Integration Service Project Acct#2213-00 | 691489 | 12/15/2022 | 22,022.00 |
| ROBERT HALF | Temporary Help | 691387 | 12/08/2022 | 22,000.00 |
| TYLER TECHNOLOGIES, INC. | Computer/Network Software Agreement | 691540 | 12/21/2022 | 18,762.34 |
| TRUGUARD SECURITY SERVICES, INC | Security Guard Services | 691490 | 12/15/2022 | 17,369.74 |
| GLORIA G. SALAZAR | Consulting | 691442 | 12/15/2022 | 16,848.19 |
| ATKINSON, ANDELSON, LOYA RUUD AND ROMO | Legal Service | 691338 | 12/08/2022 | 16,329.50 |
| IMPERIAL IRRIGATION DIST | Utilities | 691516 | 12/21/2022 | 16,149.49 |
| TEC EQUIPMENT, INC. | Inventory Repair Parts | 691483 | 12/15/2022 | 15,928.46 |
| WSP USA INC. | TDM & Vanpool Program | 691407 | 12/08/2022 | 15,616.10 |
| COACHELLA VALLEY TAXI | SunRide Ride Share Expenses | 691367 | 12/08/2022 | 14,482.62 |
| CART MART, INC | WIP- Club Car Utility Cart Project Acct#2207 | 691349 | 12/08/2022 | 13,260.91 |
| NFI PARTS | Inventory Repair Parts | 691497 | 12/21/2022 | 12,837.51 |
| VERIZON WIRELESS | Wireless Telephone Service | 691403 | 12/08/2022 | 11,487.46 |
| UNUM | Group Dental & Vision Premiums | 691535 | 12/21/2022 | 11,336.44 |
| MAGALDI & MAGALDI, INC. | Inventory Repair Parts | 691581 | 12/29/2022 | 10,650.56 |
| CIRQUE ANALYTICS | Legal Service | 691352 | 12/08/2022 | 10,291.00 |
| RECARO NORTH AMERICA, INC. | Inventory Repair Parts | 691386 | 12/08/2022 | 9,960.00 |
| DYNAMIC BUILDING MAINTENANCE INC | Janitorial Services | 691509 | 12/21/2022 | 9,240.00 |
| OLD GREEN HOUSE LLC | Projects Consultant | 691472 | 12/15/2022 | 9,048.00 |
| TOWNSEND PUBLIC AFFAIRS, INC | Consulting-General | 691399 | 12/08/2022 | 9,000.00 |
| TOWNSEND PUBLIC AFFAIRS, INC | Consulting-General | 691487 | 12/15/2022 | 9,000.00 |
| RUSH TRUCK CENTERS OF CALIFORNIA, INC. | Inventory Repair Parts | 691475 | 12/15/2022 | 8,875.85 |
| PALM SPRINGS MOTORS, INC. | Inventory Repair Parts | 691461 | 12/15/2022 | 7,658.08 |
| AMERICAN SEATING COMPANY | Repair Parts-Fixed Route | 691335 | 12/08/2022 | 7,616.66 |

| Vendor Filed As Name VERONICA MANZO STUMPF | Description WIP-Consultant TAM Software Project Acct #1512-01 | Check # 691494 | Payment Date 12/15/2022 | Payment Amount 7,036.06 |
|---|--|----------------|--------------------------------|----------------------------|
| COMPLETE COACH WORKS | Outside Repair-Fixed Route | 691423 | 12/15/2022 | 6,594.28 |
| NFI PARTS | Inventory Repair Parts | 691331 | 12/08/2022 | 6,072.96 |
| US BANK VOYAGER FLEET SYSTEMS | Unleaded/Diesel Fuel | 691401 | 12/08/2022 | 5,799.64 |
| AMALGAMATED TRANSIT UNION | Union Dues | 691552 | 12/29/2022 | 5,744.26 |
| CONTAINER ALLIANCE COMPANY | WIP-40 ft Cargo Container Project Acct#2316-02 | 691507 | 12/21/2022 | 5,728.37 |
| CONTAINER ALLIANCE COMPANY | WIP-40 ft Cargo Container Project Acct#2316-02 | 691425 | 12/15/2022 | 5,728.37 |
| AMERICAN SECURITY GROUP | Computer/Network Software Agreement | 691501 | 12/21/2022 | 5,697.96 |
| AMALGAMATED TRANSIT UNION | Union Dues | 691413 | 12/15/2022 | 5,648.50 |
| DESERT AIR CONDITIONING, INC. | WIP-Replace Div II IT Room Split System Project Acct#2008-00 | 691565 | 12/29/2022 | 5,594.00 |
| TRAKSTAR | Membership & Subscriptions | 691528 | 12/21/2022 | 5,455.00 |
| SOCALGAS | Utilities | 691395 | 12/08/2022 | 5,232.20 |
| RUSH TRUCK CENTERS OF CALIFORNIA, INC. | Inventory Repair Parts | 691593 | 12/29/2022 | 5,186.20 |
| ROBERT HALF | Temporary Help | 691471 | 12/15/2022 | 5,000.00 |
| YELLOW CAB OF THE DESERT | SunRide Ride Share Expenses | 691409 | 12/08/2022 | 4,944.87 |
| NFI PARTS | Inventory Repair Parts | 691547 | 12/29/2022 | 4,815.61 |
| ULINE, INC. | WIP-Fire Resistant Storage Cabinet Project Acct#2316-06 | 691492 | 12/15/2022 | 4,754.08 |
| BURKE, WILLIAMS & SORENSEN, LLP | Legal Service | 691419 | 12/15/2022 | 4,571.66 |
| TRANSIT RESOURCES, INC. | Inventory Repair Parts | 691602 | 12/29/2022 | 4,559.60 |
| ANDREA CARTER & ASSOCIATES | Marketing & Communication Services | 691416 | 12/15/2022 | 4,500.00 |
| NAPA AUTO PARTS | Inventory Repair Parts | 691454 | 12/15/2022 | 4,458.13 |
| DOCUSIGN, INC. | Computer/Network Software Agreement | 691357 | 12/08/2022 | 4,416.00 |
| GRAINGER | Inventory Repair Parts | 691573 | 12/29/2022 | 4,385.52 |
| RIDECO US INC | SunRide Ride Share Expenses | 691529 | 12/21/2022 | 4,376.74 |
| CALIFORNIA STATE UNIVERSITY, SAN | Annual California State University Park & Ride | 691558 | 12/29/2022 | 4,320.00 |
| IMPERIAL IRRIGATION DIST | Utilities | 691364 | 12/08/2022 | 4,156.75 |
| TPX COMMUNICATIONS | Communication Service | 691539 | 12/21/2022 | 4,109.71 |
| RUSH TRUCK CENTERS OF CALIFORNIA, INC. | Inventory Repair Parts | 691531 | 12/21/2022 | 4,084.34 |
| CLAIREMONT EQUIPMENT | Rental Equipment Expense | 691545 | 12/21/2022 | 3,930.30 |
| NFI PARTS | Inventory Repair Parts | 691412 | 12/15/2022 | 3,893.69 |
| QUICK FIX AUTO GLASS | Inventory Repair Parts | 691500 | 12/21/2022 | 3,810.00 |
| JESSE FRESCAS JR. | Consulting-General | 691448 | 12/15/2022 | 3,680.00 |
| TANKNOLOGY INC. | Contract Svc-Haz Waste Removal | 691536 | 12/21/2022 | 3,631.00 |
| PARKHOUSE TIRE, INC. | Repair Parts-Fixed Route | 691525 | 12/21/2022 | 3,609.63 |
| PALM SPRINGS MOTORS, INC. | Inventory Repair Parts | 691381 | 12/08/2022 | 3,530.25 |
| PALM SPRINGS MOTORS, INC. | Inventory Repair Parts | 691587 | 12/29/2022 | 3,511.53 |
| HYDROGEN FUEL CELL BUS COUNCIL | Membership & Subscriptions | 691363 | 12/08/2022 | 3,326.69 |
| CHARTER COMMUNICATIONS | Utilities | 691533 | 12/21/2022 | 3,262.72 |
| MOHAWK MFG & SUPPLY CO | Inventory Repair Parts | 691521 | 12/21/2022 | 3,217.24 |

| Vendor Filed As Name HD INDUSTRIES | Description Inventory Repair Parts | Check # 691443 | Payment Date 12/15/2022 | Payment Amount 3,074.69 |
|---|--|----------------|--------------------------------|----------------------------|
| GILLIG LLC | Inventory Repair Parts | 691440 | 12/15/2022 | 3,011.56 |
| СТЕ | Membership & Subscriptions | 691350 | 12/08/2022 | 3,000.00 |
| DESERT HOSE & SUPPLY CORP. | Inventory Repair Parts | 691429 | 12/15/2022 | 2,976.92 |
| ROBERT HALF | Temporary Help | 691530 | 12/21/2022 | 2,974.07 |
| SC FUELS | Lubricants- Oil | 691391 | 12/08/2022 | 2,909.26 |
| SAFEWAY SIGN COMPANY | SunRide Ride Share Expenses | 691595 | 12/29/2022 | 2,740.08 |
| THERMOGUARD | Repair Claims | 691488 | 12/15/2022 | 2,700.00 |
| NAPA AUTO PARTS | Inventory Repair Parts | 691375 | 12/08/2022 | 2,651.23 |
| SONSRAY FLEET SERVICES | Inventory Repair Parts | 691398 | 12/08/2022 | 2,639.92 |
| BURRTEC WASTE & RECYCLING SERVICES | Trash Service | 691341 | 12/08/2022 | 2,605.77 |
| CALIFORNIA STATE DISBURSEMENT UNIT | Garnishment | 691420 | 12/15/2022 | 2,580.68 |
| CALIFORNIA STATE DISBURSEMENT UNIT | Garnishment | 691557 | 12/29/2022 | 2,580.68 |
| PALM SPRINGS MOTORS, INC. | Inventory Repair Parts | 691524 | 12/21/2022 | 2,516.10 |
| JACKSON LEWIS P.C. | Insurance Loss | 691579 | 12/29/2022 | 2,502.50 |
| TULSA GAS TECHNOLOGIES, INC. | Inventory Repair Parts | 691400 | 12/08/2022 | 2,479.00 |
| ISABELLA A. AMADEO | Consulting-General | 691445 | 12/15/2022 | 2,447.50 |
| YELLOW CAB OF THE DESERT | Taxi Voucher Program | 691410 | 12/08/2022 | 2,420.93 |
| SC FUELS | Lubricants- Oil | 691532 | 12/21/2022 | 2,283.77 |
| AGILITY FUEL SOLUTIONS LLC, A SUBSIDIARY OF | Inventory Repair Parts | 691549 | 12/29/2022 | 2,246.13 |
| CITY CAB | Taxi Voucher Program | 691477 | 12/15/2022 | 2,243.19 |
| LUMINATOR TECHNOLOGY GROUP, LLC | WIP-Camera system equipment & install Project Acct#1710-00 | 691369 | 12/08/2022 | 2,200.00 |
| KELLY SPICERS STORES | Office Supplies General | 691518 | 12/21/2022 | 2,119.98 |
| SAFETY-KLEEN CORPORATION | Contract Svc-Haz Waste Removal | 691389 | 12/08/2022 | 2,119.27 |
| TOTAL CARE WORK INJURY CLINIC | Alcohol & Drug Testing | 691544 | 12/21/2022 | 2,040.00 |
| INLAND EMPIRE COLLISION | Repair Claims | 691397 | 12/08/2022 | 2,024.76 |
| ALPHA MEDIA LLC | Advertising | 691334 | 12/08/2022 | 2,000.00 |
| VALLEY OFFICE EQUIPMENT, INC. | Copier Service | 691542 | 12/21/2022 | 1,981.09 |
| GALLAGHER BENEFIT SERVICES, INC | Consulting-General | 691438 | 12/15/2022 | 1,968.75 |
| WILLIAM LOPER | Consulting-General | 691496 | 12/15/2022 | 1,925.00 |
| RUSH TRUCK CENTERS OF CALIFORNIA, INC. | Inventory Repair Parts | 691388 | 12/08/2022 | 1,799.07 |
| HOME DEPOT CREDIT SERVICES | Facility Maintenance | 691444 | 12/15/2022 | 1,757.11 |
| SWRCB ACCOUNTING OFFICE | Permits & Licenses | 691600 | 12/29/2022 | 1,738.00 |
| AMERICAN MOVING PARTS | Inventory Repair Parts | 691415 | 12/15/2022 | 1,682.65 |
| ROMAINE ELECTRIC CORP. | Inventory Repair Parts | 691473 | 12/15/2022 | 1,590.07 |
| FRONTIER COMMUNICATIONS | Utilities- OPS Bldg | 691511 | 12/21/2022 | 1,525.00 |
| MILE3 WEB DEVELOPMENT | Website Maintenance | 691452 | 12/15/2022 | 1,470.00 |
| POSITIVE PROMOTIONS, INC. | Sunline Event Expense | 691467 | 12/15/2022 | 1,464.21 |
| COMPRESSOR DESIGN AND SERVICES INC | Contract Services - General | 691424 | 12/15/2022 | 1,452.57 |

| Vendor Filed As Name | Description | Check # | Payment Date | Payment Amount |
|--|--|---------|--------------|----------------|
| ELDORADO NATIONAL (CALIFORNIA), INC. | Repair Parts-Fixed Route | 691358 | 12/08/2022 | 1,429.70 |
| SERVEXO | Security Services | 691393 | 12/08/2022 | 1,423.50 |
| BURRTEC WASTE & RECYCLING SERVICES | Trash Service | 691342 | 12/08/2022 | 1,417.25 |
| ANDREA CARTER & ASSOCIATES | Marketing Service Clean Cities Coalition | 691553 | 12/29/2022 | 1,410.00 |
| OMNITRACS, LLC | General Services | 691459 | 12/15/2022 | 1,380.00 |
| AMERICAN SEATING COMPANY | Repair Parts-Fixed Route | 691502 | 12/21/2022 | 1,369.54 |
| LA PRENSA HISPANA INC | Advertising | 691607 | 12/30/2022 | 1,260.00 |
| GILLIG LLC | Inventory Repair Parts | 691361 | 12/08/2022 | 1,256.47 |
| CALACT | Membership & Subscriptions | 691345 | 12/08/2022 | 1,220.00 |
| WESTGATE CENTER FOR LEADERSHIP | Travel Meetings/Seminars | 691495 | 12/15/2022 | 1,200.00 |
| CMD CORPORATION | Inventory Repair Parts | 691353 | 12/08/2022 | 1,192.96 |
| ODP BUSINESS SLOUTIONS LLC | Office Supplies | 691522 | 12/21/2022 | 1,119.40 |
| BRITTNEY B. SOWELL | Reimbursement Expense | 691505 | 12/21/2022 | 1,087.38 |
| QUADIENT FINANCE USA, INC. | Postage | 691468 | 12/15/2022 | 1,064.21 |
| LIFECOM, INC. | Contract Services - General | 691520 | 12/21/2022 | 1,050.00 |
| IDWHOLESALER | ID Badge Supplies | 691515 | 12/21/2022 | 1,038.70 |
| TEAMSTERS LOCAL 1932 | Union Dues | 691482 | 12/15/2022 | 1,032.20 |
| CITY CAB | Taxi Voucher Program | 691390 | 12/08/2022 | 1,026.60 |
| TEAMSTERS LOCAL 1932 | Union Dues | 691601 | 12/29/2022 | 1,014.28 |
| FLW, INC. | Inventory Repair Parts | 691433 | 12/15/2022 | 1,012.78 |
| CESAR ACEVEDO | Reimbursement Expense | 691351 | 12/08/2022 | 1,000.00 |
| PLAZA TOWING, INC. | Towing Service | 691466 | 12/15/2022 | 1,000.00 |
| Total Checks Over \$1,000 Total Checks Under \$1,000 | \$2,357,197.34 \$16,038.54 | | | |

\$2,373,235.88

Total Checks

SunLine Transit Agency

CONSENT CALENDAR

DATE: February 22, 2023 RECEIVE & FILE

TO: Finance/Audit Committee

Board of Directors

RE: Credit Card Statements for December 2022

Summary:

The attached report summarizes the Agency's credit card expenses for December 2022. Credit card transactions through the CEO/General Manager credit card align with the statement closing date of January 3, 2023. The report also summarizes transactions for the credit card utilized for Procurement which aligns with the statement closing date of December 31, 2022, for the reporting period.

Recommendation:

Receive and file.

SunLine Transit Agency Visa Credit Card Statement

Closing Date: 1/3/2023

Name on Card: Lauren Skiver

| | Trans. Date | Post Date | Reference | Detail - Description | Credits | Charges |
|---|-------------|-----------|-------------|---|---------|------------|
| 1 | 12/4/2022 | 12/6/2022 | Hampton Inn | Instructors Course for Transit Trainers in Santa Monica, CA - Lodging for 5 Nights; Gilbert Lopez, Safety Manager | | \$1,333.80 |
| _ | | | | Credits and Charges: | \$0.00 | \$1,333.80 |

WellsFargo12.22 Page 16 of 82



WELLS FARGO BUSINESS ELITE CARD

VISA

Page 1 of 2

SUB ACCOUNT MEMO STATEMENT

| LAURA SKIVER |
|--------------|
| |
| 01/03/23 |
| 02/03/23 |
| |

For Customer Service Call: 800-231-5511

Inquiries or Questions: Wells Fargo SBL PO Box 29482 Phoenix, AZ 85038-8650

Sub Account Summary

| Purchases and Other Charges | + | \$1,333.80 |
|-----------------------------|---|------------|
| Cash Advances | + | \$0.00 |
| Credits | - | \$0.00 |
| Statement Total | | \$1,333.80 |

The transactions detailed reflect activity on this card number only. The company control account has been billed for all transactions. Please refer payment inquiries to your company card administrator or owner.

Sub Account Transactions

Trans Post Reference Number Description Credits Charges 12/04 12/06 2405523P311GY8Y5T HAMPTON INN SANTA MONICA SANTA MONICA CA 1,333.80 TOTAL PURCHASES 000000000000COMPC 01/03 01/03 \$1,333,80 TOTAL \$1,333.80

All transactions detailed above have been billed to the company control account.

Wells Fargo News

Take advantage of the features that come with Online Banking:

Messages and alerts: Stay informed about your account with updates sent to your email or mobile phone.

Automatic Payments: Never miss a payment, avoid late charges, and protect your credit rating.

See reverse side for important information.

The transactions detailed on this statement are for informational use only.

Sub Account Number

No Payment is due on this Sub Account

իկիաիկակեսկակարկեսկունագահիա

ELITE CARD PAYMENT CENTER PO BOX 77066 MINNEAPOLIS MN 55480-7766

YTG 29 SUNLINE TRANSIT LAURA SKIVER 32505 HARRY OLIVER TRL THOUSAND PALMS CA 92276-3501

71845 S311

^{*}Available funds are subject to the monthly spending limit and the available credit on the control account.

SunLine Transit Agency Visa Credit Card Statement

Closing Date: 12/31/2022

Name on Card: Walter Watcher (Procurement Card)

| | Trans. Date | Post. Date | Name | Detail-Description | Credits | Charges |
|----|-------------|------------|---------------|---|-----------|----------------|
| 1 | 12/1/2022 | 12/2/2022 | Amazon | Replacement battery | | \$ 27.72 |
| 2 | 12/2/2022 | 12/5/2022 | Amazon | Alexa for Business subscription | | \$ 6.40 |
| 3 | 12/2/2022 | 12/5/2022 | Castañedas | Breakfast for employee holiday event | | \$ 2,339.68 |
| 4 | 12/3/2022 | 12/5/2022 | Amazon | Refund of returned sink handles purchased in November | \$ 10.92 | |
| 5 | 12/4/2022 | 12/5/2022 | Amazon | Logitech H390 wired headset | | \$ 192.63 |
| 6 | 12/4/2022 | 12/5/2022 | Amazon | Safety warning decals | | \$ 43.05 |
| 7 | 12/5/2022 | 12/6/2022 | Sam's Club | Small latex gloves (PPE supply) | | \$ 106.09 |
| 8 | 12/5/2022 | 12/7/2022 | Sam's Club | Folding tables for employee event | | \$ 355.45 |
| 9 | 12/5/2022 | 12/7/2022 | Sam's Club | Duplicate charge for PPE supplies | | \$ 106.09 |
| 10 | 12/5/2022 | 12/8/2022 | Sam's Club | Correction for duplicate charge | \$ 106.09 | |
| 11 | 12/6/2022 | 12/7/2022 | Amazon | Employee badge holders | | \$ 54.31 |
| 12 | 12/6/2022 | 12/7/2022 | Amazon | Face coverings | | \$ 426.64 |
| 13 | 12/6/2022 | 12/7/2022 | Costco | Heaters | | \$ 323.23 |
| 14 | 12/6/2022 | 12/7/2022 | Amazon | Sink handles | | \$ 10.93 |
| 15 | 12/8/2022 | 12/9/2022 | JME Ellsworth | Air filter regulator | | \$ 434.94 |
| 16 | 12/13/2022 | 12/14/2022 | Amazon | Logitech wireless keyboard & mouse | | \$ 58.72 |
| 17 | 12/16/2022 | 12/19/2022 | Amazon | Chainsaw oil cap | | \$ 20.48 |
| 18 | 12/18/2022 | 12/19/2022 | Amazon | 8 pistol nozzle (cleaning supply) | | \$ 231.62 |
| 19 | 12/19/2022 | 12/20/2022 | Amazon | Lamps for bollards | | \$ 168.12 |
| 20 | 12/19/2022 | 12/20/2022 | Amazon | Microfiber towels (cleaning supply) | | \$ 114.47 |
| 21 | 12/19/2022 | 12/20/2022 | Amazon | Credit for incorrect shipment of product - face coverings | \$ 64.64 | \$ - |
| 22 | 12/20/2022 | 12/21/2022 | Amazon | Microfiber towels (cleaning supply) | | \$ 33.92 |
| 23 | 12/20/2022 | 12/21/2022 | Amazon | Face coverings | | \$ 484.25 |
| 24 | 12/21/2022 | 12/22/2022 | Amazon | L.E.D. equipment bollard lamps | | \$ 136.85 |
| 25 | 12/21/2022 | 12/22/2022 | Priority Tire | Replacement tires for safety golf cart | | \$ 236.31 |
| 26 | 12/21/2022 | 12/22/2022 | Amazon | Rainbird EZ bleed solenoid | | \$ 131.40 |
| 27 | 12/23/2022 | 12/26/2022 | Amazon | Disposable coffee cups | | \$ 65.46 |
| 28 | 12/28/2022 | 12/29/2022 | Amazon | Graffiti remover (cleaning supply) | | \$ 198.00 |
| - | | | | | \$ 181.65 | \$ 6,306.76 |

WELLS FARGO

Reporting Period: 12/1/2022 - 12/30/2022

Statement Summary

Name Walter Watcher Company Sunline Transit Agency

Account # XXXX-XXXX-7572 Currency US Dollar

Reporting Period 12/1/2022 - 12/30/2022

| Trans Date Post Date Merchant Name | Charge Codes | Approved | Personal | Receipt | Amount |
|---|---|----------|----------|---------|----------|
| 1 12/1/2022 12/2/2022 Amzn Mktp Us | | | | | 27.72 |
| Purchase Amzn Mktp Us | General Ledger Code: 5099900002 Fund: 00 | | | | |
| Amazon - Exit Light batteries - Facilities | | | | | |
| 2 12/2/2022 12/5/2022 Amazon Web Services | | | | | 6.40 |
| Purchase Amazon Web Services | General Ledger Code: 5039903800 Fund: 00 | | | | |
| AWS - Alexa for Business - Executive | | | | | |
| 3 12/2/2022 12/5/2022 Castanedas Dinah Shore | | | | | 2,339.68 |
| Purchase Castanedas Dinah Shore | General Ledger Code: 5099900002 Fund: 00 | | | | |
| Castanedas Mexican Food - Employee / Holiday Breakfast | | | | | |
| 4 12/3/2022 12/5/2022 Amazon.Com | | | | | -10.92 |
| Credit Voucher Amazon.Com | General Ledger Code: 5099900002 Fund: 00 | | | | |
| Amazon - Return of faucet handle damaged - Facilities | | | | | |
| 5 12/4/2022 12/5/2022 Amzn Mktp Us | | | | | 192.63 |
| Purchase Amzn Mktp Us | General Ledger Code: 5099900002 Fund: 00 | | | | • |
| Amazon - Web camera (3) and Headset (3) - IT Department | | | | | |

| Trans Date Post Date Merchant Name | Charge Codes | Approved | Personal | Receipt | Amoun |
|---|---|----------|----------|---------|--------|
| 6 12/4/2022 12/5/2022 Amzn Mktp Us | | | | | 43.0 |
| Purchase Amzn Mktp Us | General Ledger Code: 5099900002 Fund: 00 | | | | |
| Amazon - Hazard Warning signs (5) - Facilities | | | | | |
| 7 12/5/2022 12/6/2022 Sams Club #6609 | | | | | 106.0 |
| Purchase Sams Club #6609 | General Ledger Code: 5099900002 Fund: 00 | | | | |
| Sam's Club - Sanitizing Wipes (9/312ct) - Safety Department | | | | | |
| 8 12/5/2022 12/7/2022 Samsclub #6609 | | | | | 355.4 |
| Purchase Samsclub #6609 | General Ledger Code: 5099900002 Fund: 00 | | | | |
| Sam's Club - Folding Table (6) - Facilities | | | | | |
| 9 12/5/2022 12/7/2022 Sams Club #6609 | | | | | 106.0 |
| Purchase Sams Club #6609 | General Ledger Code: 5099900002 Fund: 00 | | | | |
| Vendor Charged in Error | | | | | |
| 10 12/5/2022 12/8/2022 | | | | | -106.0 |
| Credit Adjustment Sams Club #6609 | Fund: 00 | | | | |
| Correction for Charge in Error | | | | | |
| 11 12/6/2022 12/7/2022 Amzn Mktp Us | | | | | 54.3 |
| Purchase Amzn Mktp Us | General Ledger Code: 5099900002 Fund: 00 | | | | |
| Amazon - Vinyl Badge Holder (100) - Safety Department | | | | | |
| 12 12/6/2022 12/7/2022 Amzn Mktp Us | | | | | 426.6 |
| Purchase Amzn Mktp Us | General Ledger Code: 5099900002 Fund: 00 | | | | |
| Amazon - Face Coverings (8000) - Safety Department | | | | | |

| Trans Date Post Date Merchant Name | Charge Codes | Approved | Personal | Receipt | Amoun |
|---|---|----------|----------|---------|--------|
| 13 12/6/2022 12/7/2022 Costco Whse #0441 | | | | | 323.2 |
| Purchase Costco Whse #0441 | General Ledger Code: 5099900002 Fund: 00 | | | | • |
| Costco - Portable Heaters (2) - Facilities | | | | | |
| 14 12/6/2022 12/7/2022 Amazon.Com*x84ah2k33 Amzn | | | | | 10.9 |
| Purchase Amazon.Com*x84ah2k33 Amzn | General Ledger Code: 5099900002 Fund: 00 | | | | ' |
| Amazon - Faucet handles - Facilities | _ | | | | |
| 15 12/8/2022 12/9/2022 John M Ellsworth Co Inc | | | | | 434.9 |
| Purchase John M Ellsworth Co Inc | General Ledger Code: 5049900010 Fund: 00 | | | | • |
| JME - Shop Air Pressure Regulator - Facilities | | | | | |
| 16 12/13/2022 12/14/2022 Amzn Mktp Us | | | | | 58.7 |
| Purchase Amzn Mktp Us | General Ledger Code: 5099900002 Fund: 00 | | | | • |
| Amazon - Wireless Keyboard & Mouse Combo - IT Dept | | | | | |
| 17 12/16/2022 12/19/2022 Amzn Mktp Us | | | | | 20.48 |
| Purchase Amzn Mktp Us | General Ledger Code: 5099900002 Fund: 00 | | | | • |
| Amazon - Chainsaw Repair Parts - Facilities | _ | | | | |
| 18 12/18/2022 12/19/2022 Amzn Mktp Us | | | | | 231.62 |
| Purchase Amzn Mktp Us | General Ledger Code: 5099900002 Fund: 00 | | | | • |
| Amazon - Rubber Garden Hose HD (4) & Hose Nozzle (8) - Maintenand | e | | | | |

| Trans Date Post Date Merchant Name | Charge Codes | Approved | Personal | Receipt | Amoun |
|---|---|----------|----------|---------|--------|
| 19 12/19/2022 12/20/2022 Amzn Mktp Us | | | | | 168.12 |
| Purchase Amzn Mktp Us | General Ledger Code: 5099900002 Fund: 00 | | | | • |
| Amazon - HID Bulbs (6) - Facilities | | | | | |
| 20 12/19/2022 12/20/2022 Amzn Mktp Us | | | | | 114.47 |
| Purchase Amzn Mktp Us | General Ledger Code: 5099900002 Fund: 00 | | | | ' |
| Amazon - Bus Cleaning Towels (50) & Squeegee (5) - Maintenance | | | | | |
| 21 12/19/2022 12/20/2022 Amzn Mktp Us | | | | | -64.64 |
| Credit Voucher Amzn Mktp Us | General Ledger Code: 5099900002 Fund: 00 | | | | • |
| Amazon - Satisfaction Credit - Face Covering Unit Pack - Safety | | | | | |
| 22 12/20/2022 12/21/2022 Amzn Mktp Us | | | | | 33.92 |
| Purchase Amzn Mktp Us | General Ledger Code: 5099900002 Fund: 00 | | | | • |
| Amazon - Bus Cleaning Towels (50) - Maintenance | | | | | |
| 23 12/20/2022 12/21/2022 Amzn Mktp Us | | | | | 484.25 |
| Purchase Amzn Mktp Us | General Ledger Code: 5099900002 Fund: 00 | | | | • |
| Amazon - Face Coverings (10,000) - Safety Dept | | | | | |
| 24 12/21/2022 12/22/2022 Amzn Mktp Us | | | | | 136.85 |
| Purchase Amzn Mktp Us | General Ledger Code: 5099900002 Fund: 00 | | | | • |
| Amazon - LED Light Fixture Driver (5) - Facilities | | | | | |

| Trans Date Post Date Merchant Name | Charge Codes | Approved | Personal | Receipt | Amou |
|---|---|----------|----------|------------|--------------|
| 25 12/21/2022 12/22/2022 Priority Tire Llc | | | | | 236.3 |
| Purchase Priority Tire Llc | General Ledger Code: 5039903800 Fund: 00 | | | | • |
| Priority Tire - Tires (3) for Safety Cart - Maintenance | | | | | |
| 26 12/21/2022 12/22/2022 Amzn Mktp Us | | | | | 131.4 |
| Purchase Amzn Mktp Us | General Ledger Code: 5099900002 Fund: 00 | | | | • |
| Amazon - Irrigation Solenoids (3) - Facilities | | | | | |
| 27 12/23/2022 12/26/2022 Amzn Mktp Us | | | | | 65.4 |
| Purchase Amzn Mktp Us | General Ledger Code: 5099900002 Fund: 00 | | | | • |
| Amazon - Paper Cups, Sleeves & Lids (100) - Facilities | | | | | |
| 28 12/28/2022 12/29/2022 Amazon.Com*5m0uw1sg3 | | | | | 198.0 |
| Purchase Amazon.Com*5m0uw1sg3 | General Ledger Code: 5099900002 Fund: 00 | | | | • |
| Amazon - Scrapers (8) & Graffiti Remover (12) - Maintenance | | | | | |
| | | | | Transactio | on Count: 28 |
| | | | | Tota | l: 6,125.1 |

Date

Authorized Approver Signature

Date

Employee Signature

SunLine Transit Agency

CONSENT CALENDAR

DATE: February 22, 2023 RECEIVE & FILE

TO: Finance/Audit Committee

Board of Directors

RE: Monthly Budget Variance Report for December 2022

Summary:

The budget variance report compares revenues and expenses to the respective line item budgets. The report identifies current monthly revenues and expenses as well as fiscal year to date (FYTD) values. The budgetary figures are represented as a straight line budget. Accordingly, the current monthly budget values are calculated by taking 1/12th of the annual budget. The FYTD budget values for the month of December 2022 are equal to 6/12^{ths} of the yearly budget.

Year to Date Summary

- As of December 31, 2022, the Agency's FYTD revenues are \$76,664 or 9.8% above the FYTD budget due to an increase in ridership over FY22.
- As of December 31, 2022, the Agency's FYTD expenditures are \$2,275,643 or 9.9% below the FYTD budget.

Monthly Spotlight:

 The negative variance in Natural Gas CNG is primarily attributed to increased usage of CNG fixed route vehicles over budgeted estimates and an increase in the cost of natural gas.

Recommendation:

Receive and file.

SunLine Transit Agency Budget Variance Report December 2022

| | | | Current Mo | ntn | | Fiscal Year to Date | | |
|--|----------------------|----------------|------------|---|-----------------|---------------------|------------------------|-------------------------|
| Description | FY23 Total Budget | Actual | Budget | Positive (Negative) | FYTD Actual | FY23 FYTD Budget | Positive (Negative) | Percentage Remaining |
| Operating Revenues: | | | | <u> </u> | | | , | |
| Passenger Revenue | 1,529,001 | 139,015 | 127,417 | 11,598 | 840,062 | 764,501 | 75,561 | 45.1% |
| Other Revenue | 37,500 | 2,766 | 3,125 | | 19,853 | 18,750 | 1,103 | 47.1% |
| Total Operating Revenue | 1,566,501 | 141,781 | 130,542 | • | 859,914 | 783,251 | 76,664 | 45.1% |
| Operating Expenses: | | | | | | | | |
| Operator & Mechanic Salaries & Wages | 10,601,638 | 702,356 | 883,470 | 181,114 | 4,212,140 | 5,300,819 | 1,088,679 | 60.3% |
| Operator & Mechanic Overtime | 1,067,000 | 107,382 | 88,917 | (18,465) | 748,886 | 533,500 | (215,386) | 29.8% |
| Administration Salaries & Wages | 6,986,398 | 508,060 | 582,200 | 74,139 | 3,057,018 | 3,493,199 | 436,181 | 56.2% |
| Administration Overtime | 105,449 | 7,195 | 8,787 | 1,593 | 48,008 | 52,725 | 4,717 | 54.5% |
| Fringe Benefits | 11,124,750 | 1,011,619 | 927,063 | (84,556) | 4,790,315 | 5,562,375 | 772,060 | 56.9% |
| Communications | 277,879 | 19,760 | 23,157 | 3,396 | 122,154 | 138,940 | 16,785 | 56.0% |
| Legal Services | 398,485 | (6,189) | 33,207 | • | 231,569 | 199,243 | (32,326) | 41.9% |
| Computer/Network Software Agreement | 750,000 | 110,080 | 62,500 | | 365,047 | 375,000 | 9,953 | 51.3% |
| Uniforms | 132,610 | 1,608 | 11,051 | 9,443 | 18,297 | 66,305 | 48,008 | 86.2% |
| Contracted Services | 704,809 | 36,417 | 58,734 | • | 290,308 | 352,405 | 62,096 | 58.8% |
| Equipment Repairs | 34,000 | 0 | 2,833 | | 1,712 | 17,000 | 15,288 | 95.0% |
| Security Services | 200,000 | 20,647 | 16,667 | (3,980) | 114,933 | 100,000 | (14,933) | 42.5% |
| Fuel - CNG | 1,599,327 | 225,392 | 133,277 | (92,114) | 1,207,943 | 799,664 | (408,280) | 24.5% |
| Fuel - Hydrogen | 1,250,000 | 129,546 | 104,167 | (25,380) | 717,464 | 625,000 | (92,464) | 42.6% |
| Tires | | 308 | 19,764 | | • | 118,583 | 31,090 | 63.1% |
| | 237,165 | | | | 87,492 | | | |
| Office Supplies | 71,085 | 7,180 | 5,924 | , , | 31,217 | 35,543 | 4,325 | 56.1% |
| Travel/Training | 136,980 | 7,429 | 11,415 | | 43,242 | 68,490 | 25,248 | 68.4% |
| Repair Parts | 1,627,700 | 93,576 | 135,642 | | 825,922 | 813,850 | (12,072) | 49.3% |
| Facility Maintenance | 49,300 | 6,054 | 4,108 | , , | 28,701 | 24,650 | (4,051) | 41.8% |
| Electricity - CNG & Hydrogen | 1,345,000 | 141,983 | 112,083 | , , | 779,675 | 672,500 | (107,175) | 42.0% |
| Natural Gas | 1,325,000 | 257,383 | 110,417 | (146,966) | 1,279,571 | 662,500 | (617,071) | 3.4% |
| Water and Gas | 13,500 | 957 | 1,125 | | 5,654 | 6,750 | 1,096 | 58.1% |
| Insurance Losses | 1,650,000 | 26,925 | 137,500 | | 464,990 | 825,000 | 360,010 | 71.8% |
| Insurance Premium - Property | 79,394 | 11,113 | 6,616 | , , | 66,676 | 39,697 | (26,979) | 16.0% |
| Repair Claims | 200,000 | 6,614 | 16,667 | 10,052 | 106,815 | 100,000 | (6,815) | 46.6% |
| Fuel Taxes | 70,998 | 10,952 | 5,916 | (5,035) | 64,387 | 35,499 | (28,888) | 9.3% |
| Other Expenses | 7,014,340 | 424,310 | 584,528 | 160,219 | 2,991,065 | 3,507,170 | 516,105 | 57.4% |
| Self Consumed Fuel | (2,967,162) | (356,325) | (247,264) | 109,061 | (1,934,021) | (1,483,581) | 450,440 | 34.8% |
| Total Operating Expenses (Before Depreciation) | 46,085,646 | 3,512,331 | 3,840,471 | 328,140 | 20,767,180 | 23,042,823 | 2,275,643 | 54.9% |
| Operating Expenses in Excess of Operating Reve | nue | \$ (3,370,550) | | | \$ (19,907,265) | | | |
| Subsidies: | | | | | | | | |
| Local - Measure A, Commuter 10, Haul Pass | 11,231,000 | 850,300 | 935,917 | 85,616 | 5,022,075 | 5,615,500 | 593,425 | 55.3% |
| State - LTF, LCTOP | 24,349,683 | 1,843,518 | 2,029,140 | 185,623 | 10,888,250 | 12,174,842 | 1,286,591 | 55.3% |
| Federal | 8,938,462 | 676,732 | 744,872 | 68,140 | 3,996,940 | 4,469,231 | 472,291 | 55.3% |
| Total Subsidies | 44,519,145 | 3,370,550 | 3,709,929 | 339,379 | 19,907,265 | 22,259,573 | 2,352,307 | 55.3% |
| Net Operating Gain (Loss) After Subsidies | \$ - | \$ - | | | \$ - | | | |

SunLine Transit Agency Budget Variance Report

December 2022

| | | C | Surrent Month | | I | Fiscal Year to Date | | |
|---|----------------------|----------------|---------------|------------------------|-----------------|---------------------|---------------------|-------------------------|
| Description | FY22 Total Budget | Actual | Budget | Positive (Negative) | FYTD Actual | FY22 FYTD Budget | Positive (Negative) | Percentage Remaining |
| Operating Expenses: | _ | | | | | | | |
| Wages & Benefits | 29,885,236 | 2,336,611 | 2,490,436 | 153,825 | 12,856,367 | 14,942,618 | 2,086,251 | 57.0% |
| Services | 5,284,960 | 289,052 | 440,413 | 151,361 | 2,318,972 | 2,642,480 | 323,508 | 56.1% |
| Fuels & Lubricants | 3,064,617 | 359,019 | 255,385 | (103,634) | 2,015,141 | 1,532,309 | • | 34.2% |
| Tires | 237,165 | 308 | 19,764 | 19,455 [°] | 87,492 | 118,583 | , , | 63.1% |
| Materials and Supplies | 2,265,936 | 136,753 | 188,828 | 52,075 | 1,037,578 | 1,132,968 | • | 54.2% |
| Utilities | 3,029,280 | 431,817 | 252,440 | (179,377) | 2,234,964 | 1,514,640 | · · | 26.2% |
| Casualty & Liability | 3,561,934 | 181,854 | 296,828 | 114,974 | 1,517,196 | 1,780,967 | 263,771 | 57.4% |
| Taxes and Fees | 70,998 | 10,952 | 5,916 | (5,035) | 64,387 | 35,499 | (28,888) | 9.3% |
| Miscellaneous Expenses | 1,652,682 | 122,289 | 137,724 | 15,435 | 569,105 | 826,341 | 257,236 | 65.6% |
| Self Consumed Fuel | (2,967,162) | (356,325) | (247,264) | 109,061 | (1,934,021) | (1,483,581) | | 34.8% |
| Total Operating Expenses (Before Depreciation) | 46,085,646 | 3,512,331 | 3,840,471 | 328,140 | 20,767,180 | 23,042,823 | 2,275,643 | 54.9% |
| Revenues: | | | | | | | | |
| Passenger Revenue | 1,529,001 | 139,015 | 127,417 | 11,598 | 840,062 | 764,501 | 75,561 | 45.1% |
| Other Revenue | 37,500 | 2,766 | 3,125 | (359) | 19,853 | 18,750 | | 47.1% |
| Total Operating Revenue | 1,566,501 | 141,781 | 130,542 | 11,239 | 859,914 | 783,251 | • | 45.1% |
| Net Operating Gain (Loss) | | \$ (3,370,550) | | | \$ (19,907,265) | | | |
| Subsidies: | | | | | | | | |
| Local - Measure A, Commuter 10, Haul Pass | 11,231,000 | 850,300 | 935,917 | 85,616 | 5,022,075 | 5,615,500 | 593,425 | 55.3% |
| State - LTF, LCTOP | 24,349,683 | 1,843,518 | 2,029,140 | 185,623 | 10,888,250 | 12,174,842 | | 55.3% |
| Federal - CMAQ,5307,5309,5310,5311,5311(f),5312 | 8,938,462 | 676,732 | 744,872 | 68,140 | 3,996,940 | 4,469,23 | · | 55.3% |
| Total Subsidies | 44,519,145 | 3,370,550 | 3,709,929 | 339,379 | 19,907,265 | 22,259,573 | • | 55.3% |
| Net Operating Gain (Loss) After Subsidies | \$ - | <u> </u> | | - | \$ - | | | |

Passenger Revenue

- The positive variance in passenger revenue is due to an 19.7% increase in ridership over FY22.
- As of December, ridership was at 19.7% above FY22 FYTD totals.
- Total system ridership was 214,067 trips above FY22 FYTD amounts.

| - | | | |
|-------------------------------|--------------|------------|---|
| $\mathbf{D} \cdot \mathbf{A}$ | ers | ^ • | • |
| RILI | | | |
| ING | C 1 3 | | _ |
| | | | |

| | FY22-December | FY23-December | Variance | %∆ |
|--------------|---------------|---------------|----------|-------|
| Fixed Route | 173,621 | 202,560 | 28,939 | 16.7% |
| Paratransit | 8,659 | 8,529 | (130) | -1.5% |
| SolVan | 1,336 | 1,525 | 189 | 14.1% |
| SunRide | 514 | 586 | 72 | 14.0% |
| System Total | 184,130 | 213,200 | 29,070 | 15.8% |

Other Revenue

• Other revenue is within an accepted range of the budget amount.

Operator & Mechanic Salaries & Wages

• The positive variance in operator and mechanic wage expenditures is attributed to absences and vacant positions.

Operator & Mechanic Overtime

• The negative variance is primarily attributed to required overtime for operators and mechanics to cover absences.

Administration Salaries & Wages

• The positive variance in administrative salaries and wages is attributed to vacant positions across the Agency.

Administration Overtime

• Administrative overtime expenses are within an accepted range of the budget amount.

Fringe Benefits

• Savings in fringe benefit expenditures are associated with vacancies across the Agency.

Communications

• Savings in communications are primarily attributed to fewer YTD cellular expenditures.

Legal Services

- Legal service fees are a variable cost that change depending on usage; expenditures vary from month-to-month.
- Legal services have had higher expenses due to negotiations and labor legal counsel.

Computer/Network Software Agreement

• Software agreement expenditures are dependent on annual renewals of software agreements.

• Savings in uniform expenditures are related to fewer employees utilizing the entire uniform allowance.

Contracted Services

• The positive variance in contracted services is attributed to multiple expense line items which have not yet been incurred.

Equipment Repairs

• The positive variance in equipment repair is attributed to fewer YTD repairs than budgeted.

Security Services

• Security service costs have increased due to in increase in scope and services of the security guards.

Fuel - CNG

- The negative variance is primarily attributed to increased usage of CNG fixed route vehicles over budgeted estimates for FY23.
- The negative variance is also attributed to an increase in the cost of natural gas.

Fuel - Hydrogen

• Fuel - Hydrogen expenditures are within an acceptable range of the budgeted amount.

Tires

• The lower tire expenditures are attributed to fewer miles than budgeted for.

Office Supplies

• Office Supplies expenditures are within an acceptable range of the budgeted amount.

Travel/Training

• The favorable variance for travel & training savings can be attributed to different times at which training sessions are attended.

Ridership

| | FYTD-FY22 | FYTD-FY23 | Variance | %∆ |
|--------------|-----------|-----------|----------|-------|
| Fixed Route | 1,024,046 | 1,233,886 | 209,840 | 20.5% |
| Paratransit | 50,046 | 52,363 | 2,317 | 4.6% |
| SolVan | 8,229 | 9,596 | 1,367 | 16.6% |
| SunRide | 2,693 | 3,236 | 543 | 20.2% |
| System Total | 1,085,014 | 1,299,081 | 214,067 | 19.7% |

Repair Parts

• The negative variance is primarily attributed to higher FYTD expenses for fixed route vehicles in the months of September through November.

Facility Maintenance

• The negative variance primarily due to timing of an annual expense.

Electricity - CNG & Hydrogen

• The unfavorable variance is due to the increased kilowatt usage in production of hydrogen.

Natural Gas

• The negative variance is attributed to increased natural gas usage due to an increase in outside fuel sales and cost of natural gas used to produce CNG.

Water and Gas

• Water and gas expenses are within an acceptable range of the budget.

Insurance Losses

• Insurance loss experience has not exceeded budgeted expectations as of September.

Insurance Premium - Property

• Insurance premiums for property increased exceeding budgeted amount.

Repair Claims

• Repair claim expenses are unfavorable due to the completion of large repairs in October.

Fuel Taxes

• The negative variance in fuel taxes is due to larger fleet fuel sales.

Other Expenses

• Costs vary from month to month depending on the needs of the Agency or when programs are active.

Self-Consumed Fuel

• The positive variance in self-consumed fuel is due to higher fuel cost.

SunLine Transit Agency

CONSENT CALENDAR

DATE: February 22, 2023 RECEIVE & FILE

TO: Finance/Audit Committee

Board of Directors

RE: Contracts Signed between \$25,000 and \$250,000 January 2023

Summary:

In accordance with Chapter 2, Section 1.2 of the Procurement Policy, the attached report summarizes SunLine's contract, purchase orders and amendments signed in excess of \$25,000 and less than \$250,000. This ensures the Board is aware of the obligations entered into under the CEO/General Manager's authority.

There was one (1) agreement and one (1) amendment executed between \$25,000 and \$250,000:

| Vendor | Purpose | Amount |
|------------------|--------------------------------|-------------|
| Bach Consulting | Maintenance Consulting Support | \$72,000.00 |
| Sectran Security | Armored Truck Services | \$32,832.00 |

Recommendation:

Receive and file.

Contracts Signed Between \$25,000 and \$250,000

January 2023

| Vendor | Product/Service | Need | Budgeted | Budgeted Amount | Cost | Туре |
|------------------|------------------------|-----------------------------------|----------------------|--------------------|-------------|-----------|
| Bach Consulting | Consulting | Maintenance Support | FY23 | \$72,000.00 | \$72,000.00 | Agreement |
| Sectran Security | Armored Truck Services | Added Coin/Currency Processing | FY23 FY24 FY25 | \$32,832.00 | \$32,832.00 | Amendment |

SunLine Transit Agency

CONSENT CALENDAR

DATE: February 22, 2023 RECEIVE & FILE

TO: Finance/Audit Committee

Board of Directors

RE: Union & Non-Union Pension Investment Asset Summary for December

2022

Summary:

The pension asset summary demonstrates the market value of all assets as well as the total asset allocation for SunLine's union and non-union retirement plans. The following table states the target and range values for asset allocations based on the current investment policy:

| Ass | Asset Class | | Range |
|----------------------|----------------------|-------|-----------|
| Growth Assets | | | |
| | Domestic Equity | 36.0% | 16% – 56% |
| | International Equity | 19.0% | 0% - 39% |
| | Other | | 0% – 20% |
| Income Assets | | | |
| | Fixed Income | 45.0% | 25% - 65% |
| | Other | 0.0% | 0% – 20% |
| Real Return Assets | | 0.0% | 0% – 20% |
| Cash Equivalent | ts | 0.0% | 0% – 20% |

For the month of December, SunLine's investments fell within the approved range of investment type for the union and non-union assets.

Union

| Asset Class | | Actual | Range |
|----------------------|----------------------|--------|-----------|
| Growth Assets | | | |
| | Domestic Equity | 34.7% | 16% – 56% |
| | International Equity | 18.7% | 0% - 39% |
| | Other | 1.5% | 0% – 20% |
| Income Assets | | | |
| | Fixed Income | 38.8% | 25% - 65% |
| | Other | 1.0% | 0% – 20% |
| Real Return Ass | ets | 0.0% | 0% – 20% |

Non-Union

| Ass | et Class | Actual | Range | | |
|----------------------|----------------------|--------|-----------|--|--|
| Growth Assets | | | | | |
| | Domestic Equity | 34.7% | 16% – 56% | | |
| | International Equity | 18.7% | 0% - 39% | | |
| | Other | 1.5% | 0% – 20% | | |
| Income Assets | | | | | |
| | Fixed Income | 38.8% | 25% - 65% | | |
| | Other | | 0% – 20% | | |
| Real Return Assets | | 0.0% | 0% – 20% | | |
| Cash Equivalent | ts | 5.4% | 0% – 20% | | |

Components may not sum to 100.0% due to rounding.

For the month of December, the market value of assets decreased by \$862,249 and \$912,212 for the union and non-union plans, respectively. The negative returns mirrored the overall market loss due to uncertain market conditions. Short-term losses are expected over the long-term investment strategy for the Agency's pension plans

Month to Month Asset Comparison

| Month | Market Value - Union | Market Value - Non-Union |
|---------------------|----------------------|--------------------------|
| November 2022 | \$35,645,344 | \$35,801,783 |
| December 2022 | \$34,783,095 | \$34,889,571 |
| Increase (Decrease) | (\$862,249) | (\$912,212) |

Recommendation:

Receive and file.

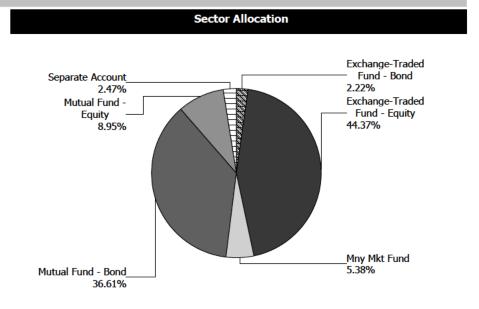


Portfolio Summary and Statistics

For the Month Ending December 31, 2022

SUNLINE EMPLOYEES RETIREMENT BARGAINING -

| Account Summary | | | | | | | |
|-------------------------------|--------------|---------------|---------|--|--|--|--|
| Description | Par Value | Market Value | Percent | | | | |
| Separate Account | 729,194.37 | 858,407.71 | 2.47 | | | | |
| Mutual Fund - Equity | 98,354.73 | 3,112,067.93 | 8.95 | | | | |
| Mutual Fund - Bond | 1,323,311.47 | 12,732,659.97 | 36.61 | | | | |
| Money Market Mutual Fund | 1,870,579.94 | 1,870,579.94 | 5.38 | | | | |
| Exchange-Traded Fund - Equity | 170,752.00 | 15,437,964.37 | 44.37 | | | | |
| Exchange-Traded Fund - Bond | 15,581.00 | 771,415.31 | 2.22 | | | | |
| Managed Account Sub-Total | 4,207,773.51 | 34,783,095.23 | 100.00% | | | | |
| Accrued Interest | | 0.00 | | | | | |
| Total Portfolio | 4,207,773.51 | 34,783,095.23 | | | | | |
| Unsettled Trades | 0.00 | 0.00 | | | | | |





Detail of Securities Held & Market Analytics

For the Month Ending December 31, 2022

| SUNLINE EMPLOYEES RETIREM | ENT BARGA | INING - | | | | | | | |
|--|-----------|---------|-----------|-----------------------|------------------|-----------------|-----------------|-----------------------|------------|
| Security Type/Description Dated Date/Coupon/Maturity | CUSIP | Ticker | Shares | Average Cost/Share | Original Cost | Market Price | Market Value | Unreal G/L on Cost | Percentage |
| Exchange-Traded Fund - Bond | | | | | | | | | |
| ISHARES INTERMEDIATE-TERM CO | 464288638 | IGIB | 2,720.00 | 57.68 | 156,892.32 | 49.51 | 134,667.20 | (22,225.12 |) 0.39 |
| ISHARES INTERMEDIATE-TERM CO | 464288638 | IGIB | 2,389.00 | 60.31 | 144,080.59 | 49.51 | 118,279.39 | (25,801.20 |) 0.34 |
| ISHARES INTERMEDIATE-TERM CO | 464288638 | IGIB | 7,097.00 | 50.33 | 357,192.01 | 49.51 | 351,372.47 | (5,819.54 |) 1.01 |
| ISHARES INTERMEDIATE-TERM CO | 464288638 | IGIB | 965.00 | 61.01 | 58,874.65 | 49.51 | 47,777.15 | (11,097.50 | 0.14 |
| ISHARES INTERMEDIATE-TERM CO | 464288638 | IGIB | 631.00 | 56.69 | 35,771.39 | 49.51 | 31,240.81 | (4,530.58 | 0.09 |
| ISHARES INTERMEDIATE-TERM CO | 464288638 | IGIB | 633.00 | 56.99 | 36,074.67 | 49.51 | 31,339.83 | (4,734.84 | 0.09 |
| ISHARES INTERMEDIATE-TERM CO | 464288638 | IGIB | 1,146.00 | 61.13 | 70,054.98 | 49.51 | 56,738.46 | (13,316.52 |) 0.16 |
| Security Type Sub-Total | | | 15,581.00 | | 858,940.61 | 346.57 | 771,415.31 | (87,525.30) | 2.22 |
| Exchange-Traded Fund - Equity | | | | | | | | | |
| INVESCO S&P 500 EQUAL WEIGHT ETF | 46137V357 | RSP | 2,500.00 | 138.29 | 345,724.75 | 141.25 | 353,125.00 | 7,400.25 | 1.02 |
| INVESCO S&P 500 EQUAL WEIGHT ETF | 46137V357 | RSP | 3,263.00 | 156.88 | 511,899.11 | 141.25 | 460,898.75 | (51,000.36 |) 1.33 |
| INVESCO S&P 500 EQUAL WEIGHT ETF | 46137V357 | RSP | 4,594.00 | 140.55 | 645,686.70 | 141.25 | 648,902.50 | 3,215.80 | 1.87 |
| INVESCO S&P 500 EQUAL WEIGHT ETF | 46137V357 | RSP | 2,440.00 | 155.89 | 380,371.12 | 141.25 | 344,650.00 | (35,721.12 |) 0.99 |
| ISHARES CORE S&P MIDCAP ETF | 464287507 | DH | 610.00 | 239.53 | 146,112.45 | 241.89 | 147,552.90 | 1,440.45 | 0.42 |
| ISHARES CORE S&P MIDCAP ETF | 464287507 | DH | 2,656.00 | 276.40 | 734,118.40 | 241.89 | 642,459.84 | (91,658.56 |) 1.85 |
| ISHARES CORE S&P MIDCAP ETF | 464287507 | DH | 751.00 | 234.30 | 175,958.55 | 241.89 | 181,659.39 | 5,700.84 | 0.52 |
| ISHARES CORE S&P SMALL-CAP E | 464287804 | IJR | 884.00 | 106.82 | 94,428.35 | 94.64 | 83,661.76 | (10,766.59 |) 0.24 |
| ISHARES CORE S&P SMALL-CAP E | 464287804 | IJR | 1,257.00 | 107.25 | 134,813.12 | 94.64 | 118,962.48 | (15,850.64 |) 0.34 |
| ISHARES CORE S&P SMALL-CAP E | 464287804 | IJR | 1,234.00 | 106.97 | 132,000.86 | 94.64 | 116,785.76 | (15,215.10 |) 0.34 |
| ISHARES CORE S&P SMALL-CAP E | 464287804 | IJR | 1,784.00 | 95.51 | 170,388.77 | 94.64 | 168,837.76 | (1,551.01 |) 0.49 |
| ISHARES CORE S&P SMALL-CAP E | 464287804 | IJR | 1,818.00 | 94.10 | 171,073.44 | 94.64 | 172,055.52 | 982.08 | 0.49 |
| ISHARES CORE S&P SMALL-CAP E | 464287804 | IJR | 3,251.00 | 117.36 | 381,537.03 | 94.64 | 307,674.64 | (73,862.39 |) 0.88 |
| VANGUARD FTSE DEVELOPED MARKETS ETF | 921943858 | VEA | 4,354.00 | 49.33 | 214,780.21 | 41.97 | 182,737.38 | (32,042.83 |) 0.53 |
| VANGUARD FTSE DEVELOPED MARKETS ETF | 921943858 | VEA | 5,979.00 | 49.91 | 298,408.30 | 41.97 | 250,938.63 | (47,469.67 |) 0.72 |
| VANGUARD FTSE DEVELOPED MARKETS ETF | 921943858 | VEA | 2,193.00 | 42.18 | 92,500.74 | 41.97 | 92,040.21 | (460.53 | • |
| VANGUARD FTSE DEVELOPED MARKETS ETF | 921943858 | VEA | 9,194.00 | 39.68 | 364,817.92 | 41.97 | 385,872.18 | 21,054.26 | 1.11 |
| VANGUARD FTSE DEVELOPED MARKETS ETF | 921943858 | VEA | 15,565.00 | 42.95 | 668,507.41 | 41.97 | 653,263.05 | (15,244.36 |) 1.88 |
| VANGUARD FTSE DEVELOPED MARKETS ETF | 921943858 | VEA | 2,614.00 | 37.17 | 97,162.38 | 41.97 | 109,709.58 | 12,547.20 | 0.32 |
| VANGUARD FTSE DEVELOPED MARKETS ETF | 921943858 | VEA | 6,816.00 | 38.86 | 264,869.76 | 41.97 | 286,067.52 | 21,197.76 | 0.82 |
| | | | | | | | | | |

PFM Asset Management LLC

Account Page 3



Detail of Securities Held & Market Analytics

For the Month Ending December 31, 2022

| SUNLINE EMPLOYEES RETIREMI | ENI DARGA | INTING | | | | | | | |
|--|--|----------------------------------|---|---|--|--|--|--|---|
| Security Type/Description Dated Date/Coupon/Maturity | CUSIP | Ticker | Shares | Average Cost/Share | Original Cost | Market Price | Market Value | Unreal G/L on Cost | Percentage |
| Exchange-Traded Fund - Equity | | | | | | | | | |
| VANGUARD TOTAL INTL STOCK | 921909768 | VXUS | 593.00 | 56.01 | 33,213.93 | 51.72 | 30,669.96 | (2,543.97 | 0.09 |
| VANGUARD TOTAL INTL STOCK | 921909768 | VXUS | 6,979.00 | 65.37 | 456,217.23 | 51.72 | 360,953.88 | (95,263.35 | 1.04 |
| VANGUARD TOTAL INTL STOCK | 921909768 | VXUS | 18,820.00 | 47.87 | 900,909.64 | 51.72 | 973,370.40 | 72,460.76 | 2.80 |
| VANGUARD TOTAL INTL STOCK | 921909768 | VXUS | 553.00 | 64.35 | 35,585.55 | 51.72 | 28,601.16 | (6,984.39 | 0.08 |
| VANGUARD TOTAL INTL STOCK | 921909768 | VXUS | 2,875.00 | 51.82 | 148,982.21 | 51.72 | 148,695.00 | (287.21 | 0.43 |
| VANGUARD TOTAL INTL STOCK | 921909768 | VXUS | 23,203.00 | 52.12 | 1,209,340.36 | 51.72 | 1,200,059.16 | (9,281.20 | 3.45 |
| VANGUARD TOTAL INTL STOCK | 921909768 | VXUS | 8,244.00 | 52.51 | 432,892.44 | 51.72 | 426,379.68 | (6,512.76 | 1.23 |
| VANGUARD TOTAL INTL STOCK | 921909768 | VXUS | 1,932.00 | 53.54 | 103,439.28 | 51.72 | 99,923.04 | (3,516.24 | 0.28 |
| VANGUARD TOTAL STOCK MKT ETF | 922908769 | VTI | 433.00 | 233.92 | 101,287.36 | 191.19 | 82,785.27 | (18,502.09 | 0.24 |
| VANGUARD TOTAL STOCK MKT ETF | 922908769 | VTI | 1,546.00 | 226.21 | 349,720.35 | 191.19 | 295,579.74 | (54,140.61 | 0.85 |
| VANGUARD TOTAL STOCK MKT ETF | 922908769 | VTI | 4,809.00 | 195.76 | 941,409.84 | 191.19 | 919,432.71 | (21,977.13 | 2.64 |
| VANGUARD TOTAL STOCK MKT ETF | 922908769 | VTI | 27,008.00 | 169.04 | 4,565,432.32 | 191.19 | 5,163,659.52 | 598,227.20 | 14.85 |
| | | | | | | | | | |
| Security Type Sub-Total | | | 170,752.00 | | 15,303,589.88 | 3,330.82 | 15,437,964.37 | 134,374.49 | 44.40 |
| Security Type Sub-Total Money Market Mutual Fund | | | 170,752.00 | | 15,303,589.88 | 3,330.82 | 15,437,964.37 | 134,374.49 | 44.40 |
| 7 | 31846V567 | FGZXX | 170,752.00 1,870,579.94 | | 15,303,589.88 1,870,579.94 | 3,330.82 1.00 | 1,870,579.94 | 134,374.49 0.00 | |
| Money Market Mutual Fund FIRST AMERICAN GOVERNMENT OBLIGATION | 31846V567 | FGZXX | , | 1.00 | | • | | , | 5.38 |
| Money Market Mutual Fund FIRST AMERICAN GOVERNMENT OBLIGATION - Z | 31846V567 | FGZXX | 1,870,579.94 | 1.00 | 1,870,579.94 | 1.00 | 1,870,579.94 | 0.00 | 5.38 |
| Money Market Mutual Fund FIRST AMERICAN GOVERNMENT OBLIGATION - Z Security Type Sub-Total | 31846V567 057071870 | FGZXX | 1,870,579.94 | 1.00 | 1,870,579.94 | 1.00 | 1,870,579.94 | 0.00 | 5.38 |
| Money Market Mutual Fund FIRST AMERICAN GOVERNMENT OBLIGATION - Z Security Type Sub-Total Mutual Fund - Bond | | | 1,870,579.94 1,870,579.94 | 1.00 | 1,870,579.94 1,870,579.94 | 1.00 | 1,870,579.94 1,870,579.94 | 0.00 | 5.38 5.38 |
| Money Market Mutual Fund FIRST AMERICAN GOVERNMENT OBLIGATION - Z Security Type Sub-Total Mutual Fund - Bond BAIRD CORE PLUS BOND - INST | 057071870 | BCOIX | 1,870,579.94 1,870,579.94 408,209.79 | 1.00 11.16 10.60 | 1,870,579.94 1,870,579.94 4,556,494.22 | 1.00 1.00 9.87 | 1,870,579.94 1,870,579.94 4,029,030.59 | 0.00 0.00 (527,463.63 | 5.38 5.38) 11.58) 5.83 |
| Money Market Mutual Fund FIRST AMERICAN GOVERNMENT OBLIGATION - Z Security Type Sub-Total Mutual Fund - Bond BAIRD CORE PLUS BOND - INST DOUBLELINE CORE FIXED INCOME I | 057071870 258620301 | BCOIX DBLFX | 1,870,579.94 1,870,579.94 408,209.79 220,662.96 | 11.16 10.60 5.62 | 1,870,579.94 1,870,579.94 4,556,494.22 2,338,470.07 | 1.00 1.00 9.87 9.19 | 1,870,579.94 1,870,579.94 4,029,030.59 2,027,892.56 | 0.00 0.00 (527,463.63 (310,577.51 | 5.38 5.38 1 11.58 1 5.83 1 0.84 |
| Money Market Mutual Fund FIRST AMERICAN GOVERNMENT OBLIGATION - Z Security Type Sub-Total Mutual Fund - Bond BAIRD CORE PLUS BOND - INST DOUBLELINE CORE FIXED INCOME I MAINSTAY MACKAY HIGH YIELD CORP BD R6 PACIFIC FUNDS FLOATING RATE INCOME | 057071870 258620301 56063N881 | BCOIX DBLFX MHYSX | 1,870,579.94 1,870,579.94 408,209.79 220,662.96 59,512.13 | 11.16 10.60 5.62 9.64 | 1,870,579.94 1,870,579.94 4,556,494.22 2,338,470.07 334,464.84 | 1.00 1.00 9.87 9.19 4.89 | 1,870,579.94 1,870,579.94 4,029,030.59 2,027,892.56 291,014.31 | 0.00 0.00 (527,463.63 (310,577.51 (43,450.53 | 5.38 5.38 1 11.58 1 5.83 1 0.84 2 3.19 |
| Money Market Mutual Fund FIRST AMERICAN GOVERNMENT OBLIGATION - Z Security Type Sub-Total Mutual Fund - Bond BAIRD CORE PLUS BOND - INST DOUBLELINE CORE FIXED INCOME I MAINSTAY MACKAY HIGH YIELD CORP BD R6 PACIFIC FUNDS FLOATING RATE INCOME FUND | 057071870 258620301 56063N881 69447T771 | BCOIX DBLFX MHYSX PLFRX | 1,870,579.94 1,870,579.94 408,209.79 220,662.96 59,512.13 120,995.43 | 1.00 11.16 10.60 5.62 9.64 14.16 | 1,870,579.94 1,870,579.94 4,556,494.22 2,338,470.07 334,464.84 1,166,505.18 | 1.00 1.00 9.87 9.19 4.89 9.16 | 1,870,579.94 1,870,579.94 4,029,030.59 2,027,892.56 291,014.31 1,108,318.10 | 0.00 0.00 (527,463.63 (310,577.51 (43,450.53 (58,187.08 | 5.38 5.38 1 11.58 1 5.83 1 0.84 2 3.19 2 9.34 |

PFM Asset Management LLC

Account

Page 4



Detail of Securities Held & Market Analytics

For the Month Ending December 31, 2022

| SUNLINE EMPLOYEES RETIREME | ENT BARGAI | NING - | | | | | | | |
|--|------------|--------|--------------|-----------------------|------------------|-----------------|-----------------|-----------------------|------------|
| Security Type/Description Dated Date/Coupon/Maturity | CUSIP | Ticker | Shares | Average Cost/Share | Original Cost | Market Price | Market Value | Unreal G/L on Cost | Percentage |
| Mutual Fund - Equity | | | | | | | | | |
| HARDING LOEVNER INTERNATIONAL EQUITY POR | 412295107 | HLMIX | 27,166.56 | 27.62 | 750,346.39 | 23.42 | 636,240.85 | (114,105.54 | 1.83 |
| HRTFRD SCHR EM MRKT EQ-SDR | 41665H789 | SEMTX | 21,733.96 | 19.29 | 419,204.67 | 14.57 | 316,663.80 | (102,540.87 | 7) 0.91 |
| JENSEN QUALITY GROWTH-Y | 476313408 | JENYX | 33,754.25 | 51.40 | 1,734,969.00 | 54.66 | 1,845,007.13 | 110,038.13 | 5.30 |
| JOHCM INTERNATIONAL SELECT I | 46653M849 | JOHIX | 15,699.95 | 27.19 | 426,844.20 | 20.01 | 314,156.03 | (112,688.17 | 7) 0.90 |
| MFS EMERGING MARKETS DEBT R6 | 552746364 | MEDHX | 0.01 | 11.25 | 0.09 | 11.49 | 0.09 | 0.00 | 0.00 |
| VANGUARD TOT INST ST IDX - ADM | 921909818 | VTIAX | 0.00 | 33.33 | 0.03 | 27.86 | 0.03 | 0.00 | 0.00 |
| Security Type Sub-Total | | | 98,354.73 | | 3,331,364.38 | 152.01 | 3,112,067.93 | (219,296.45 | 8.94 |
| Separate Account | | | | | | | | | |
| ATEL PRIVATE DEBT PARTNERS II | ATEL00019 | SA406 | 49,000.00 | 1.00 | 49,000.00 | 101.66 | 49,814.87 | 814.87 | 7 0.14 |
| ATEL PRIVATE DEBT PARTNERS II | ATEL00019 | SA406 | 12,074.46 | 1.00 | 12,074.46 | 101.66 | 12,275.26 | 200.80 | 0.04 |
| ATEL PRIVATE DEBT PARTNERS II | ATEL00019 | SA406 | 21,070.00 | 1.00 | 21,070.00 | 101.66 | 21,420.39 | 350.39 | 0.06 |
| ATEL PRIVATE DEBT PARTNERS II | ATEL00019 | SA406 | 30,625.00 | 1.00 | 30,625.00 | 101.66 | 31,134.29 | 509.29 | 0.09 |
| ATEL PRIVATE DEBT PARTNERS II | ATEL00019 | SA406 | 22,050.00 | 1.00 | 22,050.00 | 101.66 | 22,416.69 | 366.69 | 0.06 |
| ATEL PRIVATE DEBT PARTNERS II | ATEL00019 | SA406 | 49,980.00 | 1.00 | 49,980.00 | 101.66 | 50,811.16 | 831.16 | 0.15 |
| ATEL PRIVATE DEBT PARTNERS II | ATEL00019 | SA406 | 49,000.00 | 1.00 | 49,000.00 | 101.66 | 49,814.87 | 814.87 | 7 0.14 |
| ATEL PRIVATE DEBT PARTNERS II | ATEL00019 | SA406 | 45,325.00 | 1.00 | 45,325.00 | 101.66 | 46,078.75 | 753.75 | 0.13 |
| ATEL PRIVATE DEBT PARTNERS II | ATEL00019 | SA406 | 34,300.00 | 1.00 | 34,300.00 | 101.66 | 34,870.41 | 570.4 | 0.10 |
| ATEL PRIVATE DEBT PARTNERS II | ATEL00019 | SA406 | 24,500.00 | 1.00 | 24,500.00 | 101.66 | 24,907.43 | 407.43 | 3 0.07 |
| NB SECONDARY OPPORTUNITIES V OFFSHORE | NBSOFV007 | SA425 | 68,756.25 | 1.00 | 68,756.25 | 131.59 | 90,474.86 | 21,718.6 | 0.26 |
| NB SECONDARY OPPORTUNITIES V OFFSHORE | NBSOFV007 | SA425 | 191,676.07 | 1.00 | 191,676.07 | 131.59 | 252,222.38 | 60,546.3 | 0.73 |
| NB SECONDARY OPPORTUNITIES V OFFSHORE | NBSOFV007 | SA425 | 130,837.59 | 1.00 | 130,837.59 | 131.59 | 172,166.35 | 41,328.70 | 5 0.50 |
| Security Type Sub-Total | | | 729,194.37 | | 729,194.37 | 1,411.39 | 858,407.71 | 129,213.34 | 1 2.47 |
| Managed Account Sub-Total | | | 4,207,773.51 | | 36,843,535.02 | 5,295.19 | 34,783,095.23 | (2,060,439.79 |) 100.02 |

PFM Asset Management LLC

Account



For the Month Ending December 31, 2022

| SUNLINE EMPLOYEES RETIREMENT BARGAI | NING - | | | |
|-------------------------------------|----------------|-----------------|--|--------|
| Securities Sub-Total | \$4,207,773.51 | \$36,843,535.02 | \$5,295.19 \$34,783,095.23 (\$2,060,439.79) 10 | 00.02% |
| Accrued Interest | | | \$0.00 | |
| Total Investments | | | \$34,783,095.23 | |

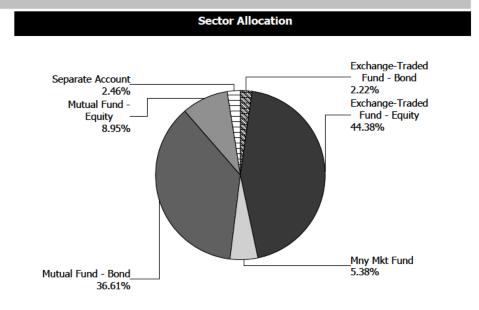


Portfolio Summary and Statistics

For the Month Ending December 31, 2022

SUNLINE EMPLOYEES RETIREMENT NON-BARGAIN -

| Account Summary | | | | | | | | | | | |
|-------------------------------|--------------|---------------|---------|--|--|--|--|--|--|--|--|
| Description | Par Value | Market Value | Percent | | | | | | | | |
| Separate Account | 729,194.37 | 858,407.71 | 2.46 | | | | | | | | |
| Mutual Fund - Equity | 98,679.09 | 3,121,995.01 | 8.95 | | | | | | | | |
| Mutual Fund - Bond | 1,327,633.18 | 12,773,146.57 | 36.61 | | | | | | | | |
| Money Market Mutual Fund | 1,875,581.43 | 1,875,581.43 | 5.38 | | | | | | | | |
| Exchange-Traded Fund - Equity | 171,311.00 | 15,486,697.74 | 44.38 | | | | | | | | |
| Exchange-Traded Fund - Bond | 15,628.00 | 773,742.28 | 2.22 | | | | | | | | |
| Managed Account Sub-Total | 4,218,027.07 | 34,889,570.74 | 100.00% | | | | | | | | |
| Accrued Interest | | 0.00 | | | | | | | | | |
| Total Portfolio | 4,218,027.07 | 34,889,570.74 | | | | | | | | | |
| Unsettled Trades | 0.00 | 0.00 | | | | | | | | | |





For the Month Ending December 31, 2022

| SUNLINE EMPLOYEES RETIREM | ENT NON-BA | ARGAIN - | | | | | | | |
|--|------------|----------|----------|-----------------------|------------------|-----------------|-----------------|-----------------------|------------|
| Security Type/Description Dated Date/Coupon/Maturity | CUSIP | Ticker | Shares | Average Cost/Share | Original Cost | Market Price | Market Value | Unreal G/L on Cost | Percentage |
| Exchange-Traded Fund - Bond | | | | | | | | | |
| ISHARES INTERMEDIATE-TERM CO | 464288638 | IGIB | 631. | 00 56.69 | 35,771.39 | 49.51 | 31,240.81 | (4,530.58 | 0.09 |
| ISHARES INTERMEDIATE-TERM CO | 464288638 | IGIB | 982.0 | 00 61.01 | 59,911.82 | 49.51 | 48,618.82 | (11,293.00 | 0.14 |
| ISHARES INTERMEDIATE-TERM CO | 464288638 | IGIB | 7,130.0 | 00 50.33 | 358,852.90 | 49.51 | 353,006.30 | (5,846.60 |) 1.01 |
| ISHARES INTERMEDIATE-TERM CO | 464288638 | IGIB | 633.0 | 00 56.99 | 36,074.67 | 49.51 | 31,339.83 | (4,734.84 | 0.09 |
| ISHARES INTERMEDIATE-TERM CO | 464288638 | IGIB | 2,734.0 | 00 57.68 | 157,699.85 | 49.51 | 135,360.34 | (22,339.51 | 0.39 |
| ISHARES INTERMEDIATE-TERM CO | 464288638 | IGIB | 2,405.0 | 00 60.31 | 145,045.55 | 49.51 | 119,071.55 | (25,974.00 | 0.34 |
| ISHARES INTERMEDIATE-TERM CO | 464288638 | IGIB | 1,113.0 | 00 61.13 | 68,037.69 | 49.51 | 55,104.63 | (12,933.06 | 0.16 |
| Security Type Sub-Total | | | 15,628.0 | 00 | 861,393.87 | 346.57 | 773,742.28 | (87,651.59 |) 2.22 |
| Exchange-Traded Fund - Equity | | | | | | | | | |
| INVESCO S&P 500 EQUAL WEIGHT ETF | 46137V357 | RSP | 2,515. | 00 138.29 | 347,799.10 | 141.25 | 355,243.75 | 7,444.65 | 1.02 |
| INVESCO S&P 500 EQUAL WEIGHT ETF | 46137V357 | RSP | 3,264. | 00 156.88 | 512,055.99 | 141.25 | 461,040.00 | (51,015.99 |) 1.32 |
| INVESCO S&P 500 EQUAL WEIGHT ETF | 46137V357 | RSP | 4,620. | 00 140.55 | 649,341.00 | 141.25 | 652,575.00 | 3,234.00 | 1.87 |
| INVESCO S&P 500 EQUAL WEIGHT ETF | 46137V357 | RSP | 2,437.0 | 00 155.89 | 379,903.45 | 141.25 | 344,226.25 | (35,677.20 | 0.99 |
| ISHARES CORE S&P MIDCAP ETF | 464287507 | DH | 751. | 00 234.30 | 175,958.55 | 241.89 | 181,659.39 | 5,700.84 | 0.52 |
| ISHARES CORE S&P MIDCAP ETF | 464287507 | DH | 2,662. | 00 276.40 | 735,776.80 | 241.89 | 643,911.18 | (91,865.62 |) 1.85 |
| ISHARES CORE S&P MIDCAP ETF | 464287507 | DH | 616.0 | 00 239.53 | 147,549.62 | 241.89 | 149,004.24 | 1,454.62 | 0.43 |
| ISHARES CORE S&P SMALL-CAP E | 464287804 | IJR | 1,836. | 00 94.10 | 172,767.23 | 94.64 | 173,759.04 | 991.81 | 0.50 |
| ISHARES CORE S&P SMALL-CAP E | 464287804 | IJR | 3,250. | 00 117.36 | 381,419.68 | 94.64 | 307,580.00 | (73,839.68 | 0.88 |
| ISHARES CORE S&P SMALL-CAP E | 464287804 | IJR | 886.0 | 00 106.82 | 94,641.99 | 94.64 | 83,851.04 | (10,790.95 | 0.24 |
| ISHARES CORE S&P SMALL-CAP E | 464287804 | IJR | 1,798. | 00 95.51 | 171,725.90 | 94.64 | 170,162.72 | (1,563.18 | 0.49 |
| ISHARES CORE S&P SMALL-CAP E | 464287804 | IJR | 1,233.0 | 00 106.97 | 131,893.89 | 94.64 | 116,691.12 | (15,202.77 | 0.33 |
| ISHARES CORE S&P SMALL-CAP E | 464287804 | IJR | 1,256. | 00 107.25 | 134,705.87 | 94.64 | 118,867.84 | (15,838.03 | 0.34 |
| VANGUARD FTSE DEVELOPED MARKETS ETF | 921943858 | VEA | 15,623. | 00 42.95 | 670,998.48 | 41.97 | 655,697.31 | (15,301.17 | 1.88 |
| VANGUARD FTSE DEVELOPED MARKETS ETF | 921943858 | VEA | 2,614. | 00 37.17 | 97,162.38 | 41.97 | 109,709.58 | 12,547.20 | 0.31 |
| VANGUARD FTSE DEVELOPED MARKETS ETF | 921943858 | VEA | 9,189. | 00 39.68 | 364,619.52 | 41.97 | 385,662.33 | 21,042.81 | 1.11 |
| VANGUARD FTSE DEVELOPED MARKETS ETF | 921943858 | VEA | 2,211. | 00 42.18 | 93,259.98 | 41.97 | 92,795.67 | (464.31 |) 0.27 |
| VANGUARD FTSE DEVELOPED MARKETS ETF | 921943858 | VEA | 6,915. | 38.86 | 268,716.90 | 41.97 | 290,222.55 | 21,505.65 | 0.83 |
| VANGUARD FTSE DEVELOPED MARKETS ETF | 921943858 | VEA | 5,980. | 00 49.91 | 298,458.21 | 41.97 | 250,980.60 | (47,477.61 |) 0.72 |
| VANGUARD FTSE DEVELOPED MARKETS ETF | 921943858 | VEA | 4,352.0 | 00 49.33 | 214,681.55 | 41.97 | 182,653.44 | (32,028.11 |) 0.52 |
| | | | | | | | | | |

PFM Asset Management LLC

Account Page 3



For the Month Ending December 31, 2022

| | ENT NON-BA | JIVOVIII - | | | | | | | |
|---|--|----------------------------------|---|---|--|--|--|--|--|
| Security Type/Description Dated Date/Coupon/Maturity | CUSIP | Ticker | Shares | Average Cost/Share | Original Cost | Market Price | Market Value | Unreal G/L on Cost | Percentage |
| Exchange-Traded Fund - Equity | | | | | | | | | |
| VANGUARD TOTAL INTL STOCK | 921909768 | VXUS | 632.00 | 64.35 | 40,669.20 | 51.72 | 32,687.04 | (7,982.16 | 0.09 |
| VANGUARD TOTAL INTL STOCK | 921909768 | VXUS | 23,215.00 | 52.12 | 1,209,965.80 | 51.72 | 1,200,679.80 | (9,286.00 |) 3.44 |
| VANGUARD TOTAL INTL STOCK | 921909768 | VXUS | 18,935.00 | 47.87 | 906,414.66 | 51.72 | 979,318.20 | 72,903.54 | 2.81 |
| VANGUARD TOTAL INTL STOCK | 921909768 | VXUS | 580.00 | 56.01 | 32,485.80 | 51.72 | 29,997.60 | (2,488.20 | 0.09 |
| VANGUARD TOTAL INTL STOCK | 921909768 | VXUS | 1,714.00 | 53.54 | 91,767.56 | 51.72 | 88,648.08 | (3,119.48 | 0.25 |
| VANGUARD TOTAL INTL STOCK | 921909768 | VXUS | 2,875.00 | 51.82 | 148,982.21 | 51.72 | 148,695.00 | (287.21 | 0.43 |
| VANGUARD TOTAL INTL STOCK | 921909768 | VXUS | 8,570.00 | 52.51 | 450,010.70 | 51.72 | 443,240.40 | (6,770.30 |) 1.27 |
| VANGUARD TOTAL INTL STOCK | 921909768 | VXUS | 6,883.00 | 65.37 | 449,941.71 | 51.72 | 355,988.76 | (93,952.95 | 1.02 |
| VANGUARD TOTAL STOCK MKT ETF | 922908769 | VTI | 1,551.00 | 226.21 | 350,851.40 | 191.19 | 296,535.69 | (54,315.71 | 0.85 |
| VANGUARD TOTAL STOCK MKT ETF | 922908769 | VTI | 433.00 | 233.92 | 101,287.36 | 191.19 | 82,785.27 | (18,502.09 | 0.24 |
| VANGUARD TOTAL STOCK MKT ETF | 922908769 | VTI | 26,984.00 | 169.04 | 4,561,375.36 | 191.19 | 5,159,070.96 | 597,695.60 | 14.79 |
| VANGUARD TOTAL STOCK MKT ETF | 922908769 | VTI | 4,931.00 | 195.76 | 965,292.56 | 191.19 | 942,757.89 | (22,534.67 | 2.70 |
| Security Type Sub-Total | | | 171,311.00 | | 15,352,480.41 | 2 220 02 | 45 406 607 74 | 40404700 | |
| | | | 171/511100 | | 15,352,480.41 | 3,330.82 | 15,486,697.74 | 134,217.3 3 | 44.40 |
| Money Market Mutual Fund | | | 171/311100 | | 15,352,480.41 | 3,330.82 | 15,486,697.74 | 134,217.33 | 44.40 |
| Money Market Mutual Fund FIRST AMERICAN GOVERNMENT OBLIGATION - Z | 31846V567 | FGZXX | 1,875,581.43 | | 1,875,581.43 | 1.00 | 1,875,581.43 | 0.00 | |
| FIRST AMERICAN GOVERNMENT OBLIGATION | 31846V567 | FGZXX | , | 1.00 | | , | . , | , | 5.38 |
| FIRST AMERICAN GOVERNMENT OBLIGATION - Z | 31846V567 | FGZXX | 1,875,581.43 | 1.00 | 1,875,581.43 | 1.00 | 1,875,581.43 | 0.00 | 5.38 |
| FIRST AMERICAN GOVERNMENT OBLIGATION - Z Security Type Sub-Total | 31846V567 057071870 | FGZXX | 1,875,581.43 | 1.00 | 1,875,581.43 | 1.00 | 1,875,581.43 | 0.00 | 5.38 |
| FIRST AMERICAN GOVERNMENT OBLIGATION - Z Security Type Sub-Total Mutual Fund - Bond | | | 1,875,581.43 | 1.00 | 1,875,581.43 1,875,581.43 | 1.00 | 1,875,581.43 1,875,581.43 | 0.00 | 5.38 5.38 |
| FIRST AMERICAN GOVERNMENT OBLIGATION - Z Security Type Sub-Total Mutual Fund - Bond BAIRD CORE PLUS BOND - INST | 057071870 | BCOIX | 1,875,581.43 1,875,581.43 409,230.14 | 1.00 | 1,875,581.43 1,875,581.43 4,567,157.87 | 1.00 1.00 9.87 | 1,875,581.43 1,875,581.43 4,039,101.45 | 0.00 0.00 (528,056.42 | 5.38 5.38 2) 11.58 2) 5.83 |
| FIRST AMERICAN GOVERNMENT OBLIGATION - Z Security Type Sub-Total Mutual Fund - Bond BAIRD CORE PLUS BOND - INST DOUBLELINE CORE FIXED INCOME I | 057071870 258620301 | BCOIX DBLFX | 1,875,581.43 1,875,581.43 409,230.14 221,327.94 | 1.00 11.16 10.60 5.62 | 1,875,581.43 1,875,581.43 4,567,157.87 2,345,870.11 | 1.00 1.00 9.87 9.19 | 1,875,581.43 1,875,581.43 4,039,101.45 2,034,003.74 | 0.00 0.00 (528,056.42 (311,866.37 | 5.38 5.38 2) 11.58 2) 5.83 3) 0.84 |
| FIRST AMERICAN GOVERNMENT OBLIGATION - Z Security Type Sub-Total Mutual Fund - Bond BAIRD CORE PLUS BOND - INST DOUBLELINE CORE FIXED INCOME I MAINSTAY MACKAY HIGH YIELD CORP BD R6 PACIFIC FUNDS FLOATING RATE INCOME | 057071870 258620301 56063N881 | BCOIX DBLFX MHYSX | 1,875,581.43 1,875,581.43 409,230.14 221,327.94 59,811.04 | 11.16 10.60 5.62 9.64 | 1,875,581.43 1,875,581.43 4,567,157.87 2,345,870.11 336,147.44 | 1.00 1.00 9.87 9.19 4.89 | 1,875,581.43 1,875,581.43 4,039,101.45 2,034,003.74 292,475.98 | 0.00 0.00 (528,056.42 (311,866.37 (43,671.46 | 5.38 5.38 2) 11.58 7) 5.83 6) 0.84 6) 3.19 |
| FIRST AMERICAN GOVERNMENT OBLIGATION - Z Security Type Sub-Total Mutual Fund - Bond BAIRD CORE PLUS BOND - INST DOUBLELINE CORE FIXED INCOME I MAINSTAY MACKAY HIGH YIELD CORP BD R6 PACIFIC FUNDS FLOATING RATE INCOME FUND | 057071870 258620301 56063N881 69447T771 | BCOIX DBLFX MHYSX PLFRX | 1,875,581.43 1,875,581.43 409,230.14 221,327.94 59,811.04 121,555.45 | 1.00 11.16 10.60 5.62 9.64 14.16 | 1,875,581.43 1,875,581.43 4,567,157.87 2,345,870.11 336,147.44 1,171,941.97 | 1.00 1.00 9.87 9.19 4.89 9.16 | 1,875,581.43 1,875,581.43 4,039,101.45 2,034,003.74 292,475.98 1,113,447.92 | 0.00 (528,056.42 (311,866.37 (43,671.46 (58,494.05 | 5.38 5.38 2) 11.58 3) 5.83 6) 0.84 6) 3.19 8) 9.33 |

PFM Asset Management LLC

Account

Page 4



For the Month Ending December 31, 2022

| SUNLINE EMPLOYEES RETIREME | ENT NON-BA | ARGAIN - | | | | | | | |
|--|------------|----------|--------------|-----------------------|------------------|-----------------|-----------------|-----------------------|------------|
| Security Type/Description Dated Date/Coupon/Maturity | CUSIP | Ticker | Shares | Average Cost/Share | Original Cost | Market Price | Market Value | Unreal G/L on Cost | Percentage |
| Mutual Fund - Equity | | | | | | | | | |
| HARDING LOEVNER INTERNATIONAL EQUITY POR | 412295107 | HLMIX | 27,260.23 | 27.58 | 751,954.90 | 23.42 | 638,434.56 | (113,520.34 | 1.83 |
| HRTFRD SCHR EM MRKT EQ-SDR | 41665H789 | SEMTX | 21,806.78 | 19.29 | 420,684.42 | 14.57 | 317,724.76 | (102,959.66 | 0.91 |
| JENSEN QUALITY GROWTH-Y | 476313408 | JENYX | 33,855.64 | 51.41 | 1,740,587.34 | 54.66 | 1,850,549.39 | 109,962.05 | 5.30 |
| JOHCM INTERNATIONAL SELECT I | 46653M849 | JOHIX | 15,756.43 | 27.17 | 428,171.05 | 20.01 | 315,286.17 | (112,884.88 | 0.90 |
| MFS EMERGING MARKETS DEBT R6 | 552746364 | MEDHX | 0.01 | 11.25 | 0.09 | 11.49 | 0.09 | 0.00 | 0.00 |
| VANGUARD TOTAL STOCK MARKET INDEX | 922908801 | VITSX | 0.00 | 75.00 | 0.03 | 93.12 | 0.04 | 0.03 | 0.00 |
| Security Type Sub-Total | | | 98,679.09 | | 3,341,397.83 | 217.27 | 3,121,995.01 | (219,402.82 | 8.94 |
| Separate Account | | | | | | | | | |
| ATEL PRIVATE DEBT PARTNERS II | ATEL00020 | SA407 | 45,325.00 | 1.00 | 45,325.00 | 101.66 | 46,078.75 | 753.75 | 0.13 |
| ATEL PRIVATE DEBT PARTNERS II | ATEL00020 | SA407 | 21,070.00 | 1.00 | 21,070.00 | 101.66 | 21,420.39 | 350.39 | 0.06 |
| ATEL PRIVATE DEBT PARTNERS II | ATEL00020 | SA407 | 34,300.00 | 1.00 | 34,300.00 | 101.66 | 34,870.41 | 570.4 | 0.10 |
| ATEL PRIVATE DEBT PARTNERS II | ATEL00020 | SA407 | 12,074.46 | 1.00 | 12,074.46 | 101.66 | 12,275.26 | 200.80 | 0.04 |
| ATEL PRIVATE DEBT PARTNERS II | ATEL00020 | SA407 | 24,500.00 | 1.00 | 24,500.00 | 101.66 | 24,907.43 | 407.43 | 0.07 |
| ATEL PRIVATE DEBT PARTNERS II | ATEL00020 | SA407 | 49,000.00 | 1.00 | 49,000.00 | 101.66 | 49,814.87 | 814.87 | 0.14 |
| ATEL PRIVATE DEBT PARTNERS II | ATEL00020 | SA407 | 22,050.00 | 1.00 | 22,050.00 | 101.66 | 22,416.69 | 366.69 | 0.06 |
| ATEL PRIVATE DEBT PARTNERS II | ATEL00020 | SA407 | 30,625.00 | 1.00 | 30,625.00 | 101.66 | 31,134.29 | 509.29 | 0.09 |
| ATEL PRIVATE DEBT PARTNERS II | ATEL00020 | SA407 | 49,000.00 | 1.00 | 49,000.00 | 101.66 | 49,814.87 | 814.87 | 0.14 |
| ATEL PRIVATE DEBT PARTNERS II | ATEL00020 | SA407 | 49,980.00 | 1.00 | 49,980.00 | 101.66 | 50,811.16 | 831.16 | 0.15 |
| NB SECONDARY OPPORTUNITIES V OFFSHORE | NBSOFV008 | SA426 | 68,756.25 | 1.00 | 68,756.25 | 131.59 | 90,474.86 | 21,718.6 | 0.26 |
| NB SECONDARY OPPORTUNITIES V OFFSHORE | NBSOFV008 | SA426 | 130,837.59 | 1.00 | 130,837.59 | 131.59 | 172,166.35 | 41,328.76 | 0.49 |
| NB SECONDARY OPPORTUNITIES V OFFSHORE | NBSOFV008 | SA426 | 191,676.07 | 1.00 | 191,676.07 | 131.59 | 252,222.38 | 60,546.3 | 0.72 |
| Security Type Sub-Total | | | 729,194.37 | | 729,194.37 | 1,411.39 | 858,407.71 | 129,213.34 | 2.45 |
| Managed Account Sub-Total | | | 4,218,027.07 | | 36,956,174.36 | 5,360.45 | 34,889,570.74 | (2,066,603.62 |) 100.00 |

PFM Asset Management LLC Account



For the Month Ending December 31, 2022

| SUNLINE EMPLOYEES RETIREMENT NON-BARGAIN - | | | | |
|--|----------------|-----------------|---|---------|
| Securities Sub-Total | \$4,218,027.07 | \$36,956,174.36 | \$5,360.45 \$34,889,570.74 (\$2,066,603.62) | 100.00% |
| Accrued Interest | | | \$0.00 | |
| Total Investments | _ | | \$34,889,570.74 | |

SunLine Transit Agency

CONSENT CALENDAR

DATE: February 22, 2023 RECEIVE & FILE

TO: Finance/Audit Committee

Board of Directors

RE: Ridership Report for January 2023

Summary:

| Mon | thly Ridership | | Monthly Variance | | | |
|---------------|----------------|---------|------------------|---------|--|--|
| | Jan-23 | Jan-22 | Net | Percent | | |
| Fixed Route | 218,953 | 175,966 | 42,987 | 24.4% | | |
| SolVan | 1,613 | 1,272 | 314 | 26.8% | | |
| SunRide | 622 | 312 | 310 | 49.8% | | |
| Taxi Voucher* | 217 | 242 | -25 | -11.5% | | |
| SunDial | 9,013 | 7,505 | 1,508 | 20.1% | | |
| Total | 230,418 | 185,297 | 45,121 | 24.4% | | |

^{*}Taxi Voucher rides are included for the system total; however, they are not NTD reportable.

| Yearly Ridership | | | | | | | | | |
|----------------------------|-----------|--|--|--|--|--|--|--|--|
| Fiscal Year 2023 1,530,951 | | | | | | | | | |
| Fiscal Year 2022 | 1,272,036 | | | | | | | | |
| Ridership Increase | 258,918 | | | | | | | | |

Fiscal year to date system ridership is up by 258,918 rides or 20.4% increase compared to the previous fiscal year. The baseline of the attached COVID-19 Recovery chart is calendar year 2020, this allows a comparison of three (3) years.

Recommendation:

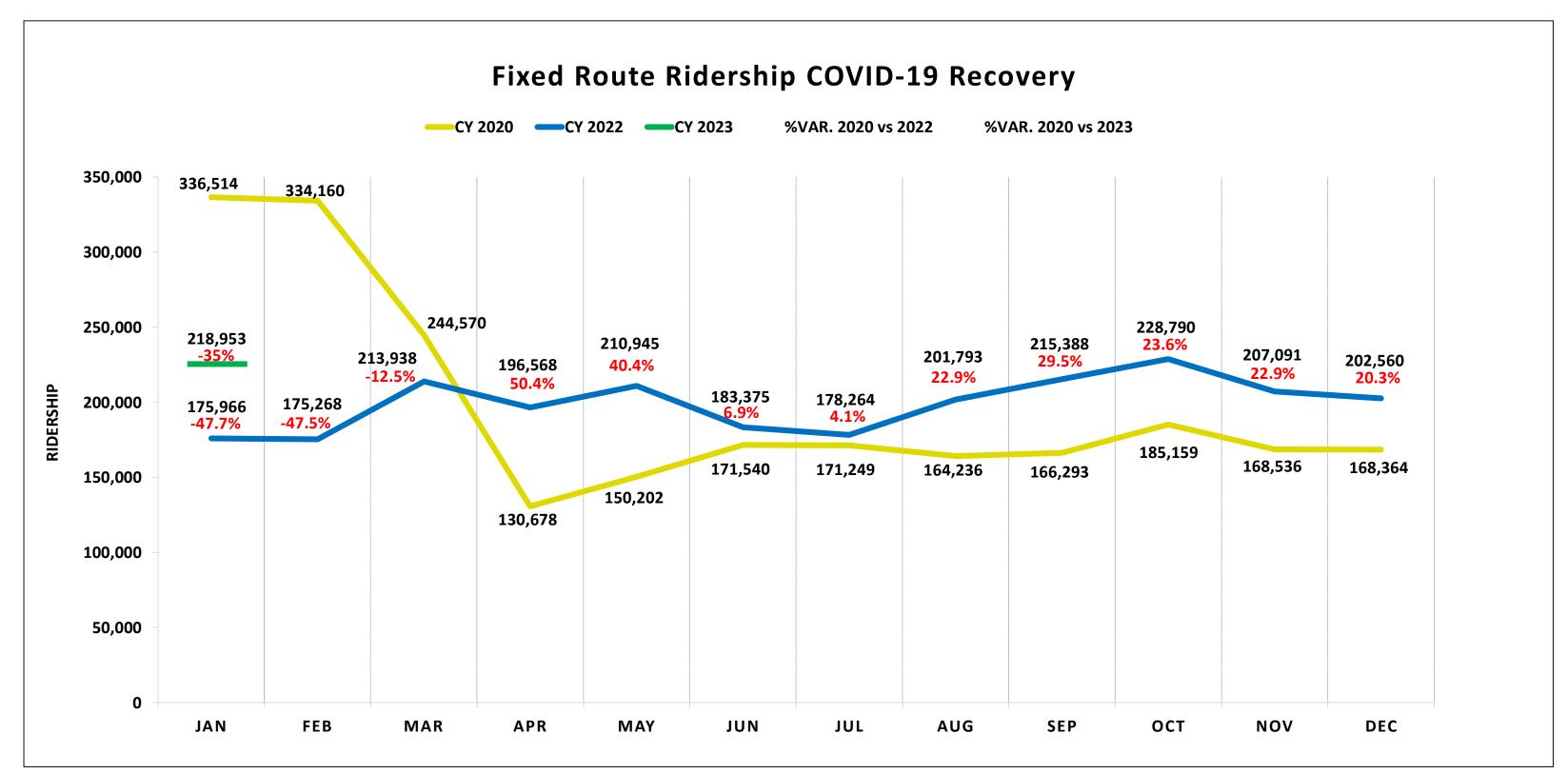
Receive and file.



SunLine Transit Agency Monthly Ridership Report January 2023

| | | | | FY 2023 | FY 2022 | Month | ly KPI | | | | |
|-----------------|---|----------|----------|-----------|-----------|---------------------------|---------------------------|---------|--------|---------|--------|
| | Fixed Route | Jan 2023 | Jan 2022 | YTD | YTD | Passengers/ Rev. Hours | Passengers/ Rev. Miles | Bik | es | Wheel | chairs |
| | | | | | | | | Monthly | FYTD | Monthly | FYTD |
| Route 1 | Coachella - Hwy 111 - Palm Springs | 91,957 | 73,509 | 603,519 | 495,777 | 15.3 | 1.0 | 932 | 23,992 | 3,819 | 8,104 |
| Route 2 | Desert Hot Springs - Palm Springs - Cathedral City | 58,397 | 46,518 | 385,345 | 332,880 | 20.6 | 1.5 | 543 | 13,510 | 2,152 | 5,364 |
| Route 3 | Desert Hot Springs - Desert Edge | 6,046 | 5,061 | 40,746 | 32,478 | 13.9 | 0.8 | 34 | 847 | 108 | 705 |
| Route 4 | Westfield Palm Desert - Palm Springs | 17,040 | 15,070 | 120,090 | 105,024 | 9.9 | 0.7 | 75 | 3,844 | 806 | 1,457 |
| Route 5 | Desert Hot Springs - CSUSB - Palm Desert | 1,836 | 1,109 | 12,176 | 5,248 | 7.4 | 0.3 | 6 | 349 | 65 | 92 |
| Route 6 | Coachella - Fred Waring - Westfield Palm Desert | 8,546 | 6,474 | 55,611 | 40,876 | 6.7 | 0.5 | 55 | 1,701 | 319 | 575 |
| Route 7 | Bermuda Dunes - Indian Wells - La Quinta | 6,706 | 5,446 | 39,367 | 36,482 | 11.5 | 0.8 | 23 | 1,299 | 248 | 505 |
| Route 8 | North Indio - Coachella -Thermal/Mecca | 13,250 | 10,387 | 95,966 | 69,797 | 9.4 | 0.6 | 62 | 2,551 | 390 | 764 |
| Route 9 | North Shore - Mecca - Oasis | 6,533 | 5,239 | 42,502 | 34,116 | 6.5 | 0.3 | 9 | 343 | 32 | 150 |
| Route 10 | Indio - CSUSB - San Bernardino - Metrolink | 1,604 | 514 | 15,113 | 10,040 | 12.7 | 0.2 | 4 | 131 | 28 | 57 |
| Route 200 SB | Palm Springs High School AM Tripper | 225 | 299 | 1,934 | 1,806 | 31.8 | 1.6 | - | 12 | - | 1 |
| Route 400 SB | Raymond Cree / Palm Springs HS Tripper | 112 | 118 | 533 | 970 | 8.7 | 0.5 | 1 | 1 | - | - |
| Route 401 SB | Palm Canyon / Stevens AM Tripper | - | - | - | 206 | - | - | - | - | - | - |
| Route 402 NB | Palm Canyon / Stevens AM Tripper | 16 | 19 | 157 | 262 | 3.3 | 0.2 | - | - | - | 2 |
| Route 403 NB | Vista Chino /Sunrise PM Tripper | 42 | 112 | 383 | 615 | 13.0 | 0.5 | - | 6 | - | - |
| Route 500 SB | Westfield Palm Desert PM Tripper | 184 | 333 | 1,444 | 1,285 | 34.9 | 2.4 | 1 | 12 | - | 2 |
| Route 501 NB | Palm Desert High School AM Tripper | - | - | - | 95 | - | - | - | 3 | 2 | 2 |
| Route 700 SB/NB | Harris / Washington - Calle Madrid / Ave Vallejo AM Tripper | 346 | 363 | 1,977 | 2,064 | 19.2 | 1.2 | - | 68 | 3 | 4 |
| Route 701 SB/NB | Harris / Washington - Calle Madrid / Ave Vallejo PM Tripper | 485 | 964 | 4,237 | 4,665 | 41.5 | 2.7 | - | 14 | 7 | 9 |
| Route 800 NB | Shadow Hills High School AM Tripper | 1,108 | 1,967 | 6,919 | 11,023 | 68.8 | 3.4 | - | 3 | - | - |
| Route 801 SB | Jackson / 44th PM Tripper | 1,978 | 2,339 | 11,735 | 11,292 | 116.2 | 6.9 | 1 | 23 | 38 | 41 |
| Route 802 SB | Hwy 111 / Golf Center Pkwy PM Tripper | 820 | 42 | 3,555 | 2,006 | 35.2 | 1.8 | - | 8 | - | 8 |
| Route 803 NB | Shadow Hills High School AM Tripper | 1,722 | 83 | 9,530 | 1,005 | 114 | 6 | - | 1 | - | - |
| | Fixed Route Total | 218,953 | 175,966 | 1,452,839 | 1,200,012 | 13.5 | 0.8 | 1,746 | 48,718 | 8,017 | 17,842 |
| SolVan | | 1,613 | 1,272 | 11,209 | 9,501 | | | | | | |
| SunRide | | 622 | 312 | 3,858 | 3,005 | | | | | | |
| Taxi Voucher | | 217 | 242 | 1,672 | 1,967 | | | | | | |
| SunDial | | 9,013 | 7,505 | 61,376 | 57,551 | 1.9 | 0.1 | | | _ | |
| | System Total | 230,418 | 185,297 | 1,530,954 | 1,272,036 | 10.4 | 0.7 | | | = | |
| | | Jan-23 | Jan-22 | | | | | | | | |
| | Weekdays: | 21 | 21 | | | | | | | | |
| | Saturdays: | 4 | 5 | | | | | | | | |
| | Sundays: | 6 | 5 | | | | | | | | |
| | Total Days: | 31 | 31 | | | | | | | | |

On Sunday, May 2, 2021, SunLine resumed fare collection. Haul Pass Programs returned, Haul Pass COD contributed with 4,230 rides, CSUSB with 886 rides. Mobile Ticketing contributed with 36,809 rides, the total for January 2023 includes 180 paratransit mobile tickets.

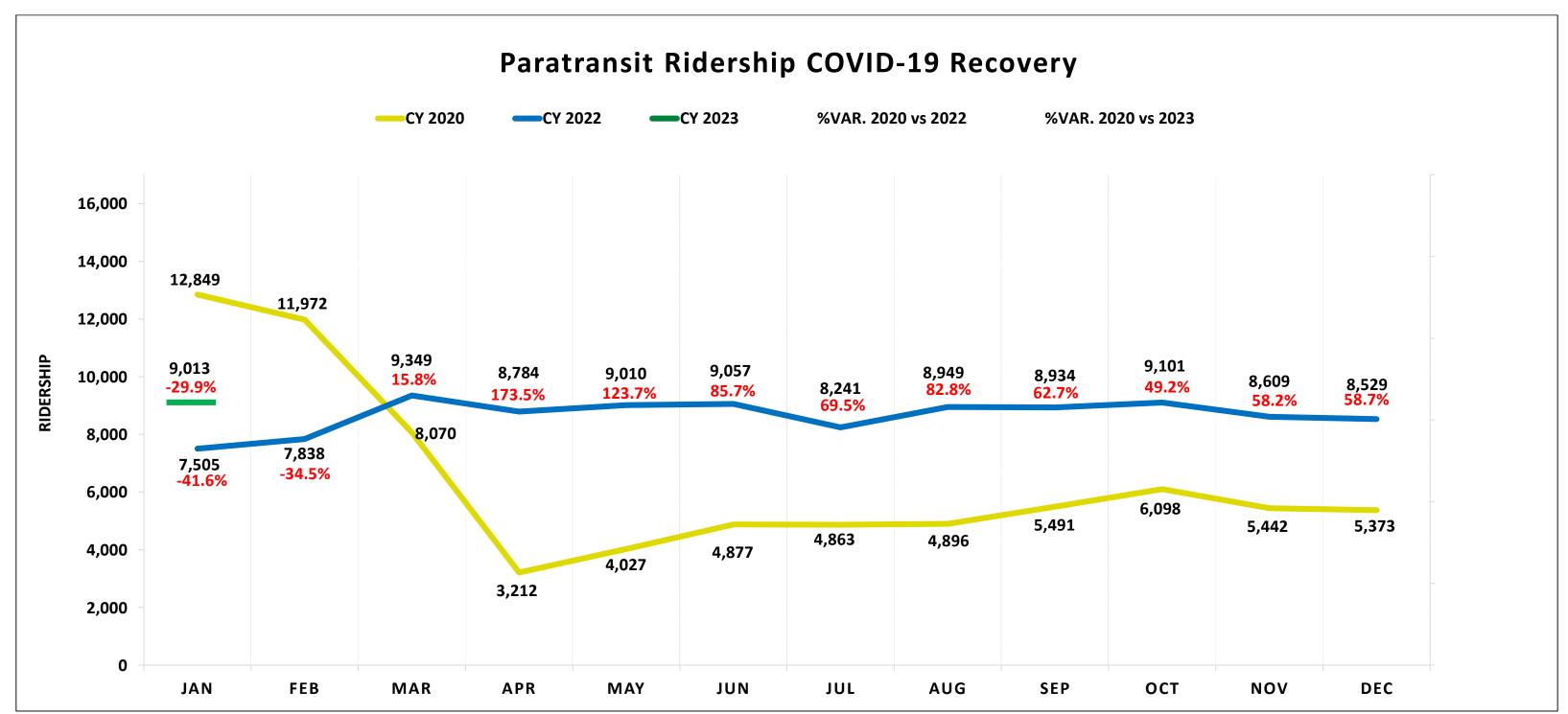


The COVID-19 pandemic caused a major national and global disruption with closures of businesses, schools and entertainment venues due to the implementation of national and statewide public health policies. Variances are in red close to their corresponding ridership number. 2022 and 2023 are referring to the baseline of 2020.

CY 2021 has been removed to reflect the two (2) most recent years in recovery. CY 2020 will remain on the chart since it is the baseline needed to compare ridership recovery for CY 2022 & CY 2023.

Ridership:

FY 2022 Actual = 2,303,785 FY 2023 SRTP Predicted = 2,506,993



Beginning January 2022, instead of comparing the ridership to the 2019 pre COVID levels, we will be moving forward with comparing from 2020 and 2022. Variances are in red close to their corresponding ridership number. 2022 and 2023 are referring to the baseline of 2020. January 2020 and February 2020 show pre-pandemic COVID-19 ridership numbers.

CY 2021 has been removed to reflect the two (2) most recent years in recovery. CY 2020 will remain on the chart since it is the baseline needed to compare ridership recovery for CY 2022 & CY 2023.

SunLine Transit Agency

CONSENT CALENDAR

DATE: February 22, 2023 RECEIVE & FILE

TO: Finance/Audit Committee

Board of Directors

RE: SunDial Operational Notes for January 2023

Summary:

The attached report summarizes SunDial's operation for the month of January 2023. This report identifies that for the month of January, the on-time performance for SunDial did meet the internal service goal of 85% which is comparable to the fixed route service goal. The on-time performance for the month of January was 89.9%.

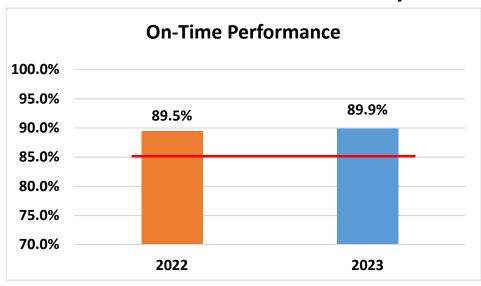
Fiscal-year-to-date, SunDial has maintained an on-time performance of 87.7%. Total vehicle miles for January 2023 increased by 14,315 compared to January 2022. Total trips for the month of January were 8,629. When compared to January 2022, this is an increase of 1,602 trips or 22.8%.

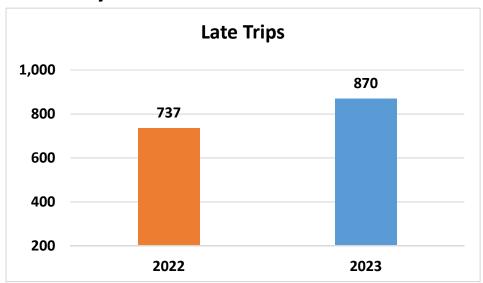
Total passengers for the month of January were 9,013. When compared to January 2022, this is a increase of 1,655 passengers or 22.5%. Mobility device boardings for January 2023 increased by 321 or 29% compared to January 2022. Field Supervisors performed 60 onboard inspections and 68 safety evaluations which included pre-trip inspections and trailing evaluations.

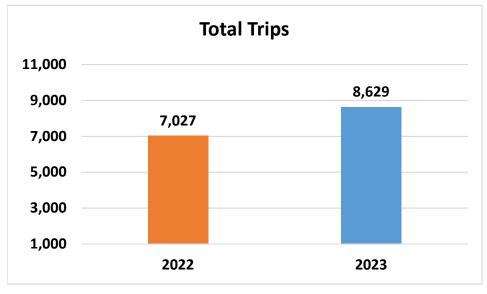
Recommendation:

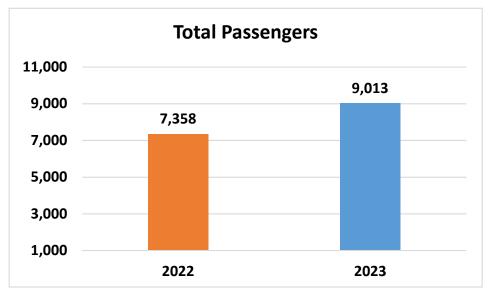
Receive and file.

SunDial Operational Charts January 2022 vs. January 2023



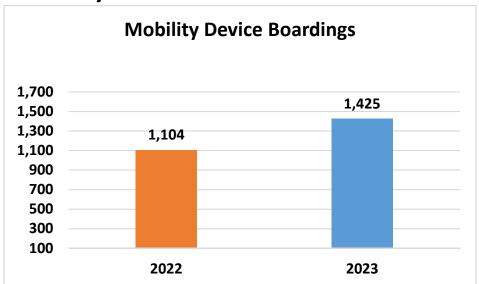


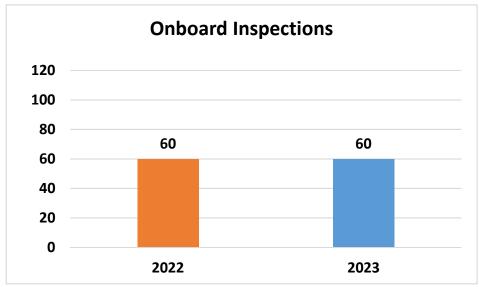


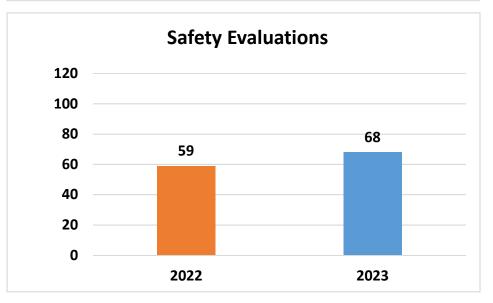


SunDial Operational Charts January 2022 vs. January 2023









SunLine Transit Agency

CONSENT CALENDAR

DATE: Feburary 22, 2023 RECEIVE & FILE

TO: Finance/Audit Committee

Board of Directors

RE: Metrics for January 2023

Summary:

The metrics packet includes data highlighting on-time performance, early departures, late departures, late cancellations, operator absences, fixed route customer complaints, paratransit customer complaints, advertising revenue and system performance. SunRide performance includes system-wide, trip booking method and geo-fence metrics for Desert Hot Springs/Desert Edge, Palm Desert, Coachella, Mecca/North Shore, Indio, Cathedral City and Palm Springs. Included in this packet is ridership data for the mobile ticketing usage of the Token Transit application and the Haul Pass programs with the various High Schools in the Coachella Valley, College of the Desert (COD) and California State University San Bernardino (CSUSB) Palm Desert Campus.

SunRide

- SunRide had its best month to date with 622 rides by 669 passengers, up 20% from its second highest month.
- Palm Desert also had its best month to date with 243 rides by 256 passengers, up 20% from its second highest month.
- Indio had its best month with 52 rides by 59 passengers, up 136% from last month.
- Palm Springs geo-fence has launched and had 46 trips by 56 passengers in the first month. Of these rides, nine (9) were trips to/from the airport.

Fixed Route

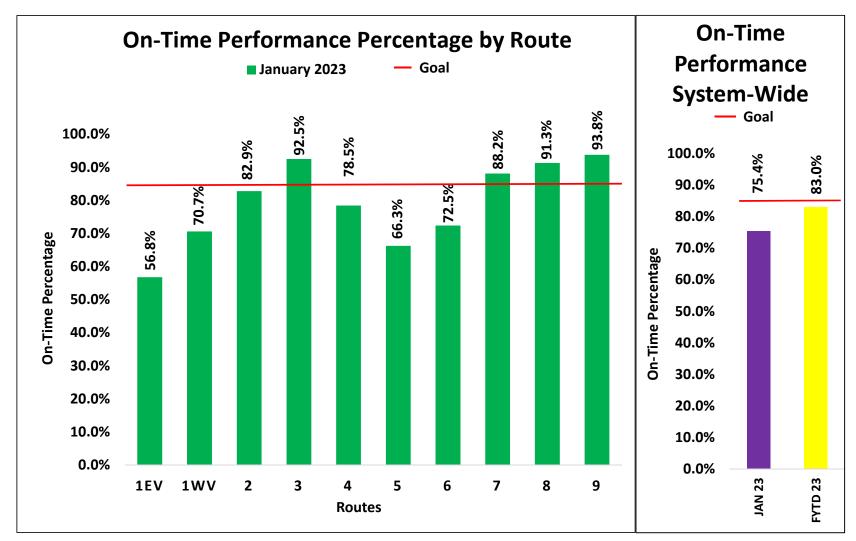
- Fixed route's on-time performance had a decrease of 6.5% from December 2022 to January 2023. Multiple routes experienced heavy delays due to weather conditions and road closures: In addition, the new route division and bid assignments require time for customers and operators to adjust.
- For the month of January 2023, the Agency did not meet its service standard goal of 85%. Routes 1, 2, 4, 5 and 6 did not meet their on-time performance

for the month. All routes were impacted due to construction, weather conditions, traffic, shortage of operators and events throughout the Valley.

- Route 1 New division of former route 1 to become 1EV & 1WV
- Route 2 Road work on Palm Dr. in Desert Hot Springs
- o Routes 2 & 4 Wash closures at Gene Autry Trl. and Vista Chino
- o Route 5 Ongoing construction on Cook St.
- Route 6 Observed run times for the route and will make adjustments with next service change
- Early departures remained the same when compared to the previous month. However, Route 5, 7 and 8 saw an increase due to operator error, which management has taken corrective actions.
- Late departures for January had an increase of 5.2% when compared to the previous month. This was due to the impact made by the events mentioned above.
- Route 5 continues to experience high traffic delays exiting Desert Hot Springs by the I-10 and evening traffic delays at Palm Dr. going northbound. Heavy traffic also affects the Cook St. corridor in both directions due to construction delays causing high late departures.
- For the month of January 2023, 26.6% of SunLine's fixed route operator workforce was absent when compared to January 2022 at 13.5%.
- Workforce for January 2023 was at a total of 134 operators when compared to January 2022 at 159 operators.

Recommendation:

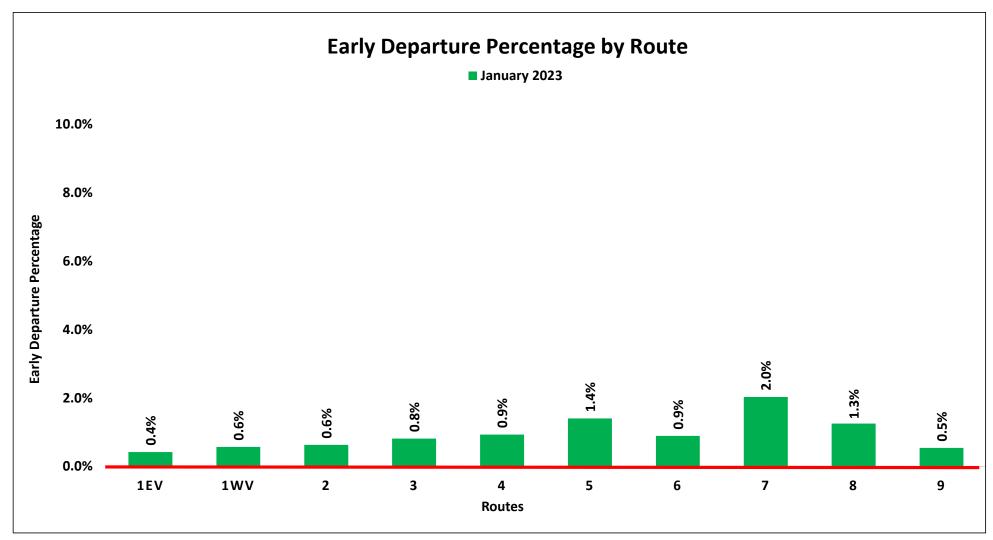
Receive and file.



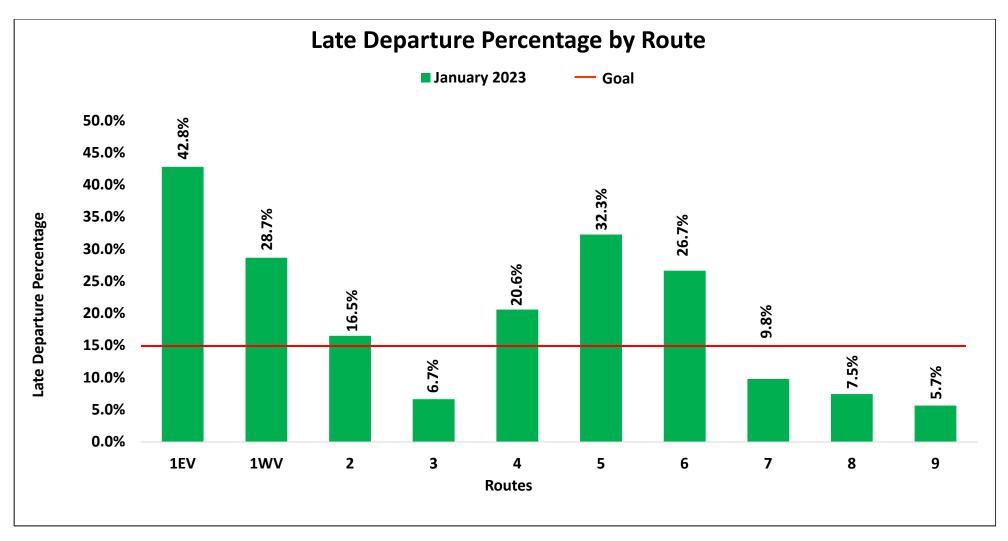
On-Time Definition: When a trip departs a time point within a range of zero (0) minutes early to five (5) minutes late. Goal: Minimum target for On-Time Performance is 85%.

Note: For the month of January 2023, the Agency's on-time performance was at 75.4% when compared to January 2022 at 84.5%. This is a decrease of 9.5%.

Multiple routes experienced heavy delays due to weather conditions and road closures: In addition, the new route division and bid assignments require time for customers and operators to adjust.



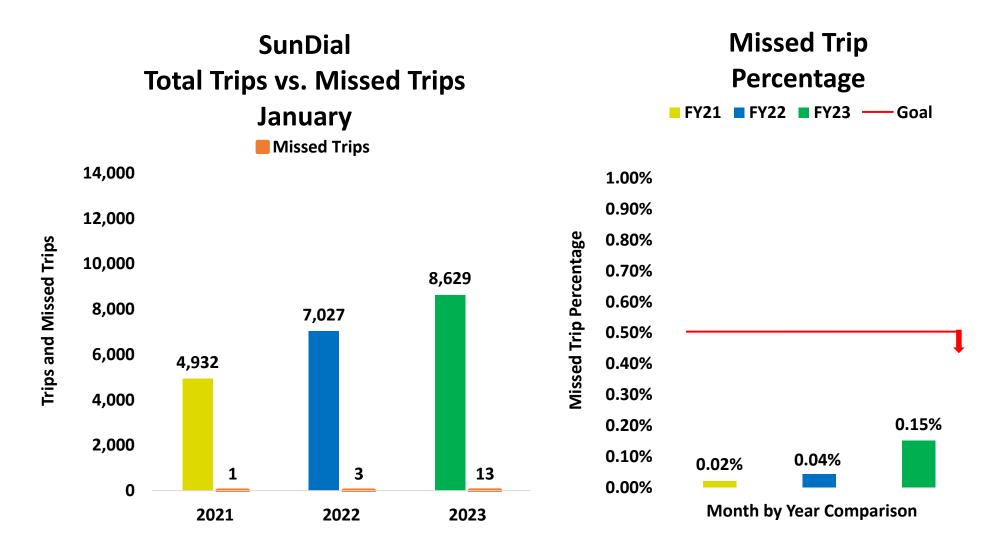
Early Departure Definition: When a bus leaves a time point ahead of the scheduled departure time. Goal: To reduce early departures to 0%.



Late Departure Definition: When a bus leaves a time point after the scheduled departure time and the route is running late with a departure greater than five (5) minutes.

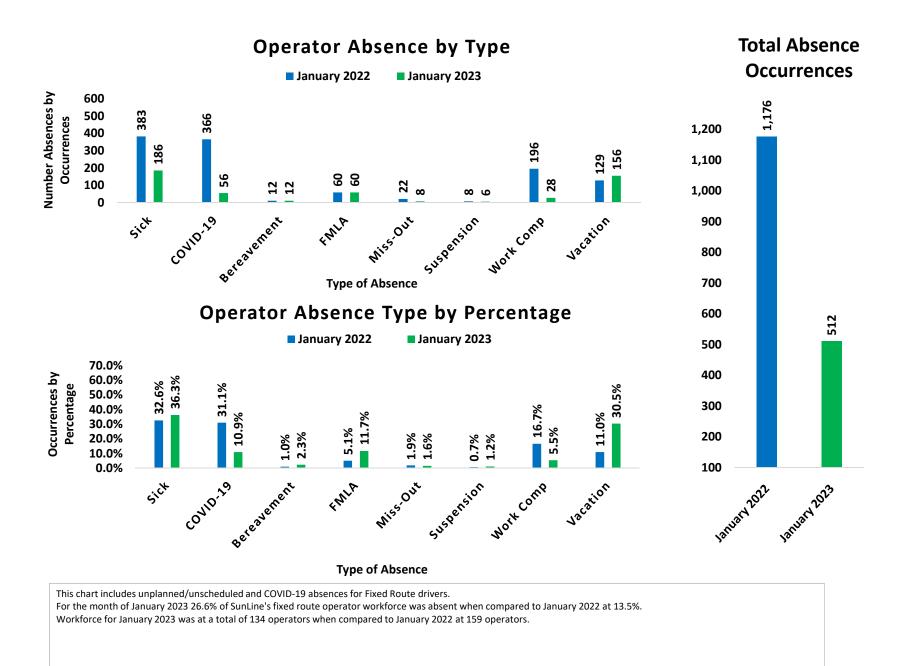
Goal: To ensure late departures remain below 15%.

Note: For the month of January, we did not meet the Agency's overall goal of 85% due to road closures/detours caused by construction, weather conditions, traffic, shortage of operators and events throughout the Coachella Valley.

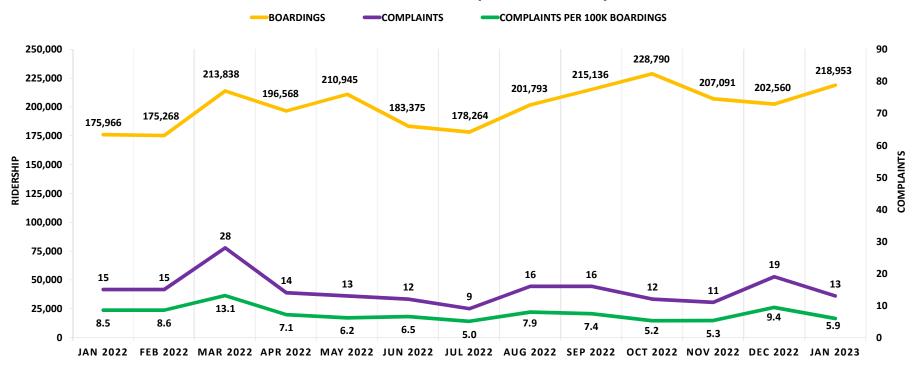


Missed Trip: A trip is considered missed by the Agency when the vehicle arrives outside of the pick-up window and the rider does not take the trip. Similarly, if a vehicle arrives before the beginning of the pick-up window and the rider does not board and the vehicle departs, it is a missed trip.

Goal for Missed Trips: 0.50% or below, which is the industry standard for missed trips.



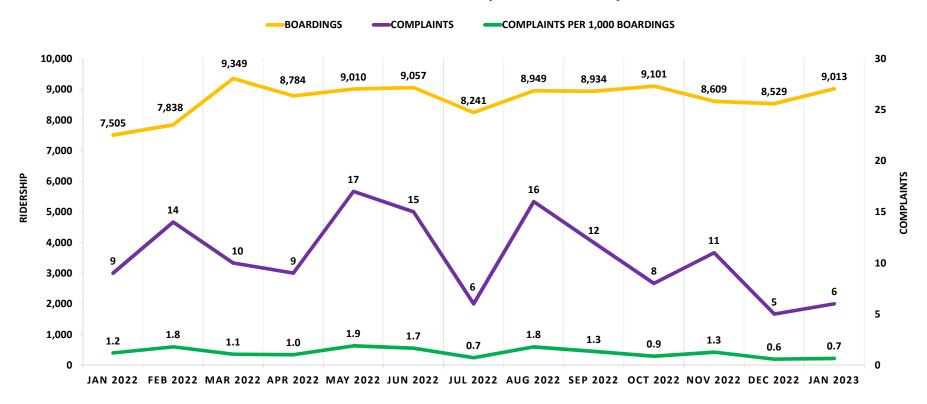
Fixed Route Customer Complaints January 2023



This chart represents the number of boardings and total valid complaints as well as the number of valid complaints per 100,000 boardings for the fixed route system.

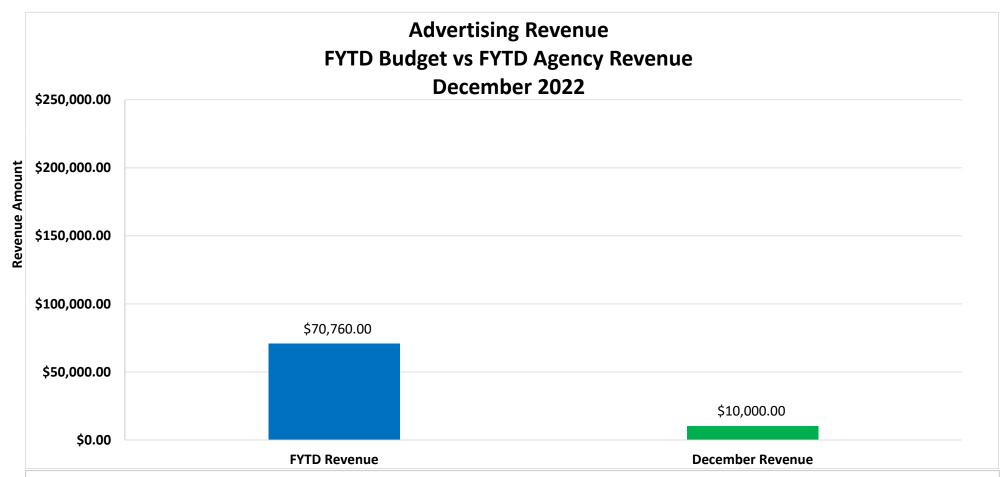
For the month of January, 99.99% of our total boardings did not receive a complaint.

Paratransit Customer Complaints January 2023



This chart represents the total number of boardings and valid complaints as well as the number of valid complaints per 1,000 boardings for the paratansit service.

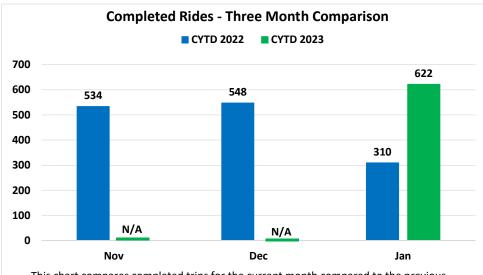
For the month of January, 99.93% of our total boardings did not receive a complaint.



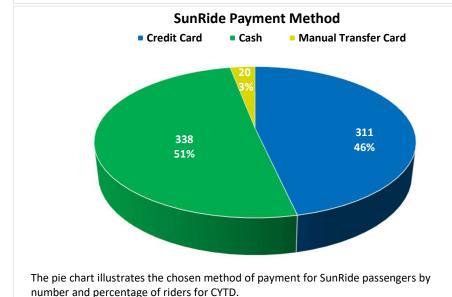
Advertising revenue tracks revenue of invoiced contracts for bus shelter and bus wrap advertising. The graph tracks FYTD revenue accrued with the monthly revenue accrued. The annual budget amount for FY23 is \$250,000 (advertising revenues follow Finance Department reporting from the previous two (2) months).

SunRide System-Wide Metrics CYTD 2023

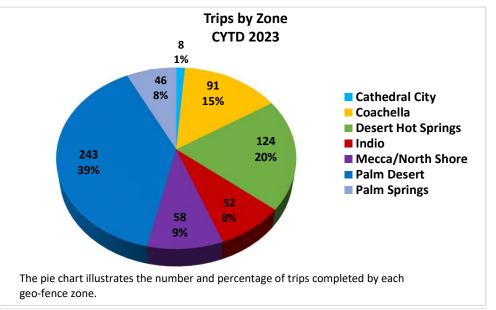
Total Completed Trips: 622



This chart compares completed trips for the current month compared to the previous three (3) months.



Total Number of Passengers: 669

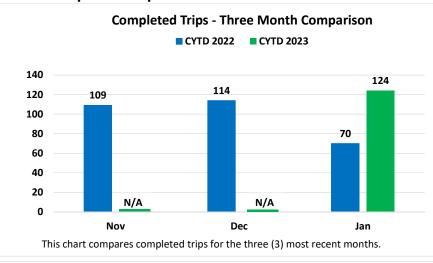




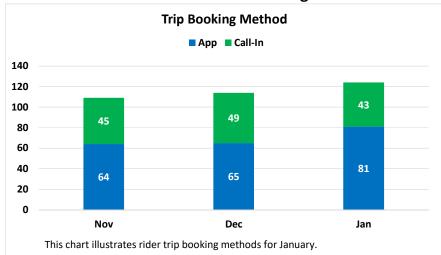


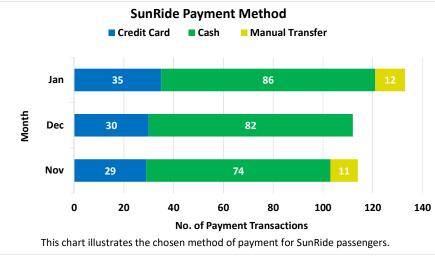
Desert Hot Springs/Desert Edge Geo-Fence Metrics CYTD 2023

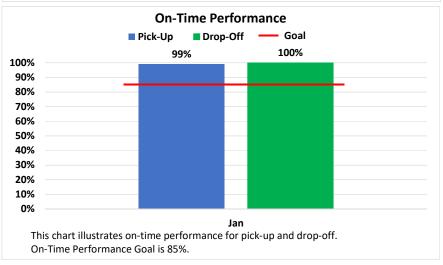
Total Completed Trips: 124













Percentage of Trips as Ridesharing: Nine (9) percent

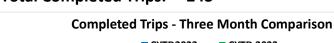
Customer Satisfaction Rating Avg. rider trip rating 4.7

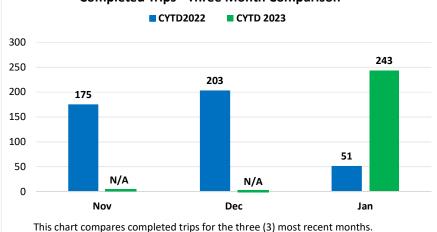
Goal: 4.5



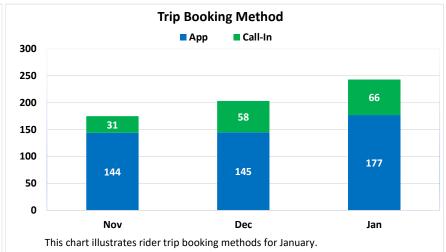
Palm Desert Geo-Fence Metrics CYTD 2023

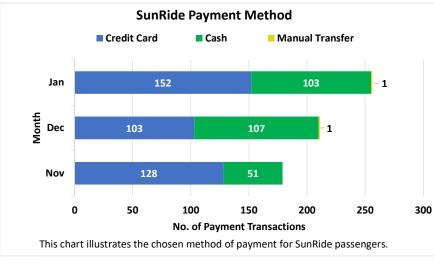
Total Completed Trips: 243





Total Number of Passengers: 256





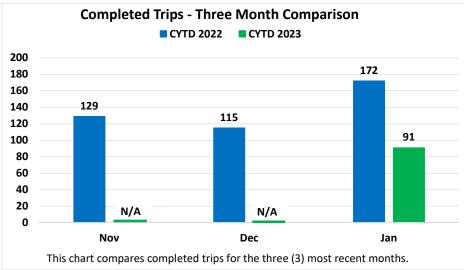


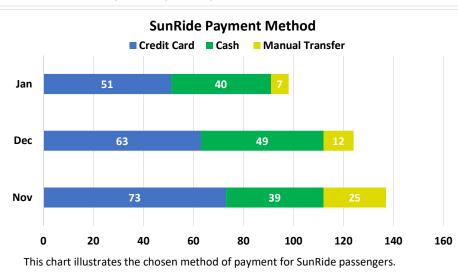
Percentage of Trips as Ridesharing: 38%

Customer Satisfaction Rating Avg. rider trip rating: 5.0 Goal: 4.5 EXCEEDS GOAL!

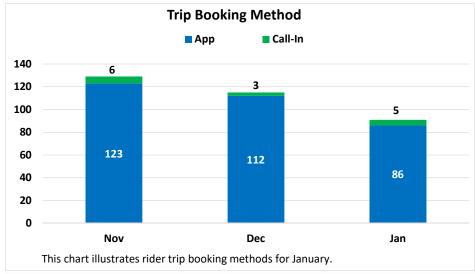
Coachella Geo-Fence Metrics CYTD 2023

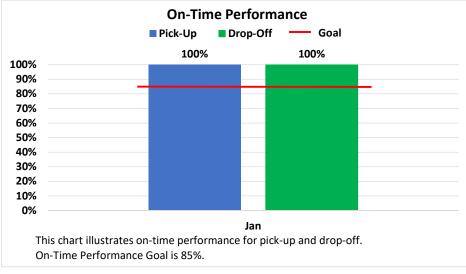
Total Completed Trips: 91





Total Number of Passengers: 98







Percentage of Trips as Ridesharing: Seven (7) percent

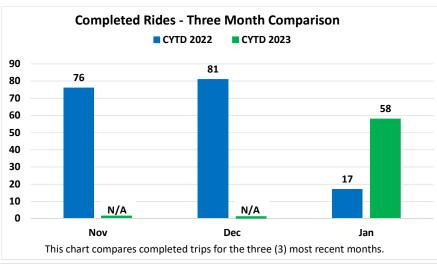
Customer Satisfaction Rating Avg. rider trip rating: 5.0 Goal: 4.5

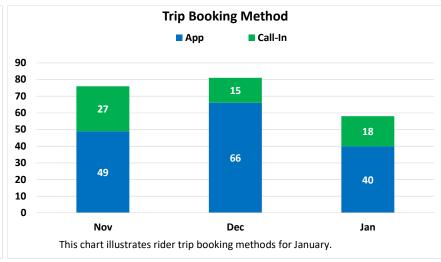
EXCEEDS GOAL!

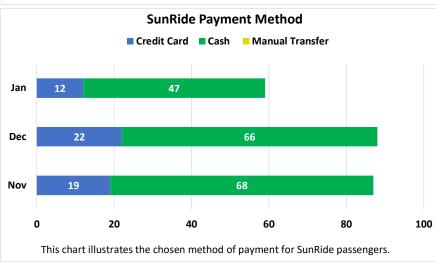
Mecca/North Shore Geo-Fence Metrics CYTD 2023

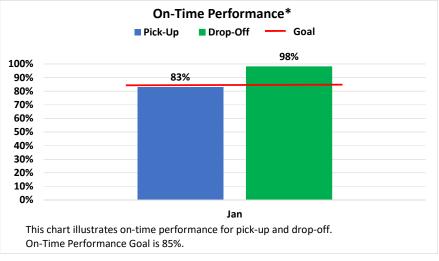
Total Completed Trips: 58

Total Number of Passengers: 59











Percentage of Trips as Ridesharing: Three (3) percent

Customer Satisfaction RatingAvg. rider trip rating: 5.0
Goal: 4.5



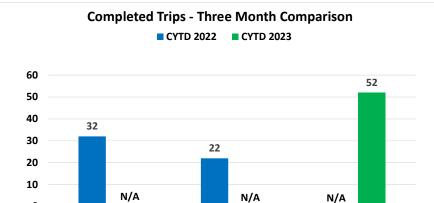
^{*}Note: On-time performance for pick-ups was impacted by a regular rider who picked up at one end of the geo-fence and traveled to the far end of the geo-fence. The algorithm was adjusted and on-time performance has improved.

Indio Geo-Fence Metrics CYTD 2023

Total Completed Trips: 52

Nov


0



Dec

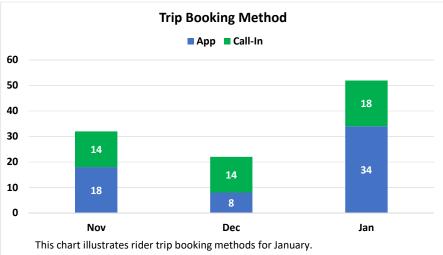
Jan

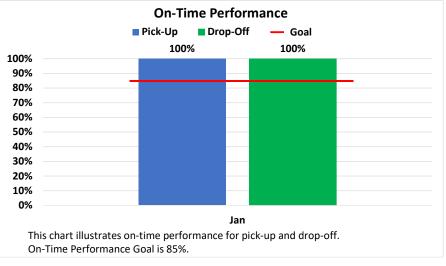
This chart compares completed trips for the three (3) most recent months.



Percentage of Trips as Ridesharing: Zero (0) percent

Total Number of Passengers: 59



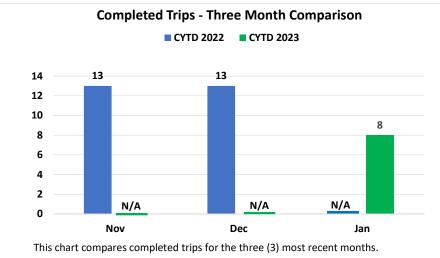



Customer Satisfaction Rating Avg. rider trip rating 5.0 Goal: 4.5



Cathedral City Geo-Fence Metrics CYTD 2023



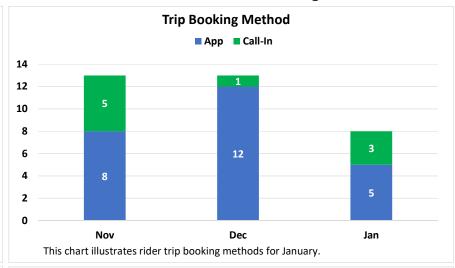






Percentage of Trips as Ridesharing: 25%

Total Number of Passengers: 8





Customer Satisfaction Rating Avg. rider trip rating 5.0

Goal: 4.5




Palm Springs Geo-Fence Metrics CYTD 2023

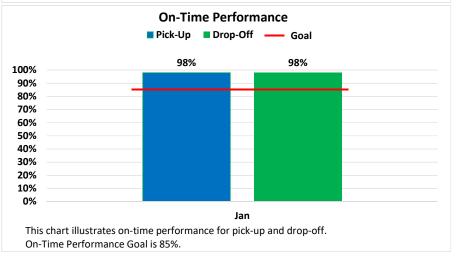












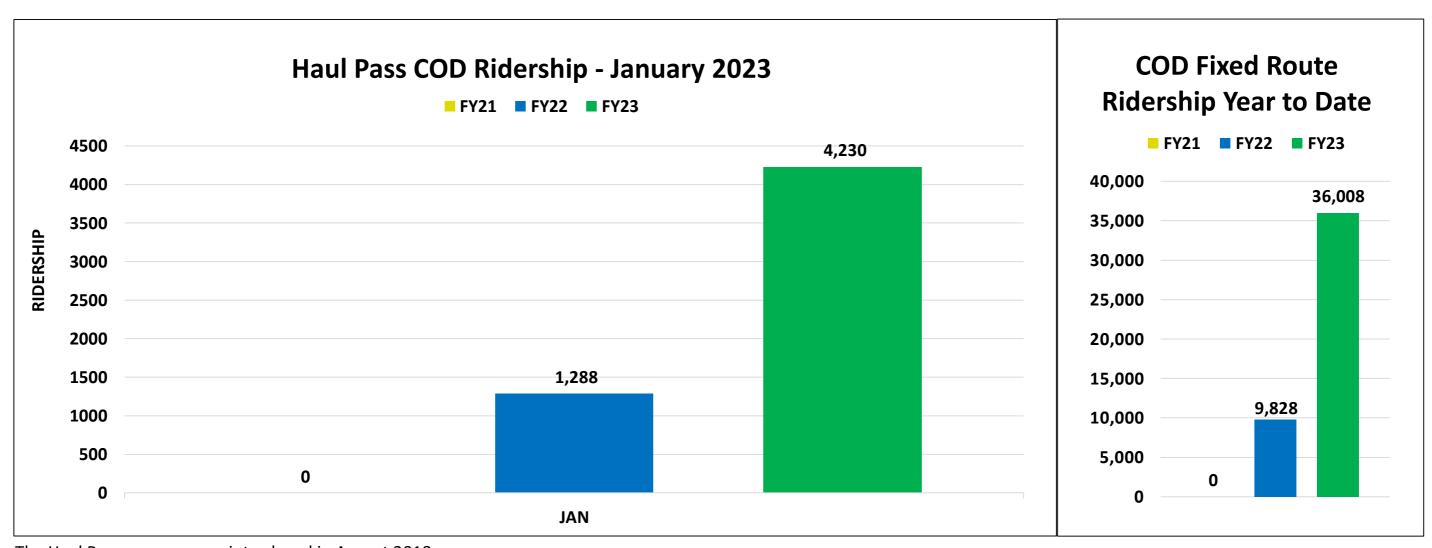


Percentage of Trips as Ridesharing: Zero (0) percent

Customer Satisfaction Rating Avg. rider trip rating 5.0

Goal: 4.5



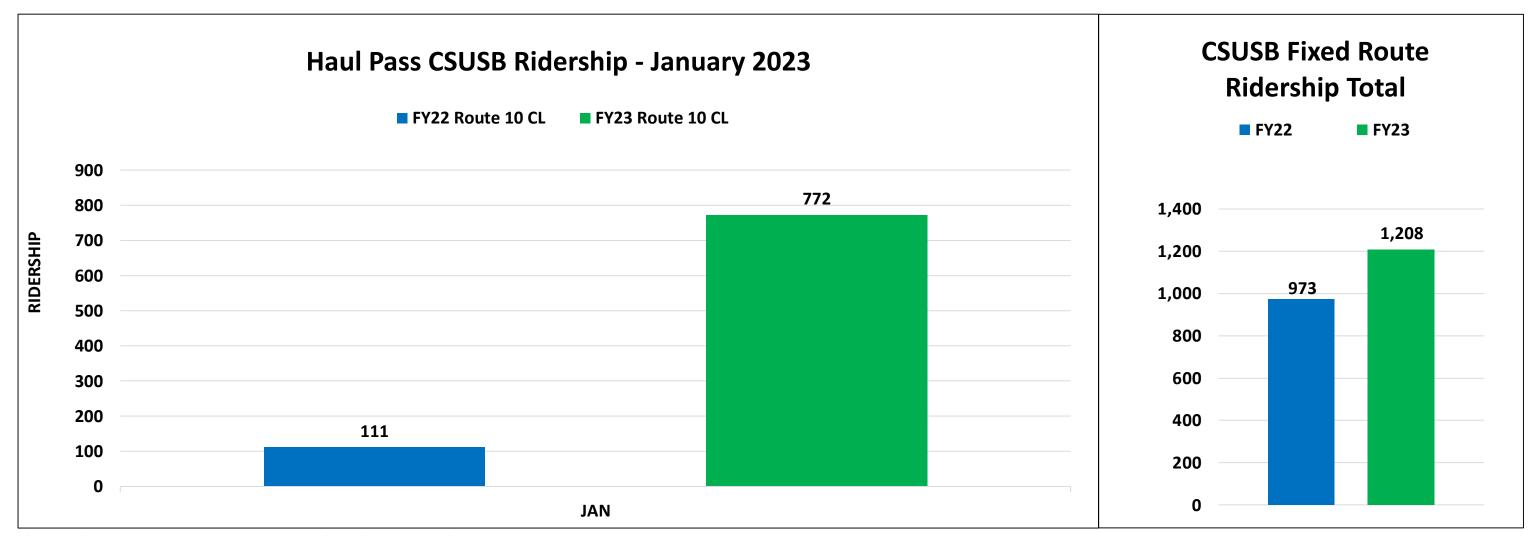


The Haul Pass program was introduced in August 2018.

This chart represents monthly ridership on the Haul Pass COD.

Haul Pass COD contributed with 4,230 rides from 330 unique riders.

January 2021 has zero (0) ridership data due to SunLine not collecting fares until May 2021.

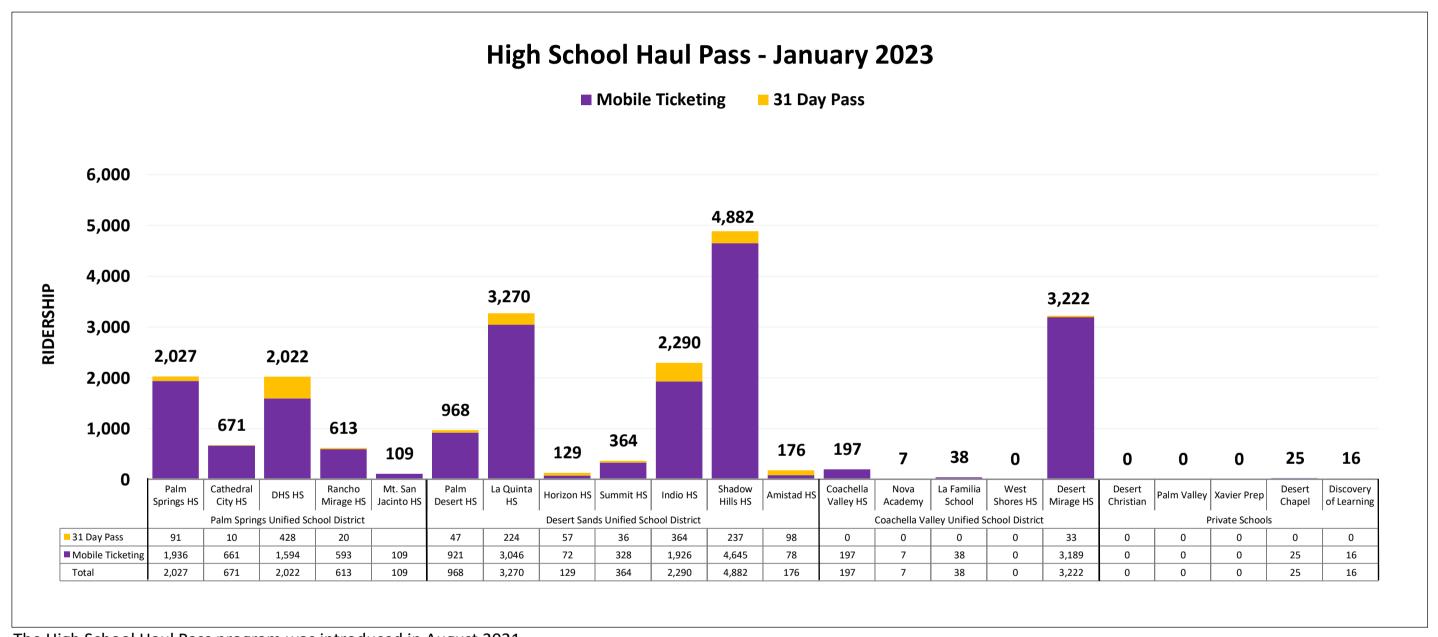


The Haul Pass CSUSB program was introduced in September 2019.

This chart represents monthly ridership on the Haul Pass CSUSB.

CSUSB contributed 886 rides from 183 unique users. From that total 772 rides were used on Route 10, and 114 rides on the fixed route system. In May 2021, SunLine resumed fare collection.

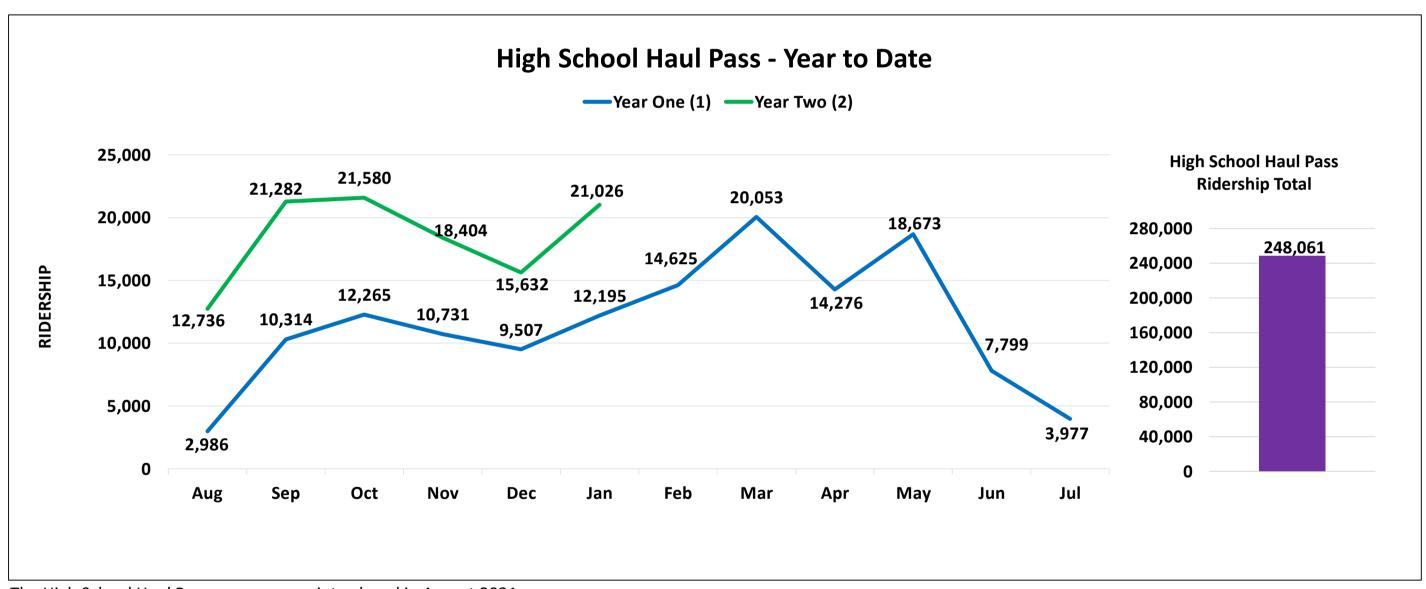
FY 21 Route 10 CL has zero (0) data due to Route 10 starting service on July 12, 2021.



The High School Haul Pass program was introduced in August 2021.

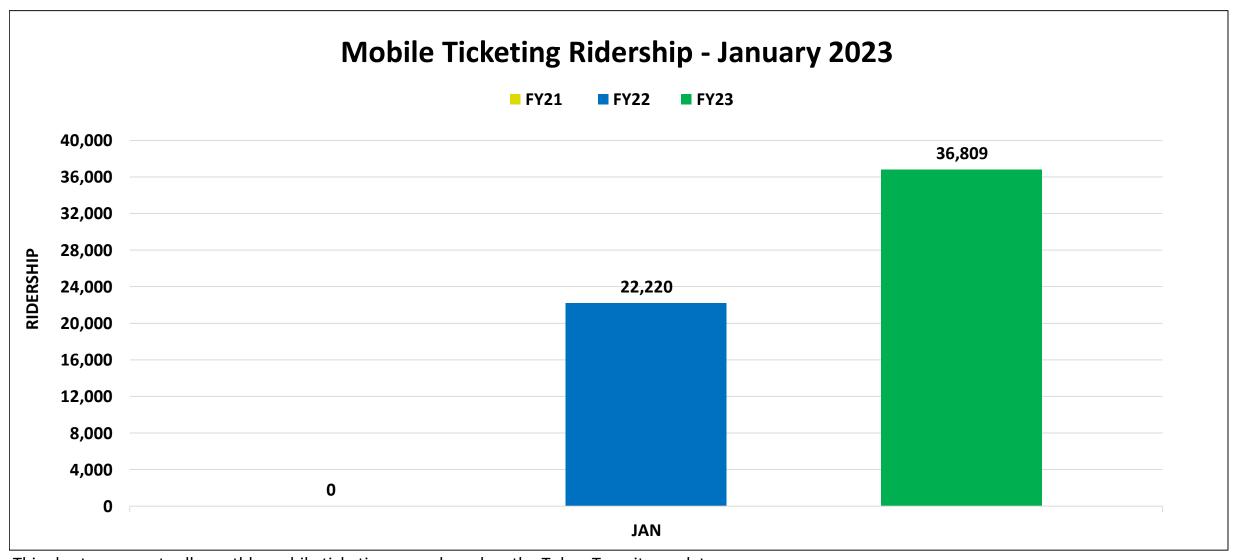
This chart represents monthly ridership by school for the High School Haul Pass.

The total active users as of January 2023 are 3,210 using the High School Haul Pass.



The High School Haul Pass program was introduced in August 2021.

This chart represents monthly ridership comparison for the High School Haul Pass.



This chart represents all monthly mobile ticketing usage based on the Token Transit app data.

The total for January 2023 includes 180 paratransit mobile tickets. A total of 2,105 unique users used mobile ticketing in the month of January 2023. January 2021 has zero (0) ticket usage due to SunLine not collecting fares until May 2021.

SunLine Transit Agency

CONSENT CALENDAR

DATE: February 22, 2023 RECEIVE & FILE

TO: Finance/Audit Committee

Board of Directors

RE: Board Member Attendance for January 2023

Summary:

The attached report summarizes the Board of Directors' attendance for fiscal year to date January 2023.

Recommendation:

Receive and file.

| FY 22/23 | | Board Member Matrix Attendance | | | | | | | | | | | | |
|---------------------|-----|--------------------------------|-----|-----|-----|-----|-----|-----|-----|-----|-----|-----|-------------------|-------------------|
| | Jul | Aug | Sep | Oct | Nov | Dec | Jan | Feb | Mar | Apr | May | Jun | Total Meetings | Total Attended |
| Desert Hot Springs | X | | Χ | Χ | | X | Χ | | | | | | 10 | 5 |
| Palm Desert | X | | Χ | X | | Χ | Χ | | | | | | 10 | 5 |
| Palm Springs | X | | Χ | Χ | | | Χ | | | | | | 10 | 4 |
| Cathedral City | X | | Χ | Χ | | Χ | Χ | | | | | | 10 | 5 |
| Rancho Mirage | X | | Χ | | | Χ | Χ | | | | | | 10 | 4 |
| Indian Wells | X | | Χ | X | | | Χ | | | | | | 10 | 4 |
| La Quinta | X | | Χ | X | | Χ | Χ | | | | | | 10 | 5 |
| Indio | X | | Χ | X | | Χ | X | | | | | | 10 | 5 |
| Coachella | X | | | Х | | Χ | Χ | | | | | | 10 | 4 |
| County of Riverside | Х | | Χ | Χ | | Χ | Χ | | | | | | 10 | 5 |

X - ATTENDED (Primary/Alternate)

DARK -

SunLine Services Group

CONSENT CALENDAR

DATE: February 22, 2023 RECEIVE & FILE

TO: Taxi Committee

Board of Directors

RE: Checks \$1,000 and Over Report for December 2022

Summary:

This report lists all of the checks processed at the Agency with a value of over \$1,000 for a given month.

Recommendation:

Receive and file.

SunLine Regulatory Administration Checks \$1,000 and Over December 2022

| Vendor Filed As Name SUNLINE TRANSIT AGENCY SUNLINE TRANSIT AGENCY BURKE, WILLIAMS & SORENSEN, LLP | Description Payroll Liabilities 12/23/2022 Payroll Liabilities 12/09/2022 Legal Service | Check # 91140 91136 91131 | Payment Date 12/29/2022 12/15/2022 12/15/2022 | Payment Amount 2,290.64 2,100.10 1,911.00 |
|---|---|---------------------------|--|--|
| Total Checks Over \$1,000 Total Checks Under \$1,000 Total Checks | \$6,301.74 \$1,617.77 \$7,919.51 | | | |

SunLine Services Group

CONSENT CALENDAR

DATE: February 22, 2023 RECEIVE & FILE

TO: Taxi Committee

Board of Directors

RE: Monthly Budget Variance Report for December 2022

Summary:

The budget variance report compares revenues and expenses to the respective line item budgets. The report identifies current monthly revenues and expenses as well as fiscal year to date (FYTD) values. The budgetary figures are represented as a straight line budget. Accordingly, the current monthly budget values are calculated by taking 1/12th of the annual budget. The FYTD budget values for the month of December 2022 are equal to 6/12^{ths} of the yearly budget.

Year to Date Summary

- As of December 31, 2022, the organization's revenues are \$16,687 or 17.83% above the FYTD budget.
- As of December 31, 2022, expenditures are \$22,596 or 24.14% below the FYTD budget.
- The net FYTD operating gain (loss) after expenses is \$39,283.

Recommendation:

Receive and file.

SunLine Regulatory Administration Budget Variance Report December 2022

| | | | Current Month | 1 | | Year to Date | | | | |
|---|----------------------|----------|---------------|------------------------|-------------|---------------------|------------------------|-------------------------|--|--|
| Description | FY23 Total Budget | Actual | Budget | Positive (Negative) | FYTD Actual | FY23 FYTD Budget | Positive (Negative) | Percentage Remaining | | |
| Revenues: | | • | | | | | | | | |
| Revenue Fines | 1,500 | 250 | 125 | 125 | 3,275 | 750 | 2,525 | -118.3% | | |
| New Driver Permit Revenue | 750 | 150 | 63 | 88 | 1,125 | 375 | 750 | -50.0% | | |
| Taxi Business Permit | 96,000 | 8,865 | 8,000 | 865 | 48,301 | 48,000 | 301 | 49.7% | | |
| Driver Transfer Revenue | 250 | 75 | 21 | 54 | 100 | 125 | (25) | 60.0% | | |
| Driver Renewal Revenue | 1,500 | 125 | 125 | - | 1,100 | 750 | 350 | 26.7% | | |
| Driver Permit Reinstatement/Replacement | 50 | - | 4 | (4) | - | 25 | (25) | 100.0% | | |
| Vehicle Permit Revenue | 85,000 | 9,116 | 7,083 | 2,033 | 56,386 | 42,500 | 13,886 | 33.7% | | |
| Other Revenue | 650 | - | 54 | (54) | - | 325 | (325) | 100.0% | | |
| Operator Application Fee | 1,500 | - | 125 | (125) | - | 750 | (750) | 100.0% | | |
| Total Revenue | 187,200 | 18,581 | 15,600 | 2,981 | 110,287 | 93,600 | 16,687 | 17.8% | | |
| Expenses: | | • | | _ | | | | _ | | |
| Salaries and Wages | 89,364 | 4,603 | 7,447 | 2,844 | 25,222 | 44,682 | 19,460 | 71.8% | | |
| Fringe Benefits | 32,076 | 2,621 | 2,673 | 52 | 6,795 | 16,038 | 9,243 | 78.8% | | |
| Services | 27,015 | 259 | 2,251 | 1,992 | 21,823 | 13,508 | (8,315) | 19.2% | | |
| Supplies and Materials | 4,193 | 1,677 | 349 | (1,328) | 10,402 | 2,097 | (8,306) | -148.1% | | |
| Utilities | 5,622 | 469 | 469 | - | 2,811 | 2,811 | - | 50.0% | | |
| Casualty and Liability | 5,589 | 466 | 466 | - | 2,795 | 2,795 | - | 50.0% | | |
| Taxes and Fees | 100 | - | 8 | 8 | - | 50 | 50 | 100.0% | | |
| Miscellaneous | 23,241 | 587 | 1,937 | 1,350 | 1,156 | 11,621 | 10,464 | 95.0% | | |
| Total Expenses | 187,200 | 10,681 | 15,600 | 4,919 | 71,004 | 93,600 | 22,596 | 24.1% | | |
| Total Operating Surplus (Deficit) | \$ - | \$ 7,899 | | | \$ 39,283 | : | | | | |

Budget Variance Analysis - SunLine Regulatory Administration

Revenue

- The positive variance in revenue is largely due to an increase in Vehicle Permit Revenue.
- The negative variance in taxi trips is largely due to the seasonal decline during the summer months and the visitors who were still unable to go home last year due to COVID-19 restrictions who have since returned home.
- As of FYTD23, there is a decrease of 12,796 taxi trips compared to FYTD22.

Taxi Trips

| | FY22-December | FY23-December | Variance | %∆ |
|-------|---------------|---------------|----------|--------|
| Trips | 12,187 | 10,948 | (1,239) | -10.2% |

| Taxi Trips | | | | | | |
|------------|-----------|-----------|----------|--------|--|--|
| | FYTD-FY22 | FYTD-FY23 | Variance | %∆ | | |
| Trips | 69,068 | 56,272 | (12,796) | -18.5% | | |

Salaries and Wages

• The favorable amount in salary and wage expenses is attributed to a vacant position.

Fringe Benefits

• The favorable amount in fringe benefit expenses is attributed to a vacant position.

Services

• The unfavorable variance in services is due to temporary help.

Supplies and Materials

• The unfavorable variance in supplies and materials is due to the cost of CNG fuel related to higher than anticipated use of CNG vehicle

Utilities

• Utility expenses are within an acceptable range of the budget.

Casualty and Liability

• Casualty and liability expenses are within an acceptable range of the budget.

Taxes and Fees

• The favorable variance in taxes and fees is due to timing of expenses.

Miscellaneous

• The favorable variance in miscellaneous is due to timing of expenses for training which have not yet occurred.

SunLine Services Group

CONSENT CALENDAR

DATE: February 22, 2023 RECEIVE & FILE

TO: Taxi Committee

Board of Directors

RE: Taxi Trip Data – January 2023

Summary:

The attached charts summarize the total number of taxi trips generated in the Coachella Valley for the previous three (3) month period and total taxi trips for the current fiscal year to date (FYTD) compared to the last two (2) fiscal years.

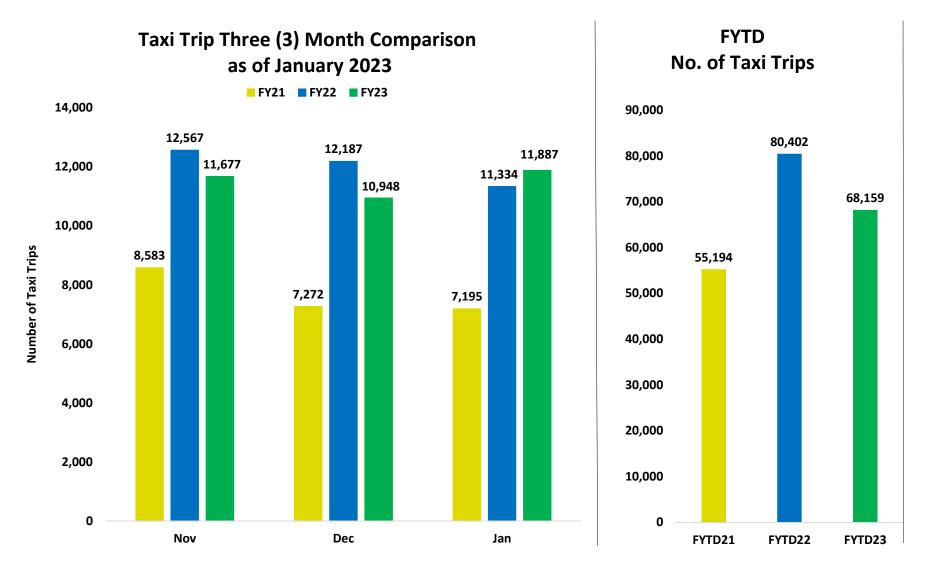
For the month of January, there were 553 more taxi trips in January 2023 serviced by two (2) more cabs compared to January 2022 (69 cabs in 2023 compared to 67 cabs in 2022).

The increase in trips for January 2023 is attributed to increased seasonal visitors.

There were 12,243 fewer taxi trips for FYTD23 compared to FYTD22.

Recommendation:

Receive and file.



This chart compares the three (3) most recent months and measures the total number of taxi trips taken year to date for FY21, FY22 and FY23.

SunLine Transit Agency

DATE: February 22, 2023 INFORMATION

TO: Board of Directors

FROM: Bryan Valenzuela, Deputy Chief Safety Officer

RE: Enhanced Security Guard Services

Background

On May 25, 2022, the Board of Directors approved a one (1) year security guard services contract, with four (4) one (1) year option years with United Security Services, now known as TruGuard Security.

The Uniform Crime Reporting (UCR) published recent statistics illustrating how the number of crimes reported to the Riverside County Sheriff's Office has been its highest since 2011. There has also been an increase in the unhoused and transient population occupying the vacant property lot east of SunLine. On October 30, 2022, SunLine requested enhanced security services from TruGuard in an effort to deter crime due to the Agency's increased vehicle and property assets and ensure employee safety. This request included an additional security guard to monitor our bus gate as well as a request for the security guards to be armed.

There are many enhanced security services that have proven to be beneficial to SunLine. Some of these benefits include; crime deterrence, roving security, immediate response, a sense of security, and communication.

SunLine has evaluated security services provided at other local facilities and with the agency resuming in-person Board meetings in March of 2023, SunLine will also be providing additional armed security guards during Board meetings to provide additional security measures for staff onsite and to the public who are participating during the inperson Board meetings.