



SunLine Transit Agency/ SunLine Services Group September 25, 2024 12:00 p.m.

Joint Regular Meeting of the SunLine Transit Agency & SunLine Services Group Board of Directors Regular Board of Directors Meeting

Board Room 32-505 Harry Oliver Trail Thousand Palms, CA 92276

NOTICE TO THE PUBLIC

SunLine has discontinued its COVID-19 Emergency Declaration and has returned its Board and Board Committee meetings to live and in-person attendance at the location noted above. These meetings are no longer available for viewing, attendance, or comment by two-way audiovisual platform, two-way telephonic service, webcasting, or streaming video broadcast. SunLine may prepare audio or video recordings of Board meetings. In accordance with the Brown Act and California Public Records Act, these recordings are subject to public inspection for a period of thirty (30) days after the meeting.

In compliance with the Brown Act, agenda materials distributed to the Board 72 hours or less prior to the meeting, which are public records relating to open-session agenda items, will be available for inspection by members of the public prior to or at the meeting at SunLine Transit Agency's Administration Building, 32505 Harry Oliver Trail, Thousand Palms, CA 92276 and on the Agency's website, www.sunline.org.

In compliance with the Americans with Disabilities Act, Government Code Section 54954.2, and the Federal Transit Administration Title VI, please contact the Clerk of the Board at (760) 343-3456 if special assistance is needed to participate in a Board meeting, including accessibility and translation services. Notification of at least 72 hours prior to the meeting time will assist staff in assuring reasonable arrangements can be made to provide assistance at the meeting.

ITEM

RECOMMENDATION

- 1. CALL TO ORDER
- 2. FLAG SALUTE
- 3. ROLL CALL

SUNLINE TRANSIT AGENCY/ SUNLINE SERVICES GROUP BOARD OF DIRECTORS MEETING SEPTEMBER 25, 2024

PAGE 2

<u>ITEM</u> <u>RECOMMENDATION</u>

4. PRESENTATIONS

a) Fixed Route Service Status Report

(Staff: Paul Mattern, Chief Planning Officer) (PAGE 5-22)

5. FINALIZATION OF AGENDA

6. APPROVAL OF MINUTES

APPROVE

a) July 24, 2024 Joint Board Meeting

(PAGE 23-27)

7. PUBLIC COMMENTS

RECEIVE COMMENTS

NON AGENDA ITEMS

Members of the public may address the Board regarding any item within the subject matter jurisdiction of the Board; however, no action may be taken on off-agenda items unless authorized. Comments shall be limited to matters not listed on the agenda. Members of the public may comment on any matter listed on the agenda at the time that the Board considers that matter. Each person's presentation is limited to a maximum of three (3) minutes.

8. BOARD MEMBER COMMENTS

RECEIVE COMMENTS

9. CONSENT CALENDAR

All items on the Consent Calendar will be approved by one motion, and there will be no discussion of individual items unless a Board Member requests a specific item be pulled from the calendar for separate discussion. The public may comment on any item.

	RECEIVE & FILE
9a) Checks \$1,000 and Over Report for June and July 2024	(PAGE 28-35)
9b) Credit Card Statement for June and July 2024	(PAGE 36-56)
9c) Monthly Budget Variance Report for June and July 2024	(PAGE 57-65)
9d) Contracts Signed in Excess of \$25,000 for June and July 2024	(PAGE 66-67)
9e) Union & Non-Union Pension Investment Asset	(PAGE 68-90)
Summary June and July 2024	
9f) Ridership Report for July 2024	(PAGE 91-94)
9g) SunDial Operational Notes for July 2024	(PAGE 95-97)
9h) Metrics for July 2024	(PAGE 98-122)
9i) Board Member Attendance for July 2024	(PAGE 123-124)
9j) SSG/SRA Checks \$1,000 and Over Report for	(PAGE 125-127)
June and July 2024	

SUNLINE TRANSIT AGENCY/
SUNLINE SERVICES GROUP
BOARD OF DIRECTORS MEETING
SEPTEMBER 25, 2024

PAGE 3

9k) SSG Monthly Budget Variance Report for
June and July 2024

9l) Taxi Trip Data – July 2024

RECOMMENDATION

(PAGE 128-132)

(PAGE 133-134)

10. AWARD OF CONTRACT FOR ACTUARIAL SERVICES
 (Lynn Mallotto, Chair of Finance/Audit Committee;
 Staff: Luis Garcia, Chief Financial Officer)

APPROVE
(PAGE 135-138)

11. LEGISLATIVE UPDATE
(Staff: Edith Hernandez, Clerk of the Board/Director of Legislative Affairs)

INFORMATION (PAGE 139-140)

12. CEO/GENERAL MANAGER'S REPORT

13. CLOSED SESSION

a) CONFERENCE WITH LEGAL COUNSEL – EXISTING LITIGATION

Pursuant to Government Code Section 54956.9(d)(1) Boudagian v. SunLine Transit Agency

b) CONFERENCE WITH LEGAL COUNSEL – ANTICIPATED LITIGATION Initiation of litigation purposes to Covernment Code section 54056 0(d)(4)

Initiation of litigation pursuant to Government Code section 54956.9(d)(4) Number of matters: One (1).

14. NEXT MEETING DATE

October 23, 2024 at 12 p.m. Board Room 32-505 Harry Oliver Trail Thousand Palms, CA 92276

15. ADJOURN

YSTEM MAP - MAPA DEL SISTEMA Effective: September 1, 2024 - Efectivo: 1 de septiembre de 2024 Route/Ruta 1WV | Palm Desert Mall - Via Hwy 111 - Palm Springs Route/Ruta 1EV | Coachella - Via Hwy 111 - Palm Desert Mall DESERT EDGE Route/Ruta 2 | Desert Hot Springs - Palm Springs - Cathedral City Route/Ruta 3 | Desert Edge - Desert Hot Springs Route/Ruta 4 | Palm Desert Mall - Palm Springs Route/Ruta 5 | Desert Hot Springs - CSUSB (PDC) - Palm Desert Mall Route/Ruta 6 | Coachella - Via Fred Waring - Palm Desert Mall Route/Ruta 7 | Bermuda Dunes - Indian Wells - La Quinta Route/Ruta 8 | North Indio - Coachella - Thermal/Mecca Route/Ruta 9 | North Shore - Mecca - Oasis Route/Ruta 10 | Indio - CSUSB (PDC) - CSUSB San Bernardino Transit Center (SBTC) / Metrolink Transfer Points/Puntos de Transferencia THOUSAND Routes at Transfer Points/Rutas en Puntos de Transferencia Transit Hub Map not to scale. See individual route maps for Microtransit Zones. Mapa no está a escala real. Ver mapas individuales para las zonas de viaje compartido. INDIO CATHEDRAL CITY RANCHO COACHELLA LA QUINTA **10** COMMUTER LINK INDIO - CSUSB (PDC) - THOUSAND PALMS TRANSIT HUB - BEAUMONT CSUSB - SAN BERNARDINO TRANSIT CENTER (SBTC)/METROLINK NORTH SAN THOUSAND PALMS PALM DESERT BEAUMONT **Sunline** INDIO TRANSIL AGENCY 760.343.3451 | SunLine.org





SunLine Service Change Dates

 Per our Collective Bargaining agreement with Amalgamated Transit Union Local 1277, we are required to have three (3) service changes per year. These changes go into effect, January, May, and September.

MEMORANDUM OF UNDERSTANDING

BETWEEN

SUNLINE TRANSIT AGENCY

AMALGAMATED TRANSIT UNION LOCAL 1277

April 1, 2022 through March 31, 2025







Service Change - Headways

Effective J	lanuar	17	2024
	diladi	, ,	2021

		Weekday	Saturday	Sunday
1WV	Palm Desert Mall - Palm Springs	30	30	30
1EV	Coachella - Palm Desert Mall	30	30	30
2	Desert Hot Springs - Palm Springs - Cathedral City	30	30	30
3	Desert Edge - Desert Hot Springs	30	60	60
4	Palm Desert Mall - Palm Springs	60	60	60
5	Desert Hot Springs - CSUSB Palm Desert -Palm Desert Mall	60	NS	NS
6	Coachella - Via Fred Waring - Palm Desert Mall	60	NS	NS
7	Bermuda Dunes - Indian Wells - La Quinta	45	90	90
8	North Indio - Coachella - Thermal/Mecca	60	60	60
9	North Shore - Mecca - Oasis	60	60	60
10	Indio - CSUSB-PDC - CSUSB - San Bernardino Transit Center (SBTC)/Metrolink	4 round trips	NS	NS

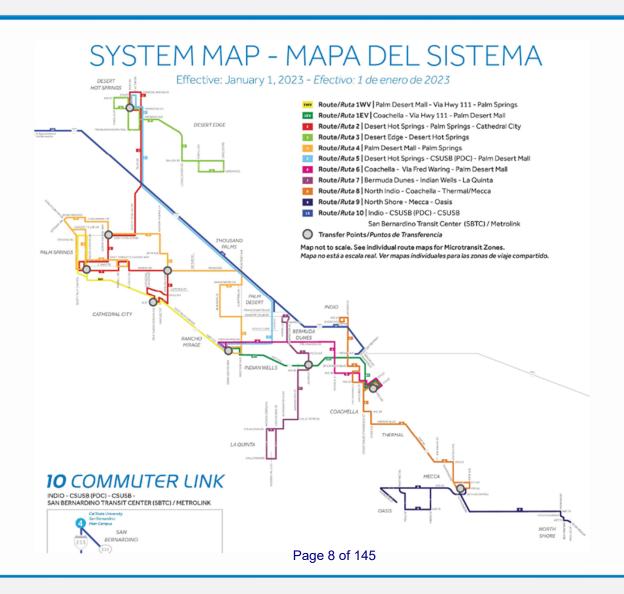
 No change to headways

 No increase to revenue hours that impact the budget

NS: No Service Page 7 of 145

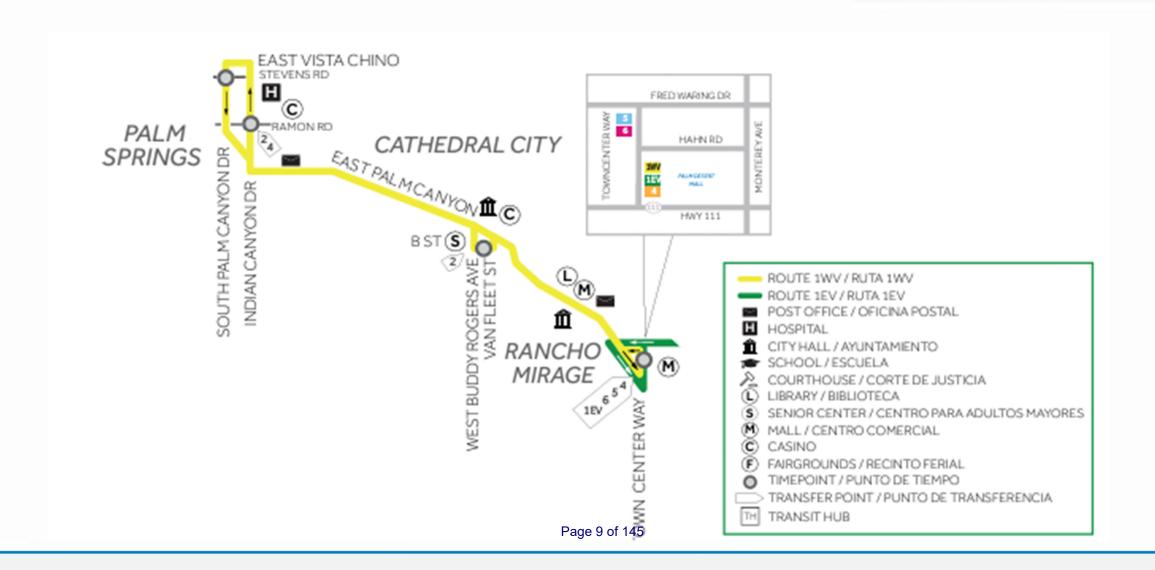


System Map



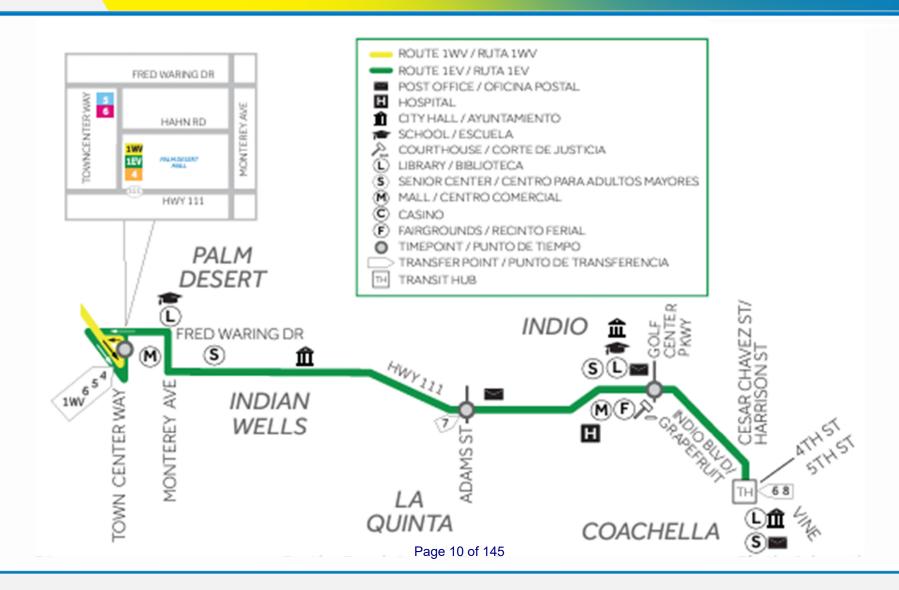


Route 1WV

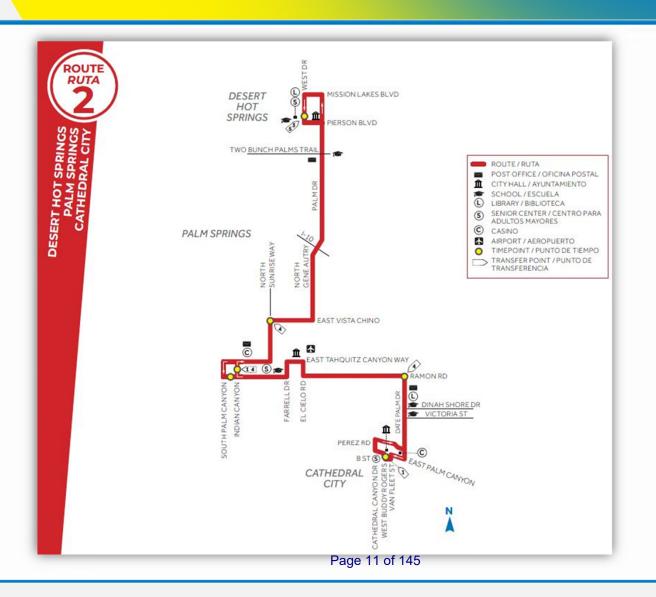




Route 1EV



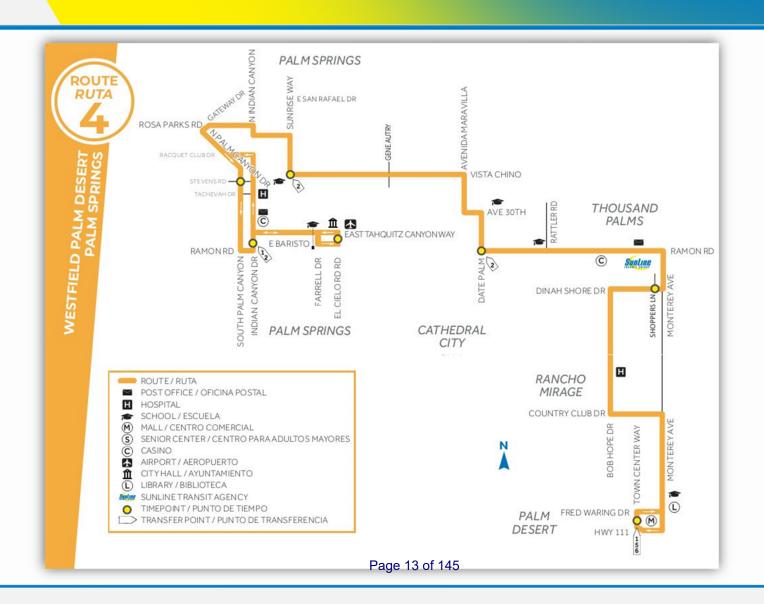




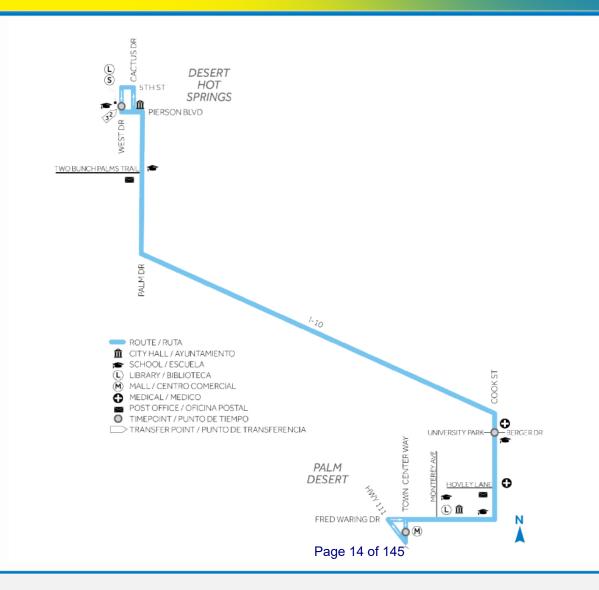




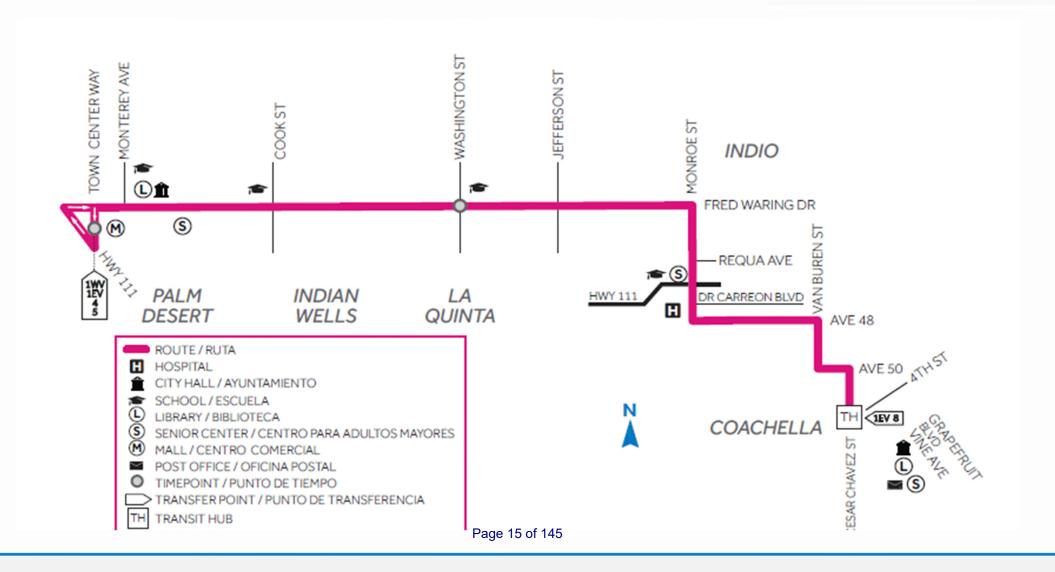




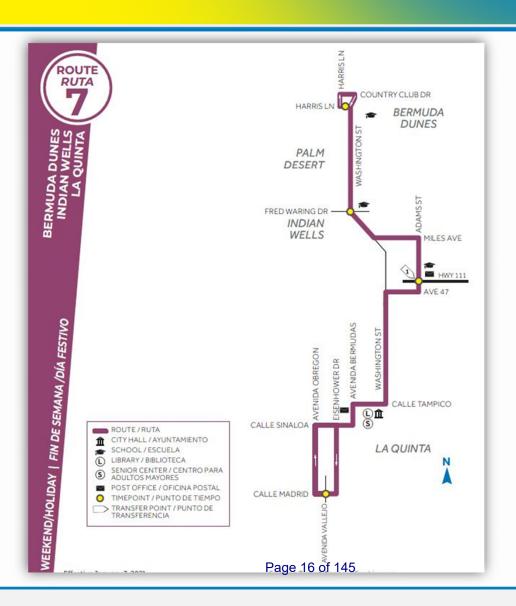




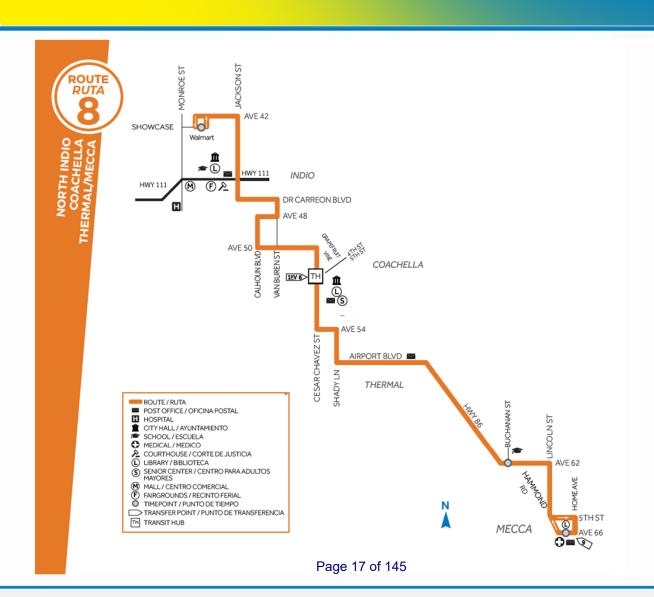








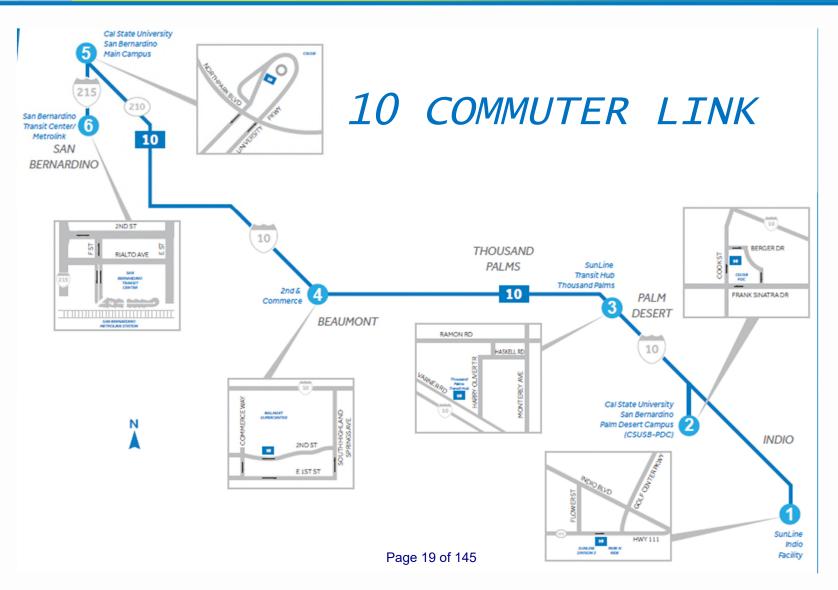














Implemented Changes



Service Changes Implemented September 1, 2024

- Coachella Hub (1,6,8)
- Thousand Palms Hub (10)
- Adjust Running Times
 - 1,2,3,4,5,7



Feedback

"SunLine kept their promise!!! We were told a couple years ago that this come to better our service."

"...The new location will make it easier to get to the Senior complex ... Excellent job team."

"I live next door & have been waiting anxiously for the grand opening...."

"This will make it so easy for the riders to get where they are going... Congratulations on the new hub."

"No more baker and potty breaks for us long haul passengers that go to Mecca/Thermal..."



Questions?

ITEM 6

MINUTES

Joint SunLine Transit Agency/SunLine Services Group Board of Directors Meeting July 24, 2024

A joint regular meeting of the SunLine Transit Agency and SunLine Services Group Board of Directors was held at 12:00 p.m. on Wednesday, July 24, 2024 in the Board Room at SunLine Transit Agency, 32-505 Harry Oliver Trail, Thousand Palms, CA 92276.

1. CALL TO ORDER

The meeting was called to order at 12:03 p.m. by Chairperson Ross.

2. FLAG SALUTE

Board Member Delgado led the pledge of allegiance.

3. ROLL CALL

Members Present:

Nancy Ross, Chair, SunLine Agency Board Member, City of Cathedral City Lynn Mallotto, Vice-Chair, SunLine Agency Board Member, City of Rancho Mirage

Russell Betts, SunLine Agency Board Member, City of Desert Hot Springs Lisa Middleton, SunLine Agency Board Member, City of Palm Springs Kathleen Kelly, SunLine Agency Board Member, City of Palm Desert John Peña, SunLine Agency Board Member, City of La Quinta Ty Peabody, SunLine Agency Board Member, City of Indian Wells Denise Delgado, SunLine Agency Board Member, City of Coachella Glenn Miller, SunLine Agency Board Member, City of Indio Supervisor V. Manuel Perez, SunLine Agency Board Member, County of Riverside*

*Joined the meeting after it was called to order.

4. PRESENTATIONS

a) Recognition

A gift was presented to Board Member Middleton in recognition of one (1) year of service as SunLine's Board Chairperson.

5. FINALIZATION OF AGENDA

No changes to the agenda.

6. APPROVAL OF MINUTES FOR THE JOINT STA/SSG June 26, 2024 BOARD MEETING

Board Member Betts moved to approve the minutes of the June 26, 2024 Joint STA/SSG Board meeting. The motion was seconded by Board Member Mallotto. The motion was approved by a unanimous vote of 9 yes; 0 no; 0 abstain.

7. PUBLIC COMMENTS

One (1) public comment was made by:

Robert McCormick

*Supervisor Perez joined the meeting at 12:09 pm.

8. BOARD MEMBER COMMENTS

Board Member comments were made by:

Board Member Betts, City of Desert Hot Springs

9. CONSENT CALENDAR

Board Member Betts moved to approve the consent calendar. The motion was seconded by Board Member Miller. The motion was approved by a unanimous vote of 10 yes; 0 no; 0 abstain.

10. AWARD OF CONTRACT FOR THIRD PARTY IT SERVICES

An oral report was provided by Ray Stevens, Deputy Chief of General Services. Finance/Audit Committee Chair Mallotto reported that this item was brought to the committee and they unanimously approved the item. SunLine Transit Agency Board Member Mallotto moved to approve the Award of Contract for Third Party IT Services. The motion was approved by a unanimous vote of 10 yes; 0 no; 0 abstain.

11. AWARD OF CONTRACT FOR TIRES AND TIRE SERVICES

Finance/Audit Committee Chair Mallotto reported that this item was brought to the committee and they unanimously approved the item. SunLine Transit Agency Board Member Mallotto moved to approve the Award of Contract for Tires and Tire Services. The motion was approved by a unanimous vote of 10 yes; 0 no; 0 abstain.

12. ADOPTION OF NEW SALARY RANGES AND SCHEDULE FOR UNREPRESENTED CLASSIFICATIONS PURSUANT TO COMPENSATION STUDY REPORT AND RECOMMENDATION

Finance/Audit Committee Chair Mallotto reported that this item was brought to the committee and they approved the item. SunLine Transit Agency Board Member Mallotto moved to approve the Adoption of New Salary Ranges and Schedule for Unrepresented Classifications Pursuant to Compensation Study Report and Recommendation. The motion was approved by a vote of 9 yes; 0 no; 1 (Board Member Miller) abstain.

13. REVISED DRUG & ALCOHOL POLICY NO. B-010394

Board Operations Committee Chair Miller reported that this item was brought to the committee and they unanimously approved the item. SunLine Transit Agency Board Member Miller moved to approve the Revised Drug & Alcohol Policy No. B-010394. The motion was approved by a unanimous vote of 10 yes; 0 no; 0 abstain.

14. REGULATION AND PROHIBITION OF PASSENGER CONDUCT ORDINANCE 2024-01

Board Operations Committee Chair Miller reported that this item was brought to the committee and they unanimously approved the item. SunLine Transit Agency Board Member Miller moved to approve the Regulation and Prohibition of Passenger Conduct Ordinance 2024-01. The motion was approved by a unanimous vote of 10 yes; 0 no; 0 abstain.

15. APPROVE DISADVANTAGED BUSINESS ENTERPRISE (DBE) PARTICIPATION GOAL AND DBE PROGRAM UPDATE

An oral report was provided by Tina Hamel, Chief Administrative Officer. Board Operations Committee Chair Miller reported that this item was brought to the committee and they unanimously approved the item. SunLine Transit Agency Board Member Miller moved to approve the Disadvantaged Business Enterprise (DBE) Participation Goal and DBE Program Update. The motion was approved by a unanimous vote of 10 yes; 0 no; 0 abstain.

16. LEGISLATIVE UPDATE

An oral report was provided by Edith Hernandez, Clerk of the Board/Director of Legislative Affairs on this information item.

Board Member comment was made by:

Chair Ross, City of Cathedral City

17. GENERAL COUNSEL'S REPORT

General Counsel, Catherine Groves, provided a brief oral report.

18. CEO/GENERAL MANAGER'S REPORT

CEO/General Manager, Mona Babauta, provided a brief oral update.

Board Member comment was made by:

Supervisor Perez, County of Riverside

19. CLOSED SESSION

a) <u>CONFERENCE WITH LEGAL COUNSEL – EXISTING LITIGATION</u>

Pursuant to Government Code section 54956.9(d)(1) One (1) matter:

PERB Case No. LA-CE-1536-M

a) There was no reportable action taken.

b) <u>CONFERENCE WITH LEGAL COUNSEL – EXISTING LITIGATION</u>

Pursuant to Government Code section 54956.9(d)(1) Five (5) matters:

Court of Appeal, Fourth Appellate District: Case No. E081735 Court of Appeal, Fourth Appellate District: Case No. E081740 Court of Appeal, Fourth Appellate District: Case No. E081741 Court of Appeal, Fourth Appellate District: Case No. E081746 Court of Appeal, Fourth Appellate District: Case No. E081749

b) There was no reportable action taken.

c) <u>CONFERENCE WITH LABOR NEGOTIATOR</u>

Pursuant to Government Code section 54957.6 Agency Designated Representative: Chair Nancy Ross Unrepresented Employee: CEO/General Manager

c) There was no reportable action taken.

20. RECONVENE TO OPEN SESSION AND REPORT OUT FROM CLOSED SESSION

See item 19.

21. CONSIDER COMPENSATION ADJUSTMENT AND AMENDMENT TO THE

CEO/GENERAL MANAGER EMPLOYMENT AGREEMENT

Chair Ross announced that in recognition of Ms. Babauta's excellent performance of the past year, through the demonstration of her ability to manage known, anticipated, and unanticipated events this year and through her hiring, and utilization of, a highly competent and professional staff, she was recommending that the Board approve a 5 percent salary increase, for a gross salary of \$319,042, effective as of July 25, 2024. The recommended amendment also (a) memorializes a non-discretionary 3% increase to the CEO/General Manager's base salary effective July 1, 2024 pursuant to Section 2.1.3 of her Employment Agreement, (b) includes a cross-reference to the recently revised Evaluation of the CEO/General Manager Policy, Policy No. B-070192; and (c) includes a change to the vacation leave benefits to provide that, effective July 25, 2024, Ms. Babauta shall receive an additional advanced bank of 240 hours of immediately available earned time off. Thereafter, she shall receive, at the beginning of each calendar year, an advanced bank of 320 hours of immediately available earned time off.

Staff provided the Board and meeting attendees with a copy of the draft First Amendment to the CEO/General Manager Employment Agreement.

A motion was made by Chair Ross, and seconded by Board Member Middleton, to approve the First Amendment to the CEO/General Manager Employment Agreement. The motion passed by the following vote:

Aves: Delgado, Mallotto, Middleton, Miller, Peabody, Peña, Ross

Noes: None

Absent: Betts, Kelly, Perez

22. NEXT MEETING DATE

September 25, 2024 at 12 p.m. Board Room 32-505 Harry Oliver Trail Thousand Palms, CA 92276

23. ADJOURN

The SunLine Services Group and SunLine Transit Agency meeting concurrently adjourned at 1:43 p.m.

Respectfully Submitted,

Edith Hernandez
Clerk of the Board/Director of
Legislative Affairs

SunLine Transit Agency

CONSENT CALENDAR

DATE: September 25, 2024 RECEIVE & FILE

TO: Finance/Audit Committee

Board of Directors

RE: Checks \$1,000 and Over Report June and July 2024

Summary:

The Checks \$1,000 and Over Report lists all of the checks processed at the Agency with a value of over \$1,000 for a given month.

• The table below identifies the checks \$50,000 and over in the month of June and July which required signature from the Chair or Vice Chair.

Vendor	Check #	Amount
Trapeze Software Group, Inc.	696558	\$181,200.00
Avail Technologies	696357	\$171,552.00
Dahl, Taylor and Associates, Inc.	696365	\$71,934.00
Center For Transportation & The Environment	696362	<i>\$50,224.38</i>
Three Peaks Corp	696778	\$456,861.93
New Flyer of America, Inc.	696700	\$268,915.16
Integrated Cryogenic Solutions LLC	696693	\$218,616.77
Yellow Cab of The Desert	696789	<i>\$55,546.33</i>
Hanson Bridgett LLP	696790	\$50,715.00

Recommendation:

Receive and file.

Vendor Filed As Name CALPERS	Description Group Health Premiums	Check # 696499	Payment Date 06/20/2024	Payment Amount 407,531.76
TRAPEZE SOFTWARE GROUP INC.	Computer/Network Software Agreement	696558	06/20/2024	181,200.00
AVAIL TECHNOLOGIES	Computer/Network Software Agreement	696357	06/05/2024	171,552.00
PERMA - INSURANCE	Insurance-General & Auto Liability	696539	06/20/2024	103,600.00
PERMA - INSURANCE	Liability Program 3rd of 7 Annual Installments	696457	06/12/2024	101,687.00
U.S. BANK INSTITUTIONAL TRUST-WESTERN	Pension Deposit	696620	06/25/2024	78,927.84
U.S. BANK INSTITUTIONAL TRUST-WESTERN	Pension Deposit	696473	06/12/2024	78,842.29
SO CAL GAS CO.	Utilities	696468	06/12/2024	76,000.21
DAHL, TAYLOR AND ASSOCIATES, INC.	WIP-Electric Meter Generator Testing- Project Acct #2313	696365	06/05/2024	71,934.00
IMPERIAL IRRIGATION DIST	Utilities	696442	06/12/2024	55,703.57
CENTER FOR TRANSPORTATION AND THE	WIP-Liquid Hydrogen Refueling- Project Acct#2211-02	696362	06/05/2024	50,224.38
SHUTTLE BUS LEASING	Vehicle/Bus Leasing	696467	06/12/2024	49,600.00
ATKINSON, ANDELSON, LOYA RUUD AND ROMO	Legal Service	696356	06/05/2024	45,340.50
MUTUAL OF OMAHA INSURANCE COMPANY	Supplement Benefits LTD/STD/LIFE Ins Prem	696531	06/20/2024	44,482.97
IMPERIAL IRRIGATION DIST	Utilities	696521	06/20/2024	40,771.76
DAHL, TAYLOR AND ASSOCIATES, INC.	WIP-Liquid Hydrogen Refueling- Project Acct#2211-02	696503	06/20/2024	39,194.28
YELLOW CAB OF THE DESERT	SunRide Ride Share Expenses	696482	06/12/2024	37,182.97
EAM SOLUTIONS, LLC	WIP-TAM Software Implementation- Project Acct#1512-00	696587	06/25/2024	36,736.00
AMERICAN HEART ASSOCIATION	Membership & Subscriptions	696578	06/25/2024	35,000.00
GENFARE, LLC	Inventory Repair Parts	696513	06/20/2024	31,112.60
ANEW RNG, LLC	Utilities	696493	06/20/2024	30,818.78
BURKE, WILLIAMS & SORENSEN, LLP	Legal Service	696497	06/20/2024	30,462.66
BURKE, WILLIAMS & SORENSEN, LLP	Legal Service	696358	06/05/2024	28,447.65
MICHELIN NORTH AMERICA, INC.	Lease Tires Services	696449	06/12/2024	27,233.69
TOKEN TRANSIT, INC	Mobile Ticketing Commission	696403	06/05/2024	24,679.68
PERMA - INSURANCE	Insurance-General & Auto Liability	696607	06/25/2024	23,027.33
CDW GOVERNMENT, INC	Computer/Network Software Agreement	696500	06/20/2024	21,753.89
OPW FUELING COMPONENTS	Inventory Repair Parts	696535	06/20/2024	21,686.63
YELLOW CAB OF THE DESERT	SunRide Ride Share Expenses	696405	06/05/2024	18,365.81
YELLOW CAB OF THE DESERT	SunRide Ride Share Expenses	696568	06/20/2024	18,338.81
EAM SOLUTIONS, LLC	WIP-TAM Software Implementation- Project Acct#1512-00	696369	06/05/2024	16,878.00
TOKEN TRANSIT, INC	Mobile Ticketing Commission	696618	06/25/2024	12,424.48
HANSON BRIDGETT LLP	Legal Service	696517	06/20/2024	12,145.80
VERIZON WIRELESS	Wireless Telephone Service	696477	06/12/2024	12,111.67
NAPA AUTO PARTS	Inventory Repair Parts	696385	06/05/2024	11,885.09
A AND A FLEET PAINTING INC	WIP-Bus Rehabilitation Painting & Decals-Project Acct#2415-00	696571	06/25/2024	11,864.22
NFI PARTS	Inventory Repair Parts	696483	06/20/2024	10,353.35
TOWNSEND PUBLIC AFFAIRS, INC	Consulting-General	696556	06/20/2024	9,500.00
DYNAMIC BUILDING MAINTENANCE INC	Janitorial Services	696428	06/12/2024	9,410.00

Vendor Filed As Name TOWNSEND PUBLIC AFFAIRS, INC	Description Consulting-General	Check # 696619	Payment Date 06/25/2024	Payment Amount 9,000.00
ZOOM VIDEO COMMUNICATION, INC.	Computer/Network Software Agreement	696624	06/25/2024	8,867.80
NFI PARTS	Repair Parts-Fixed Route	696572	06/25/2024	8,512.17
RUSH TRUCK CENTERS OF CALIFORNIA, INC.	Inventory Repair Parts	696613	06/25/2024	8,200.37
ADT COMMERCIAL LLC	WIP-Access Control Replacement-Project Acct#2113-00	696402	06/05/2024	7,787.37
TEC EQUIPMENT, INC.	Inventory Repair Parts	696555	06/20/2024	7,758.66
SPORTWORKS NORTHWEST, INC.	Inventory Repair Parts	696553	06/20/2024	7,440.98
ZOHO CORPORATION	Membership & Subscriptions	696406	06/05/2024	7,252.00
BATTERY RUSH	Bus Stop Supplies	696415	06/12/2024	6,823.29
JOSEPH LYNN FRIEND	Contracted Services	696381	06/05/2024	6,720.00
DNSFILTER, INC.	Computer/Network Software Agreement	696368	06/05/2024	6,528.00
AMALGAMATED TRANSIT UNION	Union Dues	696574	06/25/2024	6,482.34
AMAZON CAPITAL SERVICES, INC	Computer Supplies	696354	06/05/2024	6,342.60
JOSEPH LYNN FRIEND	WIP-TAM Software Implementation- Project Acct#1512-01	696446	06/12/2024	6,247.50
4IMPRINT, INC.	Advertising	696570	06/25/2024	6,243.31
AMALGAMATED TRANSIT UNION	Union Dues	696409	06/12/2024	6,139.86
PALM SPRINGS MOTORS, INC.	Inventory Repair Parts	696393	06/05/2024	5,825.77
PAUL ASSOCIATES	Printing Expense	696394	06/05/2024	5,782.89
DAVID RZEPINSKI CONSULTING	Consulting-General	696426	06/12/2024	5,752.50
GENFARE, LLC	Inventory Repair Parts	696436	06/12/2024	5,395.60
GENFARE, LLC	Inventory Repair Parts	696377	06/05/2024	5,344.84
IMPERIAL IRRIGATION DIST	Utilities	696594	06/25/2024	5,285.27
ANDREA CARTER & ASSOCIATES	Marketing & Communication Services	696492	06/20/2024	5,110.00
HEPTAGON SEVEN CONSULTING, INC.	WIP-Bus Wash Drain Repair-Engineering-Project Acct#2413-10	696441	06/12/2024	5,100.00
CPAC INC.COM	Computer/Network Software Agreement	696502	06/20/2024	5,082.00
PIEDMONT PLASTICS, INC.	Bus Stop Supplies	696540	06/20/2024	5,015.17
JACKSON LEWIS P.C.	Insurance Loss	696523	06/20/2024	4,982.50
CNTY OF RIVERSIDE DEPT OF ENVIRONMENTAL	Permits & Licenses	696421	06/12/2024	4,957.00
ALLIED REFRIGERATION, INC	Freon & Coolant	696573	06/25/2024	4,867.20
GARON WYATT INVESTIGATIVE SERVICES, LLC.	Insurance Loss	696435	06/12/2024	4,842.50
CLICKUP	Computer/Network Software Agreement	696600	06/25/2024	4,788.00
RIDECO US INC	SunRide Ride Share Expenses	696460	06/12/2024	4,604.85
AMAZON CAPITAL SERVICES, INC	Office Supplies	696575	06/25/2024	4,587.02
AMAZON CAPITAL SERVICES, INC	Office Supplies	696486	06/20/2024	4,561.86
EARL E KNOX COMPANY	Inventory Repair Parts	696588	06/25/2024	4,526.22
NFI PARTS	Inventory Repair Parts	696353	06/05/2024	4,397.04
CALIFORNIA DENTAL NETWORK, INC.	Dental Benefits	696498	06/20/2024	4,253.94
JESSE FRESCAS JR.	WIP-Coachella Transit Hub Project- Acct #2212-00	696445	06/12/2024	4,240.00
US BANK VOYAGER FLEET SYSTEMS	Unleaded/Diesel Fuel	696475	06/12/2024	4,198.68

Vendor Filed As Name TPX COMMUNICATIONS	Description Communication Service	Check # 696557	Payment Date 06/20/2024	Payment Amount 4,188.36
THE LEFLORE GROUP LLC	WIP-Liquid Hydrogen Refueling -Project Acct#2211-02	696465	06/12/2024	3,995.12
CARQUEST AUTO PARTS STORES	Inventory Repair Parts	696360	06/05/2024	3,974.39
INSIGHT STRATEGIES INC	Consulting	696596	06/25/2024	3,962.87
AMERICAN MOVING PARTS	Inventory Repair Parts	696490	06/20/2024	3,877.95
JIM'S DESERT RADIATOR AND A/C SERVICE	Inventory Repair Parts	696505	06/20/2024	3,554.81
4IMPRINT, INC.	Advertising	696407	06/12/2024	3,448.20
NEL HYDROGEN INC.	Repair Parts-Hydrogen	696603	06/25/2024	3,383.81
PRUDENTIAL OVERALL SUPPLY	Uniforms	696608	06/25/2024	3,357.60
ALPHA MEDIA LLC	Advertising	696485	06/20/2024	3,333.00
FRANKLIN TRUCK PARTS, INC	Inventory Repair Parts	696510	06/20/2024	3,331.67
CALIFORNIA STATE DISBURSEMENT UNIT	Garnishment	696419	06/12/2024	3,331.04
OLD GREEN HOUSE LLC	Planning Consultant	696463	06/12/2024	3,300.00
CHARTER COMMUNICATIONS	Utilities	696552	06/20/2024	3,296.08
THE LEFLORE GROUP LLC	WIP-Liquid Hydrogen Refueling -Project Acct#2211-02	696546	06/20/2024	3,270.40
ENTERPRISE HOLDINGS, LLC	TDM & Vanpool Program	696509	06/20/2024	3,150.00
SC FUELS	Lubricants- Oil	696614	06/25/2024	3,062.26
BROADLUX, INC.	Contract Services-General	696416	06/12/2024	2,960.00
EARL E KNOX COMPANY	Inventory Repair Parts	696370	06/05/2024	2,927.18
FULTON DISTRIBUTING	Facility Maintenance	696367	06/05/2024	2,844.28
CALIFORNIA STATE DISBURSEMENT UNIT	Garnishment	696582	06/25/2024	2,830.79
TOPS N BARRICADES, INC.	Bus Stop Supplies	696472	06/12/2024	2,789.35
GALLAGHER BENEFIT SERVICES, INC	Consulting-General	696375	06/05/2024	2,625.00
PRUDENTIAL OVERALL SUPPLY	Uniforms	696396	06/05/2024	2,469.08
ENTECH OIL INC	Lubricants- Oil	696431	06/12/2024	2,392.05
ON THE FLY TERMITE AND PEST CONTROL	Pest Control Services	696391	06/05/2024	2,384.00
VALLEY OFFICE EQUIPMENT, INC.	Copie Service	696561	06/20/2024	2,369.98
YELLOW CAB OF THE DESERT	Taxi Voucher Program	696569	06/20/2024	2,227.07
HD INDUSTRIES	Repair Parts-Fixed Route	696518	06/20/2024	2,220.57
PAUL MATTERN	Reimbursement Expense	696395	06/05/2024	2,220.00
ANDERSON COMMUNICATIONS	Radio Repeater Hill Top Rental	696414	06/12/2024	2,100.00
BURRTEC WASTE & RECYCLING SERVICES	Trash Service	696417	06/12/2024	2,088.16
BURRTEC WASTE & RECYCLING SERVICES	Trash Service	696418	06/12/2024	1,907.42
FORENSIC DRUG TESTING SERVICES	Alcohol & Drug Testing	696591	06/25/2024	1,857.70
GARON WYATT INVESTIGATIVE SERVICES, LLC.	Insurance Loss	696376	06/05/2024	1,657.50
ROBERT HALF	Temporary Help	696398	06/05/2024	1,619.20
ROBERT HALF	Temporary Help	696545	06/20/2024	1,619.20
SECTRAN SECURITY INC.	Bank Adjustment Fees	696615	06/25/2024	1,585.53
ROBERT HALF	Temporary Help	696611	06/25/2024	1,528.12

Vendor Filed As Name FRONTIER COMMUNICATIONS	Description Utilities- OPS Bldg	Check # 696511	Payment Date 06/20/2024	Payment Amount 1,525.00
C V WATER DISTRICT	Utilities	696585	06/25/2024	1,493.46
MILE3 WEB DEVELOPMENT	Website Maintenance	696450	06/12/2024	1,470.00
HOME DEPOT CREDIT SERVICES	Bus Stop Supplies	696520	06/20/2024	1,465.99
SECTRAN SECURITY INC.	Bank Adjustment Fees	696400	06/05/2024	1,450.17
FULTON DISTRIBUTING	Small Tools & Equipment	696506	06/20/2024	1,434.84
GRAINGER	Air Conditioning Expense	696439	06/12/2024	1,434.34
SUN CHEMICAL	Cleaning Supplies-Maintenance Exterior	696609	06/25/2024	1,265.59
XENIA RACING WRAPS	Decals-Fixed Route	696481	06/12/2024	1,210.00
TRANSITNEWS.NET	Membership & Subscriptions	696563	06/20/2024	1,199.90
AMAZON CAPITAL SERVICES, INC	Facility Maintenance	696410	06/12/2024	1,105.35
MATCO TOOL DISTRIBUTOR	Computer/Network Software Agreement	696526	06/20/2024	1,079.06
RIVERSIDE COUNTY SHERIFF'S OFFICE	Garnishment	696610	06/25/2024	1,036.03
RIVERSIDE COUNTY SHERIFF'S OFFICE	Garnishment	696461	06/12/2024	1,031.94
TOTAL CARE WORK INJURY CLINIC	Medical Exam & Testing	696566	06/20/2024	1,030.00
OCTAVIO MENDOZA	Reimbursement Expense	696604	06/25/2024	1,000.00
BOBBY BRAZIL	Reimbursement Expense	696581	06/25/2024	1,000.00
QUADIENT FINANCE USA, INC.	Postage	696542	06/20/2024	1,000.00

Total Checks Over \$1,000 Total Checks Under \$1,000 Total Checks \$2,449,130.18 \$33,222.47 \$2,482,352.65

Vendor Filed As Name PERMA - INSURANCE	Description WC/GL & Liability/Damaged Ins Premiums FY24/25	Check # 696817	Payment Date 07/24/2024	Payment Amount 2,954,083.00
THREE PEAKS CORP	WIP- Coachella Transit Hub- Project Acct#2212-00	696778	07/17/2024	456,861.93
CALPERS	Group Health Premiums	696737	07/17/2024	402,746.05
NEW FLYER OF AMERICA INC.	WIP-Hydrogen Fuel Cell Buses - Project Acct#2401-01	696700	07/10/2024	268,915.16
INTEGRATED CRYOGENIC SOLUTIONS LLC	WIP-Liquid Hydrogen Refueling -Project Acct#2211-01	696693	07/10/2024	218,616.77
U.S. BANK INSTITUTIONAL TRUST-WESTERN	Pension Deposit	696720	07/10/2024	78,922.40
U.S. BANK INSTITUTIONAL TRUST-WESTERN	Pension Deposit	696824	07/24/2024	78,453.14
SO CAL GAS CO.	Utilities	696713	07/10/2024	74,694.28
IMPERIAL IRRIGATION DIST	Utilities	696750	07/17/2024	58,622.55
YELLOW CAB OF THE DESERT	SunRide Ride Share Expenses	696789	07/17/2024	55,546.33
HANSON BRIDGETT LLP	Legal Service	696790	07/19/2024	50,715.00
COMPLETE COACH WORKS	WIP-Rehab/Rebuild 40ft Bus- Project Acct#1805-00	696843	07/31/2024	49,785.11
SHUTTLE BUS LEASING	Vehicle/Bus Leasing	696776	07/17/2024	49,600.00
MUTUAL OF OMAHA INSURANCE COMPANY	Supplement Benefits LTD/STD/LIFE Ins Prem	696763	07/17/2024	46,936.11
IMPERIAL IRRIGATION DIST	Utilities	696692	07/10/2024	44,544.34
AGRICULTURAL PEST CONTROL	WIP-Facility Improvement Project- Project Acct#2413-03	696869	07/31/2024	39,485.00
YELLOW CAB OF THE DESERT	SunRide Ride Share Expenses	696667	07/03/2024	36,021.45
VICTORIOUS GOLD PARTNERS, LLC.	Consulting	696726	07/10/2024	33,000.00
MICHELIN NORTH AMERICA, INC.	Lease Tires Services	696760	07/17/2024	27,639.27
COMPLETE COACH WORKS	WIP-Rehab/Rebuild 40ft Bus- Project Acct#1805-00	696630	07/03/2024	27,122.69
ANEW RNG, LLC	Utilities	696794	07/24/2024	26,431.92
INSIGHT STRATEGIES INC	Consulting	696644	07/03/2024	24,375.00
INSIGHT STRATEGIES INC	Consulting	696751	07/17/2024	23,400.00
DAHL, TAYLOR AND ASSOCIATES, INC.	WIP-Liquid Hydrogen Refueling- Project Acct#2211-02	696844	07/31/2024	22,790.60
RUSH TRUCK CENTERS OF CALIFORNIA, INC.	Inventory Repair Parts	696710	07/10/2024	18,299.40
NAPA AUTO PARTS	Inventory Repair Parts	696696	07/10/2024	17,954.23
ARCADIS, A CALIFORNIA PARTNERSHIP	WIP-Radio System Replacement-Project Acct#1905	696670	07/10/2024	17,484.50
NFI PARTS	Inventory Repair Parts	696831	07/31/2024	16,395.44
VICTORIOUS GOLD PARTNERS, LLC.	Consulting	696827	07/24/2024	13,001.59
VERIZON WIRELESS	Wireless Telephone Service	696826	07/24/2024	12,794.30
GOVERNMENTJOBS.COM, INC.	Membership & Subscriptions	696699	07/10/2024	11,882.31
TRUGUARD SECURITY SERVICES, INC	Security Guard Services	696719	07/10/2024	11,649.96
TRUGUARD SECURITY SERVICES, INC	Security Guard Services	696886	07/31/2024	11,570.27
TRAPEZE SOFTWARE GROUP INC.	Computer/Network Software Agreement	696885	07/31/2024	10,155.20
TOWNSEND PUBLIC AFFAIRS, INC	Consulting-General	696779	07/17/2024	9,500.00
DYNAMIC BUILDING MAINTENANCE INC	Janitorial Services	696683	07/10/2024	9,410.00
AVAIL TECHNOLOGIES	Inventory Repair Parts	696734	07/17/2024	8,445.75
TEC EQUIPMENT, INC.	Inventory Repair Parts	696717	07/10/2024	7,962.22
THE LEFLORE GROUP LLC	WIP-Liquid Hydrogen Refueling- Project Acct#2211-02	696772	07/17/2024	7,184.09

Vendor Filed As Name AMALGAMATED TRANSIT UNION	Description Pension Deposit	Check # 696668	Payment Date 07/10/2024	Payment Amount 6,753.70
AMALGAMATED TRANSIT UNION	Pension Deposit	696791	07/24/2024	6,741.20
ANDREA CARTER & ASSOCIATES	Marketing & Communication Services	696793	07/24/2024	6,120.00
GARON WYATT INVESTIGATIVE SERVICES, LLC.	Insurance Loss	696748	07/17/2024	5,712.66
RIDECO US INC	SunRide Ride Share Expenses	696771	07/17/2024	5,346.70
NFI PARTS	Inventory Repair Parts	696626	07/03/2024	5,235.23
IMPERIAL IRRIGATION DIST	Utilities	696862	07/31/2024	5,115.17
ROBERT HALF	Temporary Help	696707	07/10/2024	4,920.11
JOSEPH LYNN FRIEND	Contracted Services	696755	07/17/2024	4,830.00
ROBERT HALF	Temporary Help	696819	07/24/2024	4,793.58
CALIFORNIA DENTAL NETWORK, INC.	Dental Benefits	696675	07/10/2024	4,582.86
BEST BEST & KRIEGER LLP	Legal Services	696796	07/24/2024	4,500.00
A AND A FLEET PAINTING INC	WIP-Bus Rehabilitation Painting & Decals-Project Acct#2415-00	696625	07/03/2024	4,395.50
ROBERT HALF	Temporary Help	696877	07/31/2024	4,251.08
TPX COMMUNICATIONS	Communication Service	696780	07/17/2024	4,198.19
JESSE FRESCAS JR.	WIP- Coachella Transit Hub- Project Acct#2212-00	696753	07/17/2024	4,080.00
US BANK VOYAGER FLEET SYSTEMS	Unleaded/Diesel Fuel	696722	07/10/2024	3,974.47
GARON WYATT INVESTIGATIVE SERVICES, LLC.	Insurance Loss	696856	07/31/2024	3,912.00
NFI PARTS	Inventory Repair Parts	696729	07/17/2024	3,766.46
FORENSIC DRUG TESTING SERVICES	Alcohol & Drug Testing	696687	07/10/2024	3,682.70
AMERICAN MOVING PARTS	Inventory Repair Parts	696835	07/31/2024	3,627.86
CHARTER COMMUNICATIONS	Utilities	696715	07/10/2024	3,607.67
ENTECH OIL INC	Lubricants- Oil	696741	07/17/2024	3,588.08
PRUDENTIAL OVERALL SUPPLY	Uniforms	696769	07/17/2024	3,502.47
OPW FUELING COMPONENTS	Inventory Repair Parts-SunFuels	696874	07/31/2024	3,384.65
TRANSIT RESOURCES, INC.	Inventory Repair Parts	696663	07/03/2024	3,356.99
ALPHA MEDIA LLC	Advertising	696730	07/17/2024	3,333.00
ENTERPRISE HOLDINGS, LLC	TDM & Vanpool Program	696742	07/17/2024	3,150.00
PRUDENTIAL OVERALL SUPPLY	Uniforms	696656	07/03/2024	3,124.45
VALLEY OFFICE EQUIPMENT, INC.	WIP-Fixed Assets-Office Furniture/Equip-Project Acct#2418-07	696665	07/03/2024	3,102.12
RWC GROUP	Inventory Repair Parts	696746	07/17/2024	2,994.80
CALIFORNIA STATE DISBURSEMENT UNIT	Garnishment	696798	07/24/2024	2,806.52
JACKSON LEWIS P.C.	Insurance Loss	696810	07/24/2024	2,794.50
YELLOW CAB OF THE DESERT	Taxi Voucher Program	696788	07/17/2024	2,672.60
CALIFORNIA STATE DISBURSEMENT UNIT	Garnishment	696676	07/10/2024	2,593.11
GLOBAL INDUSTRIAL	Bus Stop Supplies	696859	07/31/2024	2,563.32
MAKAI SOLUTIONS	Facility Maintenance	696648	07/03/2024	2,562.64
ENTECH OIL INC	Lubricants- Oil	696684	07/10/2024	2,392.05
DAVID RZEPINSKI CONSULTING	WIP-Radio Replacement Consulting - Project Acct#1905-00	696739	07/17/2024	2,388.75

Vendor Filed As Name	Description	Check #	Payment Date	Payment Amount
ON THE FLY TERMITE AND PEST CONTROL	Pest Control Services	696873	07/31/2024	2,384.00
VALLEY OFFICE EQUIPMENT, INC.	Copier Service	696724	07/10/2024	2,356.79
AMAZON CAPITAL SERVICES, INC	Shop Supplies	696833	07/31/2024	2,354.96
CASTRO CUSTOM PAINTINGS	Inventory Repair Parts	696840	07/31/2024	2,327.40
CALIFORNIA DEPARTMENT OF TAX & FEE	Quarterly Used Sales Tax Apr-Jun 2024	696736	07/17/2024	2,264.00
HD INDUSTRIES	Inventory Repair Parts	696861	07/31/2024	2,221.55
PAUL MATTERN	Reimbursement Expense	696768	07/17/2024	2,220.00
MOWERS PLUS, INC.	Equipment Repairs-Shop Equipment	696870	07/31/2024	2,148.96
KELLY SPICERS STORES	Office Supplies	696757	07/17/2024	2,090.35
JE STRATEGIES LLC	Consulting	696811	07/24/2024	2,012.50
AMERICAN MOVING PARTS	Inventory Repair Parts	696732	07/17/2024	2,012.03
OSMAN JAIRHO URZUA	Reimbursement Expense	696765	07/17/2024	2,000.00
HOME DEPOT CREDIT SERVICES	Bus Stop Supplies	696808	07/24/2024	1,999.22
HEPTAGON SEVEN CONSULTING, INC.	WIP-Haskell Permanent Fencing-Project Acct#1912-08	696806	07/24/2024	1,973.27
TOKEN TRANSIT, INC	Mobile Ticketing Commission	696718	07/10/2024	1,933.28
VASQUEZ AND COMPANY LLP	Audit Services	696782	07/17/2024	1,882.50
BROADLUX, INC.	Contract Services-General	696797	07/24/2024	1,848.38
OMNITRACS, LLC	General Services	696652	07/03/2024	1,820.00
BURRTEC WASTE & RECYCLING SERVICES	Trash Service	696674	07/10/2024	1,818.61
ROBERT HALF	Temporary Help	696657	07/03/2024	1,619.20
SNAP-ON INSDUSTRIAL, A DIVISION OF IDSC	Repair Parts-Hydrogen	696660	07/03/2024	1,616.47
FRONTIER COMMUNICATIONS	Utilities-OPS Bldg	696747	07/17/2024	1,525.00
LATINOS IN TRANSIT	Travel Meetings/Seminars	696814	07/24/2024	1,500.00
RUSH TRUCK CENTERS OF CALIFORNIA, INC.	Inventory Repair Parts	696879	07/31/2024	1,484.32
BROADLUX, INC.	Contract Services-General	696671	07/10/2024	1,480.00
BURRTEC WASTE & RECYCLING SERVICES	Trash Service	696672	07/10/2024	1,474.00
MILE3 WEB DEVELOPMENT	Website Maintenance	696761	07/17/2024	1,470.00
GALLAGHER BENEFIT SERVICES, INC	Consulting-General	696690	07/10/2024	1,400.00
GRAINGER	Freon & Coolant	696642	07/03/2024	1,317.03
BLUEBEAM, INC.	Computer/Network Software Agreement	696836	07/31/2024	1,300.00
THERESA DIXON	Reimbursement Expense	696662	07/03/2024	1,293.63
C V WATER DISTRICT	Utilities	696801	07/24/2024	1,280.22
XENIA RACING WRAPS	Decals-Fixed Route	696787	07/17/2024	1,210.00
CALIFORNIA TRANSIT TRAINING CONSORTIUM	Annual Membership	696712	07/10/2024	1,200.00
RIVERSIDE COUNTY SHERIFF'S OFFICE	Garnishment	696706	07/10/2024	1,025.97
QUADIENT FINANCE USA, INC.	Postage	696770	07/17/2024	1,000.00
Total Checks Over \$1,000	\$5,550,318.19			

(\$245,964.49)

\$5,304,353.70

Total Checks Under \$1,000

Total Checks

SunLine Transit Agency

CONSENT CALENDAR

DATE: September 25, 2024 RECEIVE & FILE

TO: Finance/Audit Committee

Board of Directors

RE: Credit Card Statement for June & July 2024

Summary:

The attached report summarizes the Agency's credit card expenses for June and July 2024. The report summarizes transactions for the credit cards utilized for Procurement and the CEO/General Manager which align with the statement closing dates of June 30, 2024 and July 31, 2024.

Recommendation:

Receive and file.

SunLine Transit Agency Visa Credit Card Statement

Closing Date: 6/30/2024

Name on Card: Walter Watcher (Procurement Card)

	Trans. Date	Post. Date	Name	Detail-Description	Credits	Charges
1	05/30/24	6/3/2024	Calpelra	Credit for Isabel Vizcarra for 1-Night –California Public Employers Labor Relations Association / CALPELRA 2024 Annual Conference Registration.	\$ (249.00)	
2	05/30/24	6/3/2024	АРТА	Approved Travel for Tamara Miles – Registration Fee - 2024 Sustainability / Operations Planning and scheduling Workshop.		\$ 839.00
3	05/30/24	6/3/2024	Moxy Dwntn Los Angeles	Approve Travel for Ray Allen – Destination Fee – California Hydrogen Convention.		\$ 69.60
4	05/30/24	6/3/2024	Calpelra	Approved Travel for Isabel Vizcarra – Lodging Charge –California Public Employers Labor Relations Association / CALPELRA 2024 Annual Conference Registration.		\$ 1,039.00
5	05/30/24	6/3/2024	Moxy Dwntn Los Angeles	Approve Travel for Shawn Craycraft – Destination Fee – California Hydrogen Convention.		\$ 190.60
6	05/30/24	6/3/2024	АРТА	Approve Travel for Tamara Miles - Registration Fee - Workforce Summit.		\$ 839.00
7	05/30/24	6/3/2024	АРТА	Registration Fee for Mona Babauta - 2024 Sustainability /Operations Planning and Scheduling Workshop. Executive Department		\$ 839.00
8	05/30/24	6/3/2024	Monterey Plaza Hotel	Approved Travel for Isabel Vizcarra - Lodging Deposit - 2024 Sustainability / Operations Planning and scheduling Workshop.		\$ 361.42
9	05/30/24	6/3/2024	Monterey Plaza Hotel	Approved Travel for Walter Watcher - Destination Fee and Parking - California Hydrogen Convention.		\$ 130.10
10	06/01/24	6/3/2024	Monterey Plaza Hotel	Credit Walter Watcher for Parking - California Hydrogen Convention.	\$ (60.50)	
11	06/04/24	6/5/2024	GCVCC	The Greater Coachella Valley Chamber of Commerce - 2024 Installation and Business Awards Dinner Table.		\$ 1,000.00
12	06/04/24	6/5/2024	Grasshopper.Com	SolVan Toll-Free Number & Web Traffic.		\$ 18.23
13	06/04/24	6/6/2024	Calpelra	Approved Travel for Tamara Miles - Registration Fee - Nov. 12- 15, 2024 FY2025 California Public Employers Labor Relations Association / CALPELRA Annual Conference.		\$ 790.00

	Trans. Date	Post. Date	Name	Detail-Description	Credits	Charges
				Approve Travel for Tamara Miles - Seat Charge and Bag		
14	06/04/24	6/6/2024	United	Charge - 2024 Sustainability / Operations Planning and		\$ 174.00
				scheduling Workshop.		
				Approve Travel for Tamara Miles - Seat Charge and Bag		
15	06/04/24	6/6/2024	United	Charge - 2024 Sustainability / Operations Planning and		\$ 184.00
ļ				scheduling Workshop. HR Department		
16	06/04/24	6/6/2024	АРТА	2024 Workforce Summit Registration Fee for Mona Babauta.		\$ 839.00
-				Approved Travel for Tamara Miles - Flight Charge - 2024		
17	06/04/24	6/6/2024	United	Sustainability / Operations Planning and scheduling		\$ 703.98
				Workshop.		
				Approved Travel for Isabel Vizcarra - Seat Charge - 2024		
18	06/05/24	6/6/2024	United	Sustainability / Operations Planning and scheduling		\$ 38.99
				Workshop.		
				Approved Travel for Isabel Vizcarra - Seat Charge - 2024		
19	06/05/24	6/7/2024	United	Sustainability / Operations Planning and scheduling		\$ 22.99
				Workshop.		
				Approved Travel for Isabel Vizcarra - Seat Charge - 2024		
20	06/05/24	6/7/2024	United	Sustainability / Operations Planning and scheduling		\$ 22.99
				Workshop.		
				Approved Travel for Isabel Vizcarra - Seat Charge - 2024		
21	06/05/24	6/7/2024	United	Sustainability / Operations Planning and scheduling		\$ 38.99
				Workshop.		
		6 /7 /000 4		Approved Travel for Isabel Vizcarra - Flight Charge - 2024		222.24
22	06/05/24	6/7/2024	United	Sustainability / Operations Planning and scheduling		\$ 800.21
ŀ				Workshop.		
				Approved Travel for Tamara Miles - Lodging Deposit - Nov. 12-		
23	06/06/24	6/10/2024	Monterey Plaza Hotel	15, 2024 FY2025 California Public Employers Labor Relations		\$ 438.80
				Association / CALPELRA Annual Conference.		
ŀ				Approved Travel for Ray Stevens - Lodging Charge - FTA 2024		
24	06/07/24	6/10/2024	Courtyard By Marriott	Procurement Systems Review and Financial Management		\$ 851.44
				Oversight Workshop.		
Ī				Approved Travel for Isabella Amadeo - Lodging Charge - FTA		
25	06/07/24	6/10/2024	Courtyard By Marriott	2024 Procurement Systems Review and Financial		\$ 851.44
				Management Oversight Workshop.		
26	06/07/24	6/10/2024	Samsclub	Pallet of Water for Maintenance.		\$ 287.04

T	Trans. Date	Post. Date	Name	Detail-Description	Credits	Ch	arges
27	06/10/24	6/12/2024	АРТА	Approved Travel for Dylan Nars - Registration Fee - American Public Transportation Association / APTA Tech Conference.		\$	839.00
28	06/11/24	6/12/2024	Project Mgmt Institute	Project Management Institute / PMI - Certified Associate in Project Management / (CAPM) Daisy Rodas.		\$	509.00
29	06/11/24	6/12/2024	American Air	Approved Travel for Dylan Nars - Flight Charge - American Public Transportation Association / APTA Tech Conference.		\$	766.96
30	06/11/24	6/12/2024	Project Mgmt Institute	Project Management Institute /PMI - Certified Associate in Project Management / (CAPM) for Yvonne Eckert.		\$	509.00
31	06/11/24	6/13/2024	АРТА	Approved Travel for Isabel Vizcarra - Registration Charge - 2024 Sustainability / Operations Planning and scheduling Workshop.		\$	839.00
32	06/11/24	6/13/2024	АРТА	Approved Travel for Isabel Vizcarra - Registration Charge - Workforce Summit.		\$	839.00
33	06/12/24	6/13/2024	Target	Gift Card - Safety BBQ Art Submissions.		\$	250.00
34	06/12/24	6/13/2024	Samsclub	Gift Card - Safety BBQ Art Submissions.		\$	530.20
35	06/17/24	6/18/2024	Wholefds Pmd	Food for Safety BBQ		\$	135.17
36	06/17/24	6/18/2024	Aedbatteryexchange	AED Battery - 9146-ABE-Y Recell Battery.		\$	2,292.00
37	06/17/24	6/18/2024	Samsclub	Food for Safety BBQ - Sam's Club.		\$	1,312.84
38	06/17/24	6/18/2024	Samsclub	Food for Safety BBQ - Sam's Club.		\$	697.02
39	06/18/24	6/19/2024	Smart And Final	Food for Safety BBQ - Sam's Club.		\$	145.54
40	06/19/24	6/20/2024	Francescos Cafe Inc	Food for Finance Team Building Meeting		\$	106.61
41	06/19/24	6/20/2024	Travel Guard Group Inc	Approved Travel for Vanessa Ordorica - Flight Protection - Transit Board Members & Board Administrative Seminar.		\$	18.00
42	06/19/24	6/21/2024	United	Approved Travel for Vanessa Ordorica - Flight Charge - Transit Board Members & Board Administrative Seminar.		\$	276.96
43	06/19/24	6/21/2024	АРТА	Approve Travel for Vanessa Ordorica - Registration Fee - Transit Board Members & Board Administration Seminar.		\$	799.00
44	06/21/24	6/24/2024	Grasshopper.Com	SolVan Toll-Free Number & Web Traffic.		\$	0.18
45	06/25/24	6/25/2024	Canva	SunLine University Canva, Pro Plan.		\$	119.99
46	06/25/24	6/26/2024	American Air	Approved Travel for Paul Mattern - Flight Charge - Operations Planning and Scheduling Workshop.		\$	501.95
47	06/25/24	6/26/2024	American Air	Approved Travel for Dioselyn Ayala Moreno - Conference Charge - Operations Planning and Scheduling Workshop.		\$	501.95
48	06/25/24	6/27/2024	АРТА	Approved Travel for Dioselyn Ayala Moreno - Conference Charge - Operations Planning and Scheduling Workshop.		\$	839.00
49	06/25/24	6/28/2024	АРТА	Approved Travel for Paul Mattern - Conference Charge - Operations Planning and Scheduling Workshop.		\$	839.00

	Trans. Date	Post. Date	Name	Detail-Description	Credits	Charges
50	06/27/24	6/28/2024	Canva	Wellness Committee's Canva Subscription.		\$ 119.99
					\$ (309.50)	\$ 25,157.18



Reporting Period: 6/1/2024 - 6/28/2024

Statement Summary

Name Walter Watcher	Company	Sunline Transit Agency
---------------------	---------	------------------------

XXXX-XXXX-XXXX **US** Dollar Account # Currency

eporting Period	6/1/2024 - 6/28/2024					
Trans Date Post D	ate Merchant Name	Charge Codes	Approved	Personal	Receipt	Amoun
1 5/30/2024 6/3/202	24 Calpelra Newark, CA					-249.0
Credit Voucher Calpeter Approved Travel for I		General Ledger Code: 5099900002 Fund: 00 or 1-Night – CALPELRA 2024 Annual Conference Registration Operations De	epartment			
2 5/30/2024 6/3/202	24 Apta 202-4964800, DC					839.00
2 5/30/2024 6/3/202 Purchase Apta	I	General Ledger Code: 5090100000 Fund: 00				839.00

Moxy Dwntn Los Angeles Los Angeles, CA 3 5/30/2024 6/3/2024 69.60

Purchase Moxy Dwntn Los Angeles General Ledger Code: 5090200000

Approve Travel for Ray Allen - Destination Fee - California Hydrogen Convention **Maintenance Department**

4 5/30/2024 1,039.00 6/3/2024 Calpelra

925-4006323, CA

Purchase Calpelra General Ledger Code: 5099900002

Approved Travel for Isabel Vizcarra - Lodging Charge - CALPELRA 2024 Annual Conference Registration **Operations Department**

Trans Date Post Date	Merchant Name	Charge Codes		Approved	Personal	Receipt	Amoun
5 5/30/2024 6/3/2024	Moxy Dwntn Los Angeles Los Angeles, CA						190.60
Purchase Moxy Dwntn L	os Angeles	General Ledger Code: 5090200000 Fund: 00					•
Approve Travel for Sh	awn Craycraft – Destination Fee – California Hydr	rogen Convention	Sunfuels Departmen	nt			
6 5/30/2024 6/3/2024	Apta 202-4964800, DC						839.00
Purchase Apta		General Ledger Code: 5090100000 Fund: 00					
Approve Travel for Tar	mra Miles - Registration Fee - Workforce Summit	_	HR Department				
7 5/30/2024 6/3/2024	Apta 202-4964800, DC						839.0
Purchase Apta	202 100 1000, 20	General Ledger Code: 5090100000 Fund: 00					
Registration Fee for Mo	na Babauta - 2024 Sustainability /Operations Plan	nning and Scheduling Workshop	Executive Department	t			
8 5/30/2024 6/3/2024	Monterey Plaza Hotel Monterey, CA						361.42
8 5/30/2024 6/3/2024 Purchase Monterey Plaz	Monterey, CA	General Ledger Code: 5090200000 Fund: 00					361.42
Purchase Monterey Plaz	Monterey, CA	Fund: 00	ing Workshop Operations	Department			361.42
Purchase Monterey Plaz Approved Travel for Isa	Monterey, CA a Hotel abel Vizcarra - Lodging Deposit - 2 024 Sustainabil Moxy Dwntn Los Angeles	Fund: 00	ing Workshop Operations	Department			
Purchase Monterey Plaz Approved Travel for Isa	Monterey, CA a Hotel abel Vizcarra - Lodging Deposit - 2024 Sustainabil Moxy Dwntn Los Angeles Los Angeles, CA	Fund: 00 ity / Operations Planning and scheduli General Ledger Code: 5090200000	ing Workshop Operations	Department			
Purchase Monterey Plaz Approved Travel for Isa 9 5/30/2024 6/3/2024 Purchase Moxy Dwntn L	Monterey, CA a Hotel abel Vizcarra - Lodging Deposit - 2024 Sustainabil Moxy Dwntn Los Angeles Los Angeles, CA	Fund: 00 ity / Operations Planning and scheduli General Ledger Code: 5090200000 Fund: 00	ing Workshop Operations I				
Purchase Monterey Plaz Approved Travel for Isa 9 5/30/2024 6/3/2024 Purchase Moxy Dwntn L Approved Travel for Walt	Monterey, CA a Hotel abel Vizcarra - Lodging Deposit - 2024 Sustainabil Moxy Dwntn Los Angeles Los Angeles, CA os Angeles	Fund: 00 ity / Operations Planning and scheduli General Ledger Code: 5090200000 Fund: 00					130.10
Approved Travel for Isa 9 5/30/2024 6/3/2024 Purchase Moxy Dwntn L Approved Travel for Walt	Monterey, CA a Hotel abel Vizcarra - Lodging Deposit - 2 024 Sustainabil Moxy Dwntn Los Angeles Los Angeles, CA os Angeles ter Watcher - Destination Fee and Valet Parking - Moxy Dwntn Los Angeles Los Angeles, CA	Fund: 00 ity / Operations Planning and scheduli General Ledger Code: 5090200000 Fund: 00					361.42 130.10

Trans Date 11 6/4/2024	Post Date 6/5/2024	Merchant Name Gevee	Charge Codes		Approved	Personal	Receipt	Amount
11 6/4/2024	6/5/2024	Gayaa						
		Www.Gcvcc.Org, CA						1,000.00
Purchase G	cvcc		General Ledger Code: 5090100000 Fund: 00					
The Greater	Coachella \	/alley Chamber of Commerce - 2024 Install	ation and Business Awards Diner Table	Executive Department				
12 6/4/2024	6/5/2024	Grasshopper.Com Logmein.Com, MA						18.23
Purchase G	rasshopper.C	om	General Ledger Code: 5099900002 Fund: 00					
PR 19508 – 0	Grasshoppe	r – SolVan Toll-Free Number & Web Traffic		Taxi Department				
13 6/4/2024	6/6/2024	Calpelra 925-4006323, CA						790.00
Purchase Ca	alpelra		General Ledger Code: 5099900002 Fund: 00					
Approved Trav	vel for Tama	ra Miles - Registration Fee - 2024 CALPEL	RA Annual Conference	HR Department				
14 6/4/2024	6/6/2024	United United.Com, TX						174.00
Purchase Ui	nited		General Ledger Code: 5090200000 Fund: 00					
Approve Trav	el for Tama	ra Miles - Seat Charge and Bag Charge - 2	024 Sustainability / Operations Planning and	l scheduling Workshop HI	R Department			
15 6/4/2024	6/6/2024	United United.Com, TX						184.00
Purchase Ur	nited		General Ledger Code: 5090200000 Fund: 00					
Approve Tra	avel for Tam	ara Miles - Seat Charge and Bag Charge -	2024 Sustainability / Operations Planning an	nd scheduling Workshop H	IR Department			
16 6/4/2024	6/6/2024	Apta 202-4964800, DC						839.00
Purchase Ap	ota		General Ledger Code: 5090100000 Fund: 00					
Pulchase A			i diid. 00					

Trans Date	Post Date	Merchant Name	Charge Codes	Approved	Personal	Receipt	Amount
17 6/4/2024	6/6/2024	United		7,661.0100	1 oroonar		703.98
D. makaaa I In	:	United.Com, TX	Consent Lodges Code: 500000000				-
Purchase Ur	iitea		General Ledger Code: 5090200000 Fund: 00				
Approved Tr	avel for Tan	nara Miles - Flight Charge - 2024 S	ustainability / Operations Planning and scheduling Workshop HR	R Department			
18 6/5/2024	6/7/2024	United United.Com, TX					38.99
Purchase Ur	ited	Officed.Cofff, 17	General Ledger Code: 5090200000 Fund: 00				-
Approved Tra	avel for Isab	el Vizcarra - Seat Charge - 2 024 S	ustainability / Operations Planning and scheduling Workshop Op	perations Department			
19 6/5/2024	6/7/2024	United					22.99
Purchase Ur	iited	United.Com, TX	General Ledger Code: 5090200000				-
Approved T	ravel for Isa	bel Vizcarra - Seat Charge - 2024	Fund: 00 Sustainability / Operations Planning and scheduling Workshop 0	perations Department			
20 6/5/2024	6/7/2024	United					22.99
		United.Com, TX					-
Purchase Ur	ited		General Ledger Code: 5090200000 Fund: 00				
Approved Ti	avel for Isa	oel Vizcarra - Seat Charge - 2 024	Sustainability / Operations Planning and scheduling Workshop O	perations Department			
21 6/5/2024	6/7/2024	United United.Com, TX					38.99
Purchase Ur	ited	Officed.Cofff, 17	General Ledger Code: 5090200000 Fund: 00				-
Approved Tra	vel for Isab	el Vizcarra - Seat Charge - 2 024 S i	ustainability / Operations Planning and scheduling Workshop Operations	erations Department			
22 6/5/2024	6/7/2024	United					800.21
Purchase Ur	iited	United.Com, TX	General Ledger Code: 5090200000 Fund: 00				-
Purchase Ur	iited	United.Com, TX					-

Trans Date	Post Date	Merchant Name	Charge Codes		Approved	Personal	Receipt	Amount
23 6/6/2024	6/10/2024	Monterey Plaza Hotel Monterey, CA						438.80
Purchase Mo	onterey Plaza	Hotel	General Ledger Code: 5090200000 Fund: 00					
Approved Tra	vel for Tam	ara Miles - Lodging Deposit - 2024 CALPELRA An	nual Conference	HR Department				
24 6/7/2024	6/10/2024	Courtyard By Marriott Los Angeles, CA						851.44
Purchase Co	urtyard By M		General Ledger Code: 5090200000 Fund: 00					
Approved Tra	vel for Ray	Stevens - Lodging Charge - FTA 2024 Procurement	nt Systems Review and Financial Mana	agement Oversight Works	hop Finance D	epartment		
25 6/7/2024	6/10/2024	Courtyard By Marriott Los Angeles, CA						851.44
Purchase Co	urtyard By M	arriott	General Ledger Code: 5090200000 Fund: 00					
		la Amadeo - Lodging Charge - FTA 2024 Procurer	nent Systems Review and Financial Ma	anagement Oversight Wor	kshop Fir	ance Departmen	t	
26 6/7/2024	6/10/2024	Samsclub #6609 Palm Desert, CA						287.04
Purchase Sa	msclub #660	9	General Ledger Code: 5099900002 Fund: 00					
PR 21383 -Pall	et of Water	for Maintenance	_	Maintenance D	Department			
27 6/10/2024	6/12/2024	Apta 202-4964800, DC						839.00
Purchase Ap	ta		General Ledger Code: 5090100000 Fund: 00					
Approved Trav	el for Dylan	Nars - Registration Fee - APTA Tech Conference		Transportation	n Department			
28 6/11/2024	6/12/2024	Project Mgmt Institute 610-3564600, PA						509.00
Purchase Pro	oject Mgmt In		General Ledger Code: 5090200001 Fund: 00					
PR 21405 - P	MI Associa	te in Project Management (CAPM) Daisy Rodas	i diid. 00	Capital Proje	cts Department			
			-					

Trans Date	Post Date	Merchant Name	Charge Codes		Approved	Personal	Receipt	Amount
29 6/11/2024	6/12/2024	American Air Fort Worth, TX						766.96
Purchase Am	nerican Air		General Ledger Code: 5090200000 Fund: 00	_				
Approved Tra	vel for Dyla	n Nars - Flight Charge - APTA Tech Conference		Transportation D	Department			
30 6/11/2024	6/12/2024	Project Mgmt Institute 610-3564600, PA						509.00
Purchase Pro	oject Mgmt Ir	estitute	General Ledger Code: 5090200001 Fund: 00	_				
PR 21405 - F	PMI Associa	ate in Project Management (CAPM) for Yvonne Eck		Planning Depar	rtment			
31 6/11/2024	6/13/2024	Apta 202-4964800, DC	-					839.00
Purchase Ap	ta	202 .000.000, 20	General Ledger Code: 5090100000 Fund: 00	_				
Approved Tr	avel for Isa	bel Vizcarra - Registration Charge - 2 024 Sustaina	bility / Operations Planning and scheduling V	Vorkshop Operations	s Department			
32 6/11/2024	6/13/2024	Apta 202-4964800, DC						839.00
Purchase Ap	ta	,	General Ledger Code: 5090100000 Fund: 00	_				
Approved Tr	avel for Isa	bel Vizcarra - Registration Charge - Workforce Sur		Operations Dep	partment			
33 6/12/2024	6/13/2024	Target 00009407 Palm Desert, CA	-					250.00
Purchase Ta	rget 0000940	•	General Ledger Code: 5099900002	_				
PR 21340 - G	Gift Card - S	afety BBQ Art Submissions	Fund: 00	Safety Departm	ent			
34 6/12/2024	6/13/2024	Sams Club #6609 Palm Desert, CA	-					530.20
Purchase Sa	ms Club #66	,	General Ledger Code: 5099900002 Fund: 00	_				
PR 21340 - 0	Gift Card - S	Safety BBQ Art Submissions	i unu. oo	Safety Departm	nent			

Charge Codes	Approved	Personal	Receipt	Amount
General Ledger Code: 5099900002				135.17 -
Fund: 00	Cofety Department			
	Salety Department			
				2,292.00
General Ledger Code: 5049900010 Fund: 00				-
	Safety Department			
				1,312.84
General Ledger Code: 5099900002 Fund: 00				-
	Safety Department			
				697.02
General Ledger Code: 5099900002				_
	Safety Department			
				145.54
General Ledger Code: 5099900002 Fund: 00				_
	Safety Department			
				106.61
General Ledger Code: 5099900002				-
Funa. 00	Finance Department			
	General Ledger Code: 5099900002 Fund: 00 General Ledger Code: 5049900010 Fund: 00 General Ledger Code: 5099900002 Fund: 00 General Ledger Code: 5099900002 Fund: 00 General Ledger Code: 5099900002 Fund: 00	General Ledger Code: 5099900002 Fund: 00 General Ledger Code: 5049900010 Fund: 00 Safety Department General Ledger Code: 5099900002 Fund: 00 Safety Department	General Ledger Code: 5099900002 Fund: 00 General Ledger Code: 5049900010 Fund: 00 Safety Department General Ledger Code: 5099900002 Fund: 00 Safety Department	General Ledger Code: 5099900002 Fund: 00 General Ledger Code: 5049900010 Fund: 00 Safety Department General Ledger Code: 5099900002 Fund: 00 Safety Department

Trans Date F	Post Date	Merchant Name	Charge Codes		Approved	Personal	Receipt	Amoun
6/19/2024 6	6/20/2024	Travel Guard Group Inc 877-934-8308, WI						18.00
Purchase Trav	el Guard G	roup Inc	General Ledger Code: 5060401000 Fund: 00					•
Approved Trav	el for Van	essa Ordorica - Flight Protection - Transit I	Board Members & Board Administrative Seminar	Executive [Department			
6/19/2024 6	6/21/2024	United United.Com, TX						276.96
Purchase Unite	ed		General Ledger Code: 5090200000 Fund: 00					•
Approved Trav	vel for Van	essa Ordorica - Flight Charge - Transit Bo	ard Members & Board Administrative Seminar	Executive I	Department			
6/19/2024 6	6/21/2024	Apta 202-4964800, DC						799.00
Purchase Apta	а		General Ledger Code: 5090100000 Fund: 00					
			runa. 00					
Approve Trave	el for Vane	ssa Ordorica - Registration Fee - Transit B	Soard Members & Board Administration Seminar	Executive [Department			
Approve Trave		ssa Ordorica - Registration Fee - Transit B Grasshopper.Com Logmein.Com, MA	Board Members & Board Administration Seminar	Executive [Department			0.18
	6/24/2024	Grasshopper.Com Logmein.Com, MA	General Ledger Code: 5099900002 Fund: 00	Executive [Department			0.18
6/21/2024 6 Purchase Gras	6/24/2024 sshopper.Co	Grasshopper.Com Logmein.Com, MA	General Ledger Code: 5099900002 Fund: 00	Executive I	Department			0.18
6/21/2024 6 Purchase Gras	6/24/2024 sshopper.Co	Grasshopper.Com Logmein.Com, MA	General Ledger Code: 5099900002 Fund: 00		Department			
6/21/2024 6 Purchase Gras	S/24/2024 sshopper.Co Grasshopp	Grasshopper.Com Logmein.Com, MA om er – SolVan Toll-Free Number & Web Traf Canva* I04193-1846282 Httpscanva.Co, DE	General Ledger Code: 5099900002 Fund: 00		Department			
6/21/2024 6 Purchase Gras PR 19508 – 0 6/25/2024 6 Purchase Can	6/24/2024 sshopper.Co Grasshopp 6/25/2024 va* 104193-	Grasshopper.Com Logmein.Com, MA om er – SolVan Toll-Free Number & Web Traf Canva* I04193-1846282 Httpscanva.Co, DE	General Ledger Code: 5099900002 Fund: 00 ffic General Ledger Code: 5099900002					
6/21/2024 6 Purchase Gras PR 19508 – C 6/25/2024 6 Purchase Can PR 21450 - S	6/24/2024 sshopper.Co Grasshopp 6/25/2024 va* 104193-	Grasshopper.Com Logmein.Com, MA om er – SolVan Toll-Free Number & Web Traf Canva* 104193-1846282 Httpscanva.Co, DE 1846282	General Ledger Code: 5099900002 Fund: 00 ffic General Ledger Code: 5099900002	Taxi Department				119.99
6/21/2024 6 Purchase Gras PR 19508 – C 6/25/2024 6 Purchase Can PR 21450 - S	6/24/2024 sshopper.Co Grasshopp 6/25/2024 sva* I04193- SunLine Ur	Grasshopper.Com Logmein.Com, MA om er – SolVan Toll-Free Number & Web Traf Canva* 104193-1846282 Httpscanva.Co, DE 1846282 niversity Canva, Pro Plan American Air	General Ledger Code: 5099900002 Fund: 00 ffic General Ledger Code: 5099900002	Taxi Department				0.18

Trans Date Post Date	Merchant Name	Charge Codes		Approved	Personal	Receipt	Amount
47 6/25/2024 6/26/2024	American Air Fort Worth, TX						501.95
Purchase American Air		General Ledger Code: 5090200000 Fund: 00					
Approved Travel for Paul I	Mattern - Flight Charge - Operations Planning and	Scheduling Workshop	Planning Department				
48 6/25/2024 6/27/2024	Apta 202-4964800, DC						839.00
Purchase Apta		General Ledger Code: 5090100000 Fund: 00					
Approved Travel for Diose	lyn Ayala Moreno - Conference Charge - Operation		p Planning Department				
49 6/25/2024 6/27/2024	Apta 202-4964800, DC						839.00
Purchase Apta		General Ledger Code: 5090100000 Fund: 00					
Approved Travel for Paul	Mattern - Conference Charge - Operations Plann	ing and Scheduling Workshop	Planing Department				
50 6/27/2024 6/28/2024	Canva* I04195-54800411 Httpscanva.Co, DE						119.99
Purchase Canva* I04195-	54800411	General Ledger Code: 5099900002 Fund: 00					
PR 21462 - Wellness Co	mmittee's Canva Subscription	_	Wellness Committee				
						Transactio	n Count: 50
						Total:	24,847.68
mployee Signature		Date Author	orized Approver Signature			Da	40

SunLine Transit Agency Visa Credit Card Statement

Closing Date: 7/31/2024

Name on Card: Walter Watcher (Procurement Card)

	Trans. Date	Post. Date	Name	Detail-Description	Credits	Charges
Ī				Advance Deposit for Isabel Vizcarra for 1-Night –California		
1	06/28/24	7/1/2024	Calpelra 2024	Public Employers Labor Relations Association / CALPELRA		\$ 858.2
				2024 Annual Conference Registration.		
I				Advance Deposit for Approved Travel for Tamara Miles –		
2	06/28/24	7/1/2024	Calpelra 2024	California Public Employers Labor Relations Association /		\$ 858.2
L				CALPELRA 2024 Annual Conference Registration.		
2	06/29/24	7/1/2024	APTA	Advance Deposit for Approve Travel for Tamara Miles –		\$ 1,593.1
٦	06/29/24	7/1/2024	APTA	Registration Fee - Workforce Summit.		ξ 1,595.1
1	07/05/24	7/8/2024	APTA	Approved Travel for Magali Jimenez – Lodging Charge –		\$ 197.9
4	07/03/24	7/8/2024	APTA	Registration Fee - Workforce Summit.		Ş 197.9
_	07/05/24	7/8/2024	APTA	Approved Travel for Magali Jimenez – Lodging Charge –		\$ 839.0
٦	07/03/24	7/8/2024	APTA	Registration Fee - Workforce Summit.		\$ 659.0
c	07/16/24	7/10/2021	Hilton Hotols	Approved Travel for Vanessa Ordorica - Lodging Charge -		ć 1 200 S
О	07/16/24	7/18/2021	Hilton Hotels	Transit Board Members & Board Administrative Seminar.		\$ 1,200.8
_					\$ -	\$ 5,547.4



Reporting Period : 6/29/2024 - 7/31/2024

Statement Summary

Name Walter Watcher	Company	Sunline Transit Agency
---------------------	---------	------------------------

Account # XXXX-XXXX-XXX US Dollar

Reporting Period 6/29/2024 - 7/31/2024

Trans Date	Post Date	Merchant Name	Charge Codes		Approved	Personal	Receipt	Amoun
1 6/28/2024	7/1/2024	Monterey Plaza Hotel Monterey, CA						858.25
Purchase Mo	onterey Plaza	Hotel	General Ledger Code: 5090200000 Fund: 00	_				
Approved Tra	avel for Isab	el Vizcarra - Advanced Deposit for Lodging - CA	LPELRA Conference	Operations Department				
2 6/28/2024	7/1/2024	Monterey Plaza Hotel Monterey, CA						858.25
Purchase Mo	onterey Plaza	Hotel	General Ledger Code: 5090200000 Fund: 00					
Approved T	Travel for Ta	amra Miles - Advanced Deposit for Lodging - CA	LPELRA Conference	Human Resources Departmer	nt			
	7/1/2024	amra Miles - Advanced Deposit for Lodging - CA Autograph Mayflower Washington, DC	LPELRA Conference	Human Resources Departmer	nt			1,593.15
3 6/29/2024		Autograph Mayflower Washington, DC	LPELRA Conference General Ledger Code: 5090200000 Fund: 00		nt			1,593.15
3 6/29/2024 Purchase Au	7/1/2024 utograph May	Autograph Mayflower Washington, DC	General Ledger Code: 5090200000 Fund: 00					1,593.15
3 6/29/2024 Purchase Au Approved	7/1/2024 utograph May	Autograph Mayflower Washington, DC flower	General Ledger Code: 5090200000 Fund: 00	· , -				1,593.15
3 6/29/2024 Purchase Au	7/1/2024 utograph May Travel for Ta 7/8/2024	Autograph Mayflower Washington, DC flower amara Miles - Lodging Charge - APTA Workford	General Ledger Code: 5090200000 Fund: 00	Human Resources Departme				

Trans Date P	ost Date	Merchant Name	Charge Codes		Approved	Personal	Receipt	Amoun
5 7/5/2024 7	/8/2024	Apta 202-4964800, DC						839.00
Purchase Apta			General Ledger Code: 509010000 Fund: 00	00				
Approved Tr	avel for M	agali Jimenez - Conference Charge - APTA Wo	orkforce Summit	Human Resource	ce Department			
6 7/16/2024 7/	/18/2024	Hilton Hotels 408-2872100, CA						1,200.88
Purchase Hilton	n Hotels		General Ledger Code: 509020000 Fund: 00	0				
Approved Trav	el for Van	essa Ordorica - Lodging Charge - Transit Board	d Members and Board Administrat	ors Seminar	Executive Department			
							Transacti	ion Count: 6
							Tota	l: 5,547.49
mployee Signatι	ıre		Date	Authorized Approve	er Signature		Da	te

SunLine Transit Agency Visa Credit Card Statement

Closing Date: 7/31/2024

Name on Card: Ray Stevens (Procurement Card)

	Trans. Date	Post. Date	Name	Detail-Description	Credits	(Charges
1	07/01/24	7/2/2024	Sams Club #6609	Pallet of Water for Safety Department		\$	287.04
2	07/02/24	7/3/2024	Sams Club #6609	Pallet of Water for Safety Department		\$	287.04
3	07/05/24	7/8/2024	Sams Club #6609	Pallet of Water for Safety Department		\$	287.04
4	07/09/24	7/11/2024	Disneyland Hotel	Lodging for Mona Babauta -2024 Mobility 21 Summit (Night 1)		\$	402.48
5	07/09/24	7/11/2024	Disneyland Hotel	Lodging for Mona Babauta -2024 Mobility 21 Summit (Night 2)		\$	402.48
6	07/11/24	7/11/2024	Zazzle Inc.	Magnetic Name Badges		\$	229.03
7	07/11/24	7/11/2024	Zazzle Inc.	Magnetic Name Badge for Walter Watcher		\$	15.56
8	07/11/24	7/12/2024	Costco Whse #0441	15 Cases of Water for Maintenance Department		\$	89.85
9	07/15/24	7/17/2024	Georgian Terrace Hotel	Lodging for Mona Babauta - CTE Annual Meeting		\$	685.45
10	07/23/24	7/24/2024	Audiosears Corp.	Cradlepoint for Bus		\$	295.75
11	07/24/24	7/25/2024	Cvent* Clever Devices	Approve Travel for Isaac Rodriguez - Conference Charge Connect 2024 Clever Devices Conference.		\$	250.00
12	07/24/24	7/25/2024	Costco Whse #0441	Hydration Packets for Maintenance Department		\$	231.92
13	07/24/23	7/25/2024	Costco Whse #0441	Hydration Packets for Maintenance Department		\$	62.47
14	07/24/24	7/26/2024	United	Approve Travel for Isaac Rodriguez - Flight Charge. Connect 2024 Clever Devices Conference.		\$	628.82
15	07/29/24	7/30/2024	Expedia	Approve Travel for Edith Hernandez - Lodging Charge. Transportation Research Board Conference.		\$	735.85
16	07/29/24	7/30/2024	National Academy Services	Approve Travel for Edith Hernandez - Conference Charge. Transportation Research Board Conference.		\$	575.00
_					\$ -	\$	5,465.78

WELLS FARGO

Reporting Period : 6/29/2024 - 7/31/2024

Statement Summary

Name	Ray Stevens	Company	Sunline Transit Agency
Account #	XXXX-XXXX	Currency	US Dollar

Trans Date	Post Date	Merchant Name	Charge Codes	Approved	Personal	Receipt	Amount
1 7/1/2024	7/2/2024	Sams Club #6609 Palm Desert, CA					287.04
Purchase S	ams Club #66	609	General Ledger Code: 5099900002				-
PR 21393 -	Pallet of Wa	ater for Safety Department					
2 7/2/2024	7/3/2024	Sams Club #6609 Palm Desert, CA					287.04
Purchase S	ams Club #66	609	General Ledger Code: 5099900002				
PR 21477 P	allet of Wate	er for Maintenance Department					
3 7/5/2024	7/8/2024	Sams Club #6609 Palm Desert, CA					287.04
Purchase S	ams Club #66		General Ledger Code: 5099900002				-
PR 21495	Pallet of Wa	ter for Operations Department					
4 7/9/2024	7/11/2024	Dir Room Respasskey 7147814669, CA					402.48
Purchase D	Ir Room Resp	passkey	General Ledger Code: 5090200000				-
Lodging for	Mona Baba	uta - 2024 Mobility 21 Summit	Executive Department				
5 7/9/2024	7/11/2024	Dir Resort Res Cro 7147814669, CA					402.48
Purchase D	Ir Resort Res		General Ledger Code: 5090200000				-
Lodging for	Mona Bahai	uta - 2024 Mobility 21 Summit	Executive Department				

	Post Date	Merchant Name		Charge Codes	Approved	Personal	Receipt	Amoun
6 7/11/2024	7/11/2024	Zazzle Inc 888-892-9953, CA						229.0
Purchase Za	azzle Inc			General Ledger Code: 5099900002				
PR 21530 -	- Magnetic Na	ame Badges	Executive	Department				
7 7/11/2024	7/11/2024	Zazzle Inc 888-892-9953, CA						15.5
Purchase Za	azzle Inc			General Ledger Code: 5099900002				
PR 21533 -	Magnetic Na	ame Badge for Walter Watcher	Executive I	Department				
8 7/11/2024	7/12/2024	Costco Whse #0441 Palm Desert, CA						89.8
Purchase C	ostco Whse #0			General Ledger Code: 5099900002				
PR 21527 -	15 Cases of	Water for Maintenance Department						
9 7/15/2024	7/17/2024	Georgian Terrace Hotel Atlanta, GA						685.4
Purchase G	eorgian Terra	ce Hotel		General Ledger Code: 5090200000				
Lodging Ch	harge for Mo	na Babauta - CTE Annual Meeting	Executive	Department				
	7/24/2024	Audiosears Corporation 607-6527305, NY	Executive	Department				295.7
0 7/23/2024		Audiosears Corporation 607-6527305, NY	Executive	Department General Ledger Code: 5049900010				295.7
0 7/23/2024	7/24/2024 udiosears Cor	Audiosears Corporation 607-6527305, NY poration	Executive Parts Depar	General Ledger Code: 5049900010				295.7
0 7/23/2024 Purchase Ai	7/24/2024 udiosears Cor	Audiosears Corporation 607-6527305, NY poration		General Ledger Code: 5049900010				295.7

mployee Signature		Date	Authorized Approver Signatu	re		Da	te
							n Count: 16
Approved Travel for Ed	lith Hernandez - Conference Charge - Tr	ansportation Research Board Confe	erence Executive Department				
Purchase National Acade		General Ledger Code: 5099					
16 7/29/2024 7/30/2024	National Academy Sciences 202-3343504, DC						575.00
Approved Travel for Ec	ith Hernandez - Lodging Charge - Trans	portation Research Board Conferen	ce Executive Department				
Purchase Expedia 728862	218549611	General Ledger Code: 5090	200000				
15 7/29/2024 7/30/2024	Expedia 72886218549611 Expedia.Com, WA						735.85
Approved Travel for Is:	aac Rodriquez - Flight Charge - Connect	2024 Clever Devices Conference	Planning Department				
Purchase United	Officed.Com, TX	General Ledger Code: 5090	200000				
14 7/24/2024 7/26/2024	United United.Com, TX						628.82
PR 21598 - Hydration P	ackets for Maintenance Department						
Purchase Costco Whse #		General Ledger Code: 5099	900002				
13 7/24/2024 7/25/2024	Costco Whse #0441 Palm Desert, CA						62.47
PR 21598 - Hydration I	Packets for Maintenance Department						
Purchase Costco Whse #	0441	General Ledger Code: 5099	900002				
12 7/24/2024 7/25/2024	Costco Whse #0441 Palm Desert, CA						231.92
Trans Date Post Date	Merchant Name	Charge Codes		Approved	Personal	Receipt	Amount

SunLine Transit Agency

CONSENT CALENDAR

DATE: September 25, 2024 RECEIVE & FILE

TO: Finance/Audit Committee

Board of Directors

RE: Monthly Budget Variance Report for June & July 2024

Summary:

The budget variance report compares revenues and expenses to the respective line item budgets. The report identifies current monthly revenues and expenses as well as fiscal year to date (FYTD) values. The budgetary figures are represented as a straight line budget. Accordingly, the current monthly budget values are calculated by taking 1/12th of the annual budget. The FYTD budget values for the month of June 2024 are equal to 12/12^{ths} and the month of July 2024 are equal to 1/12^{ths} of the respective yearly budgets.

Year to Date Summary

- As of June 30, 2024, the Agency's FY unaudited revenues are \$437,552 or 18.17% above the FYTD budget.
- As of June 30, 2024, the Agency's FY unaudited expenditures are 2,419,632 or 5.10% below the FYTD budget.
- As of July 31, 2024, the Agency's FYTD revenues are \$62,096 or 15.22% below the FYTD budget.
- As of July 31, 2024, the Agency's FYTD expenditures are \$97,939 or 2.38% below the FYTD budget.

Monthly Spotlight

• The negative variance insurance losses for June 2024 is due to year-end recognition of insurance liabilities.

Recommendation:

Receive and file.

		(Current Month			Fiscal Year to Date		
Description	FY24 Total Budget	Actual	Budget	Positive (Negative)	FYTD Actual	FY24 FYTD Budget	Positive (Negative)	Percentage Remaining
Operating Revenues:								
Passenger Revenue	1,550,964	127,103	129,247	(2,144)	1,705,165	1,550,964	154,201	-9.9%
Other Revenue	857,170	97,522	71,431	26,091	1,140,521	857,170	283,351	-33.1%
Total Operating Revenue	2,408,134	224,626	200,678	23,948	2,845,686	2,408,134	437,552	-18.2%
Operating Expenses:								
Operator & Mechanic Salaries & Wages	9,642,603	460,691	803,550	342,860	10,002,396	9,642,603	(359,793)	-3.7%
Operator & Mechanic Overtime	1,226,000	98,083	102,167	4,084	1,387,538	1,226,000	(161,538)	-13.2%
Administration Salaries & Wages	7,318,230	319,745	609,853	290,107	6,603,902	7,318,230	714,328	9.8%
Administration Overtime	109,250	9,573	9,104	(469)	165,172	109,250	(55,922)	-51.2%
Fringe Benefits	11,566,272	663,664	963,856	300,192	9,662,704	11,566,272	1,903,568	16.5%
Communications	230,400	22,060	19,200	(2,860)	276,935	230,400	(46,535)	-20.2%
Legal Services	400,000	201,494	33,333	(168,160)	816,338	400,000	(416,338)	-104.1%
Computer/Network Software Agreement	861,455	80,950	71,788	(9,162)	765,106	861,455	96,349	11.2%
Uniforms	127,360	9,412	10,613	1,201	79,613	127,360	47,747	37.5%
Contracted Services	869,472	49,814	72,456	22,642	667,824	869,472	201,648	23.2%
Equipment Repairs	14,000	0	1,167	1,167	22,135	14,000	(8,135)	-58.1%
Security Services	370,947	11,779	30,912	19,134	359,772	370,947	11,175	3.0%
Fuel - CNG	2,530,920	127,858	210,910	83,053	1,966,092	2,530,920	564,828	22.3%
Fuel - Hydrogen	1,418,612	73,267	118,218	44,951	867,700	1,418,612	550,912	38.8%
Tires	259,155	18,339	21,596	3,257	218,327	259,155	40,828	15.8%
Office Supplies	72,285	8,638	6,024	(2,614)	56,667	72,285	15,618	21.6%
Travel/Training	163,720	24,916	13,643	(11,273)	137,617	163,720	26,103	15.9%
Repair Parts	1,874,339	327,897	156,195	(171,702)	2,192,987	1,874,339	(318,648)	-17.0%
Facility Maintenance	59,450	15,559	4,954	(10,605)	65,807	59,450	(6,357)	-10.7%
Electricity - CNG & Hydrogen	1,530,000	82,225	127,500	45,275	973,118	1,530,000	556,882	36.4%
Natural Gas	2,511,750	101,141	209,313	108,172	1,676,262	2,511,750	835,488	33.3%
Water and Gas	19,001	933	1,583	650	12,323	19,001	6,678	35.1%
Insurance Losses	1,079,253	508,588	89,938	(418,650)	2,006,606	1,079,253	(927,353)	-85.9%
Insurance Premium - Property	1,079,293	16,169	10,417	(5,753)	195,676	1,074,233	(70,676)	-56.5%
Repair Claims	85,000	0	7,083	7,083	68,045	85,000	16,955	19.9%
Fuel Taxes	114,400	11,153	9,533	(1,620)	103,974	114,400	10,426	9.1%
Other Expenses	6,880,696	576,241	573,391	(2,850)	6,530,480	6,880,696	350,216	5.1%
Self Consumed Fuel	(3,992,196)	(201,124)	(332,683)	(131,559)	(2,833,375)	(3,992,196)	(1,158,821)	29.0%
Total Operating Expenses (Before Depreciation)	47,467,374	3,619,064	3,955,615	336,550	45,047,742	47,467,374	2,419,632	5.1%
Operating Expenses in Excess of Operating Rever	nue	\$ (3,394,439)			\$ (42,202,056)			
		, , , ,			, , , , , , , ,			
Subsidies:								
Local - Measure A, Commuter 10, Haul Pass	8,456,000	637,014	704,667	67,653	7,919,809	8,456,000	536,191	6.3%
State - LTF, LCTOP	26,808,875	2,019,588	2,234,073	214,485	25,108,937	26,808,875	1,699,938	6.3%
Federal	9,794,365	737,837	816,197	78,360	9,173,309	9,794,365	621,056	6.3%
Total Subsidies	45,059,240	3,394,439	3,754,937	360,498	42,202,056	45,059,240	2,857,184	6.3%
Net Operating Gain (Loss) After Subsidies	\$ -	\$ -			\$ -			

SunLine Transit Agency Budget Variance Report June 2024 - Unaudited

		C	Current Month			Fiscal Year to Date		
Description	FY24 Total Budget	Actual	Budget	Positive (Negative)	FYTD Actual	FY24 FYTD Budget	Positive (Negative)	Percentage Remaining
Operating Expenses:				_				
Wages & Benefits	29,862,355	1,551,757	2,488,530	936,773	27,821,712	29,862,355	2,040,643	6.8%
Services	5,640,551	621,761	470,046	(151,715)	5,433,568	5,640,551	206,983	3.7%
Fuels & Lubricants	4,115,207	209,683	342,934	133,251	3,036,770	4,115,207	1,078,437	26.2%
Tires	259,155	18,339	21,596	3,257	218,327	259,155	40,828	15.8%
Materials and Supplies	2,362,068	380,800	196,839	(183,961)	2,626,665	2,362,068	(264,597)	-11.2%
Utilities	4,406,531	218,411	367,211	148,800	3,042,993	4,406,531	1,363,538	30.9%
Casualty & Liability	3,309,926	697,795	275,827	(421,968)	4,531,380	3,309,926	(1,221,454)	-36.9%
Taxes and Fees	114,400	11,153	9,533	(1,620)	103,974	114,400	10,426	9.1%
Miscellaneous Expenses	1,389,377	110,490	115,781	5,291	1,065,726	1,389,377	323,651	23.3%
Self Consumed Fuel	(3,992,196)	(201,124)	(332,683)	(131,559)	(2,833,375)	(3,992,196)	(1,158,821)	29.0%
Total Operating Expenses (Before Depreciation)	47,467,374	3,619,064	3,955,615	336,550	45,047,742	47,467,374	2,419,632	5.1%
Revenues:								
Passenger Revenue	1,550,964	127,103	129,247	(2,144)	1,705,165	1,550,964	154,201	-9.9%
Other Revenue	857,170	97,522	71,431	26,091	1,140,521	857,170	283,351	-33.1%
Total Operating Revenue	2,408,134	224,626	200,678	23,948	2,845,686	2,408,134	437,552	-18.2%
Net Operating Gain (Loss)		\$ (3,394,439)			\$ (42,202,056)			
Subsidies:								
Local - Measure A, Commuter 10, Haul Pass	8,456,000	637,014	704,667	67,653	7.919.809	8,456,000	536,191	6.3%
State - LTF, LCTOP	26,808,875	2,019,588	2,234,073	214,485	25,108,937	26,808,875	1,699,938	6.3%
Federal - CMAQ,5307,5309,5310,5311,5311(f),5312	9,794,365	737,837	816,197	78,360	9,173,309	9,794,365	621,056	6.3%
Total Subsidies	45,059,240	3,394,439	3,754,937	360,498	42,202,056	45,059,240	2,857,184	6.3%
Net Operating Gain (Loss) After Subsidies	\$ -	\$ -			\$ -			

Passenger Revenue

- The favorable variance in passenger revenue is due to higher than anticipated ridership for FY24.
- As of June, ridership was at 2.0% above FY23 FYTD totals.
- Total system ridership was 52,777 trips above FY23 FYTD amounts.

Ridershin

Macisinp							
	FY23-June	FY24-June	Variance	%∆			
Fixed Route	207,771	197,700	(10,071)	-4.8%			
Paratransit	10,211	9,032	(1,179)	-11.5%			
SolVan	1,868	1,959	91	4.9%			
SunRide	1,135	1,787	652	57.4%			
System Total	220,985	210,478	(10,507)	-4.8%			

Ridership

	FYTD-FY23	FYTD-FY24	Variance	%∆
Fixed Route	2,559,429	2,585,789	26,360	1.0%
Paratransit	110,154	119,492	9,338	8.5%
SolVan	19,972	23,738	3,766	18.9%
SunRide	9,122	22,435	13,313	145.9%
System Total	2,698,677	2,751,454	52,777	2.0%

Other Revenue

• The positive variance in other revenue is primarily due to outside fuel sales of CNG.

Operator & Mechanic Salaries & Wages

• The unfavorable variance in wages is primarily due to unexpected arbitration awards.

Operator & Mechanic Overtime

• The unfavorable variance is primarily attributed to overtime due to the vehicle maintenance as needed.

Administration Salaries & Wages

• The favorable variance in administrative salaries and wages is primarily attributed to vacancies.

Administration Overtime

• The unfavorable variance is primarily attributed to overtime in the Operations and Maintenance departments.

Fringe Benefits

• Savings in fringe benefit expenditures are associated with vacancies across the Agency.

Communications

• Communication expenses are trending over budget due to the temporary increase in fixed route fleet size due to H2 fuel availability.

Legal Services

Uniforms

• Legal services have had higher expenses due to legal representation for labor issues.

Computer/Network Software Agreement

• Software agreement expenditures are dependent on annual renewals of software agreements.

Savings in uniform expenditures are related to fewer employees utilizing the entire uniform allowance.

Contracted Services

• Savings in contract services costs are primarily attributed to marketing and towing services.

Equipment Repairs

• The unfavorable balance in equipment repair costs are primarily associated with unexpected vehicle lift repairs conducted in March.

Security Services

• Security services are within budget due to a reduction in services in February 2024.

Fuel - CNG

• The positive variance is primarily attributed to fewer actual miles over budgeted estimates for FY24.

Fuel - Hydrogen

• The savings in hydrogen fuel is primarily attributed to lower usage of hydrogen fixed route vehicles as the agency is not utilizing the full fleet due to fueling issues.

Tires

• Tire expenses are less than anticipated due to fewer miles driven in FY24.

Office Supplies

• Office supply expenses are within an acceptable range of the budget.

Travel/Training

• The favorable variance for travel & training savings can be attributed to different times at which training sessions are attended.

Repair Parts

• The unfavorable variance is due to higher than usual repairs for fixed route vehicles in the month of December, January, February, April and June.

Facility Maintenance

• Facility maintenance expenses are within an acceptable range of the budget.

Electricity - CNG & Hydrogen

• Electricity - CNG & Hydrogen expenses are less than anticipated due to fewer miles driven in FY24.

Natural Gas

• The positive variance is primarily attributed to lower usage of CNG fixed route vehicles over budgeted estimates for FY24.

Water and Gas

• Water and gas expenses are within an acceptable range of the budget.

Insurance Losses

• The negative variance is primarily due FYTD a reconciliation of insurance losses with the risk pool.

Insurance Premium - Property

• Insurance premiums for property increased exceeding budgeted amount.

Repair Claims

• Repair claim expenses are below budget due to fewer than anticipated collision repairs.

Fuel Taxes

• Fuel tax expenses increased due to an increase in outside fuel sales.

Other Expenses

• The favorable variance is primarily due to YTD savings in contracted services.

Self-Consumed Fuel

• The variance in primarily due to less than anticipated fuel utilized by the Agency.

SunLine Transit Agency Budget Variance Report **July 2024**

		Current Month			Fiscal Year to Date			
Description	FY25 Total Budget	Actual	Budget	Positive (Negative)	FYTD Actual	FY25 FYTD Budget	Positive (Negative)	Percentage Remaining
Operating Revenues:								
Passenger Revenue	1,816,893	137,807	151,408	(13,600)	137,807	151,408	(13,600)	92.4%
Other Revenue	3,078,163	208,018	256,514	(48,496)	208,018	256,514	(48,496)	93.2%
Total Operating Revenue	4,895,056	345,825	407,921	(62,096)	345,825	407,921	(62,096)	92.9%
Operating Expenses:								
Operator & Mechanic Salaries & Wages	11,239,225	916,196	936,602	20,406	916,196	936,602	20,406	91.8%
Operator & Mechanic Overtime	1,241,785	143,881	103,482	(40,399)	143,881	103,482	(40,399)	88.4%
Administration Salaries & Wages	7,861,873	591,540	655,156	63,616	591,540	655,156	63,616	92.5%
Administration Overtime	125,061	16,247	10,422	(5,825)	16,247	10,422	(5,825)	87.0%
Fringe Benefits	11,105,305	909,014	925,442	16,428	909,014	925,442	16,428	91.8%
Communications	287,782	21,939	23,982	2,043	21,939	23,982	2,043	92.4%
Legal Services	687,176	118,083	57,265	(60,819)	118,083	57,265	(60,819)	82.8%
Computer/Network Software Agreement	796,582	74,048	66,382	(7,666)	74,048	66,382	(7,666)	90.7%
Uniforms	99,824	(1,584)	8,319	9,903	(1,584)	8,319	9,903	101.6%
Contracted Services	1,556,640	49,206	129,720	80,514	49,206	129,720	80,514	96.8%
Equipment Repairs	26,500	5,158	2,208	(2,949)	5,158	2,208	(2,949)	80.5%
Security Services	168,000	12,206	14,000	1,794	12,206	14,000	1,794	92.7%
Fuel - CNG	1,920,006	161,428	160,001	(1,427)	161,428	160,001	(1,427)	91.6%
Fuel - Hydrogen	1,443,827	109,487	120,319	10,832	109,487	120,319	10,832	92.4%
Tires	234,000	14,582	19,500	4,918	14,582	19,500	4,918	93.8%
Office Supplies	76,260	4,007	6,355	2,348	4,007	6,355	2,348	94.7%
Travel/Training	248,200	10,878	20,683	9,805	10,878	20,683	9,805	95.6%
Repair Parts	2,008,500	106,341	167,375	61,034	106,341	167,375	61,034	94.7%
Facility Maintenance	87,000	4,851	7,250	2,399	4,851	7,250	2,399	94.4%
Electricity - CNG & Hydrogen	1,090,000	64,719	90,833	26,114	64,719	90,833	26,114	94.1%
Natural Gas	2,030,000	129,333	169,167	39,833	129,333	169,167	39,833	93.6%
Water and Gas	16,000	956	1,333	37,033	956	1,333	37,033	94.0%
Insurance Losses	1,235,000	77,952	102,917	24,965	77,952	102,917	24,965	93.7%
Insurance Premium - Property	200,000	19,200	16,667	(2,534)	19,200	16,667	(2,534)	90.4%
Repair Claims	100,000	19,200	8,333	8,333	19,200	8,333	8,333	100.0%
Fuel Taxes	124,500	8,759	10,375	1,616	8,759	10,375	1,616	93.0%
Other Expenses	7,470,578	664,652	622,548	(42,104)	664,652	622,548	(42,104)	93.0%
Self Consumed Fuel	(4,062,246)	(212,902)	(338,521)	(125,619)	(212,902)	(338,521)	(125,619)	91.1%
Total Operating Expenses (Before Depreciation)	49,417,378	4,020,175	4,118,115	97,939	4,020,175	4,118,115	97,939	91.9%
Operating Expenses in Excess of Operating Rever	nue	\$ (3,674,350)			\$ (3,674,350)			
Coheliller								
Subsidies:	8,419,000	694,805	701,583	6,778	694,805	701 502	6,778	91.7%
Local						701,583		
State	30,588,336	2,524,402	2,549,028	24,626	2,524,402	2,549,028	24,626	91.7%
Federal Subsidies	5,514,986	455,142	459,582	4,440	455,142	459,582	4,440	91.7%
Total Subsidies	44,522,322	3,674,350	3,710,194	35,843	3,674,350	3,710,194	35,843	91.7%
Net Operating Gain (Loss) After Subsidies	\$ (0)	\$ -			\$ -			

SunLine Transit Agency Budget Variance Report **July 2024**

			Current Month			Fiscal Year to Date	;	
Description	FY25 Total Budget	Actual	Budget	Positive (Negative)	FYTD Actual	FY25 FYTD Budget	Positive (Negative)	Percentage Remaining
Operating Expenses:								
Wages & Benefits	31,574,749	2,576,878	2,631,229	54,351	2,576,878	2,631,229	54,351	91.8%
Services	6,923,050	562,138	576,921	14,783	562,138	576,921	14,783	91.9%
Fuels & Lubricants	3,581,133	284,808	298,428	13,619	284,808	298,428	13,619	92.0%
Tires	234,000	14,582	19,500	4,918	14,582	19,500	4,918	93.8%
Materials and Supplies	2,602,460	147,692	216,872	69,180	147,692	216,872	69,180	94.3%
Utilities	3,554,000	231,669	296,167	64,497	231,669	296,167	64,497	93.5%
Casualty & Liability	3,678,540	316,845	306,545	(10,300)	316,845	306,545	(10,300)	91.4%
Taxes and Fees	124,500	8,759	10,375	1,616	8,759	10,375	1,616	93.0%
Miscellaneous Expenses	1,207,192	89,706	100,599	10,893	89,706	100,599	10,893	92.6%
Self Consumed Fuel	(4,062,246)	(212,902)	(338,521)	(125,619)	(212,902)	(338,521)	(125,619)	94.8%
Total Operating Expenses (Before Depreciation)	49,417,378	4,020,175	4,118,115	97,939	4,020,175	4,118,115	97,939	91.9%
Revenues:								
Passenger Revenue	1,816,893	137,807	151,408	(13,600)	137,807	151,408	(13,600)	92.4%
Other Revenue	3,078,163	208,018	256,514	(48,496)	208,018	256,514	(48,496)	
Total Operating Revenue	4,895,056	345,825	407,921	(62,096)	345,825	407,921	(62,096)	
Net Operating Gain (Loss)		\$ (3,674,350)			\$ (3,674,350)			
Subsidies:								
Local	8,419,000	694,805	701,583	6,778	694,805	701,583	6.778	91.7%
State	30,588,336	2,524,402	2,549,028	24,626	2,524,402	2,549,028	24,626	91.7%
Federal	5,514,986	455,142	459,582	4,440	455,142	459,582	4,440	91.7%
Total Subsidies	44,522,322	3,674,350	3,710,194	35,843	3,674,350	3,710,194	35,843	91.7%
Net Operating Gain (Loss) After Subsidies	\$ (0)	\$ -			\$ -			

Passenger Revenue

- The unfavorable variance in passenger revenue is due to lower summer ridership.
- As of July, ridership was at 4.0% above FY24 FYTD totals.
- Total system ridership was 7,912 trips above FY24 FYTD amounts.

Ridershin

Muciship						
	FY24-July	FY25-July	Variance	%∆		
Fixed Route	186,280	193,744	7,464	4.0%		
Paratransit	9,836	9,493	(343)	-3.5%		
SunRide	1,228	2,019	791	64.4%		
System Total	197,344	205,256	7,912	4.0%		

Ridership

	FYTD-FY24	FYTD-FY25	Variance	%∆
Fixed Route	186,280	193,744	7,464	4.0%
Paratransit	9,836	9,493	(343)	-3.5%
SunRide	1,228	2,019	791	64.4%
System Total	197,344	205,256	7,912	4.0%

Other Revenue

• The unfavorable variance in other revenue is primarily due to fewer emission credits sold in July.

Operator & Mechanic Salaries & Wages

• Operator and mechanic wages are within an acceptable range of the budget.

Operator & Mechanic Overtime

• The unfavorable variance is primarily attributed to required overtime to work on vehicles in maintenance.

Administration Salaries & Wages

• The favorable variance in administrative salaries and wages is primarily attributed to vacancies.

Administration Overtime

• The unfavorable variance is primarily attributed to premium pay related to the 4th of July holiday and overtime in the Maintenance department.

Fringe Benefits

Savings in fringe benefit expenditures are associated with vacancies across the Agency.

Communications

• Communication expenses are within an acceptable range of the budget.

Legal Services

Uniforms

Legal services have had higher expenses due to legal representation for labor issues.

Computer/Network Software Agreement

• Software agreement expenditures are dependent on annual renewals of software agreements.

Savings in uniform expenditures are related to fewer employees utilizing the entire uniform allowance.

Contracted Services

• Savings in contract services costs are primarily attributed to budgeted operating and maintenance costs for the liquid hydrogen station that were not incurred as of July.

Equipment Repairs

• The unfavorable balance in equipment repair costs is primarily attributed to vehicle lift inspections.

Security Services

Security services are within an acceptable range of the budget.

Fuel - CNG

Tires

• Fuel CNG expenses are within an acceptable range of the budget.

Fuel - Hydrogen

The savings in hydrogen fuel is primarily attributed to lower usage of hydrogen fixed route vehicles as the agency is not utilizing the full fleet.

• Tire expenses are less than anticipated due to fewer miles driven in FY25.

Office Supplies

• Office supply expenses are within an acceptable range of the budget.

Travel/Training

• The favorable variance for travel & training savings can be attributed to different times at which training sessions are attended.

Repair Parts

• The favorable variance is due to lower than usual repairs for the month of July.

Facility Maintenance

• Facility maintenance expenses are within an acceptable range of the budget.

Electricity - CNG & Hydrogen

• Electricity - CNG & Hydrogen expenses are less than anticipated use in July.

Natural Gas

• The positive variance is primarily attributed to lower usage of CNG fixed route vehicles over budgeted estimates for FY25.

Water and Gas

• Water and gas expenses are within an acceptable range of the budget.

Insurance Losses

• Insurance losses are within an acceptable range of the budget.

Insurance Premium - Property

• Insurance premiums are within an acceptable range of the budget.

Repair Claims

• Repair claim expenses are below budget due to fewer than anticipated collision repairs.

Fuel Taxes

• Fuel tax expenses are within an acceptable range of the budget.

Other Expenses

• The favorable variance is primarily due to consulting services in maintenance related to key management vacancies.

Self-Consumed Fuel

• The variance in primarily due to less than anticipated fuel utilized by the Agency.

SunLine Transit Agency

CONSENT CALENDAR

DATE: September 25, 2024 RECEIVE & FILE

TO: Finance/Audit Committee

Board of Directors

RE: Contracts Signed between \$25,000 and \$250,000 for July 2024

Summary:

In accordance with Chapter 2, Section 1.2 of the Procurement Policy, the attached report summarizes SunLine's contracts, purchase orders and amendments signed in excess of \$25,000 and less than \$250,000. This ensures the Board is aware of the obligations entered into under the CEO/General Manager's authority.

There were six (6) agreements executed in July 2024 between \$25,000 and \$250,000:

Vendor	Purpose	Amount
Plaza Towing	Towing Services	\$130,000.00
Specialty Field Services	Fuel Cell Onsite Repair	\$40,000.00
Summit Studios	Special Feature Show	\$29,300.00
BMI Consulting	Public Works Support	\$25,000.00
Joseph Friend	IT Consulting	\$50,000.00
American Heart Assoc.	Sponsorship	\$105,000.00

August 2024

Vendor	Purpose	Amount
Strong's Enterprises	Truck Upfitter	\$32,649.42
JE Strategies	Legislative Services	\$203,400.00
Golden Star Technologies	Cisco Switches (PO)	\$47,822.14
Palmer Kazanjian Wohl Hodson	Legal Services (Amend)	\$46,000.00

Recommendation:

Receive and file.

Contracts Signed Between \$25,000 and \$250,000 July 2024

Vendor	Product/Service	Need	Budgeted	Budgeted Amount	Cost	Туре
Plaza Towing	Bus Towing	Bus Towing	FY25 FY26	\$130,000.00	\$130,000.00	Agreement
Specialty Field Services	Fuel Cell (FC) Repairs	On-Site FC Repairs	FY25	\$40,000.00	\$40,000.00	Agreement
Summit Studios	Feature Show	Marketing	FY25	\$29,300.00	\$29,300.00	Agreement
BMI Consulting	Engineering Support	Public Works Consultant	FY25	\$25,000.00	\$25,000.00	Agreement
Joseph Friend	IT Support	IT Systems Support	FY25	\$50,000.00	\$50,000.00	Agreement
American Heart Assoc.	Sponsorship	Sponsorship	FY25 FY26 FY27	\$105,000.00	\$105,000.00	Agreement

SunLine Transit Agency

CONSENT CALENDAR

DATE: September 25, 2024 RECEIVE & FILE

TO: Finance/Audit Committee

Board of Directors

RE: Union & Non-Union Pension Investment Asset Summary June & July 2024

Summary:

The pension asset summary demonstrates the market value of all assets as well as the total asset allocation for SunLine's union and non-union retirement plans. The following table states the target and range values for asset allocations based on the current investment policy:

Ass	et Class	Target	Range
Growth Assets			
	Domestic Equity	36.0%	16% – 56%
	International Equity	19.0%	0% - 39%
	Other		0% – 20%
Income Assets			
	Fixed Income	45.0%	25% - 65%
	Other	0.0%	0% – 20%
Real Return Assets		0.0%	0% – 20%
Cash Equivalent	ts	0.0%	0% – 20%

For the month of June, SunLine's investments fell within the approved range of investment type for the union and non-union assets.

Union

Ass	et Class	Actual	Range
Growth Assets			
	Domestic Equity	32.6%	16% – 56%
	International Equity	18.0%	0% - 39%
	Other	4.8%	0% – 20%
Income Assets			
	Fixed Income	38.6%	25% - 65%
	Other	4.8%	0% – 20%
Real Return Assets		0.0%	0% – 20%
Cash Equivalent	ts	1.3%	0% – 20%

Non-Union

Asset Class		Actual	Range	
Growth Assets				
	Domestic Equity	32.3%	16% – 56%	
	International Equity	18.0%	0% - 39% 0% - 20%	
	Other	4.8%		
Income Assets				
	Fixed Income	38.8%	25% - 65%	
	Other		0% – 20%	
Real Return Assets		0.0%	0% – 20%	
Cash Equivalents		1.4%	0% – 20%	

For the month of June, the market value of assets increased by \$525,669 and \$548,034 for the union and non-union plans, respectively.

Month to Month Asset Comparison

Month	Market Value - Union	Market Value – Non-Union		
May 2024	\$41,340,996	\$41,290,648		
June 2024	\$41,866,665	\$41,838,682		
Increase (Decrease)	\$525,669	\$548,034		

For the month of July, SunLine's investments fell within the approved range of investment type for the union and non-union assets.

Union

Ass	et Class	Actual	Range	
Growth Assets	rowth Assets			
	Domestic Equity	32.6%	16% – 56%	
	International Equity	18.1%	0% - 39%	
	Other	4.7%	0% – 20%	
Income Assets				
	Fixed Income	38.7%	25% - 65%	
Other		4.7%	0% – 20%	
Real Return Assets		0.0%	0% – 20%	
Cash Equivalents		1.2%	0% – 20%	

Non-Union

Asset Class		Actual	Range	
Growth Assets	Growth Assets			
	Domestic Equity	32.3%	16% – 56%	
	International Equity	18.0%	0% - 39%	
	Other	4.7%	0% – 20%	

Income Assets			
	Fixed Income	38.9%	25% - 65%
	Other	4.7%	0% – 20%
Real Return Assets		0.0%	0% – 20%
Cash Equivalents		1.4%	0% – 20%

For the month of July, the market value of assets increased by \$784,724 and \$786,473 for the union and non-union plans, respectively.

Month to Month Asset Comparison

Month	Market Value - Union	Market Value - Non-Union
June 2024	\$41,866,665	\$41,838,682
July 2024	\$42,651,389	\$42,625,155
Increase (Decrease)	\$784,724	\$786,473

Recommendation:

Receive and file.

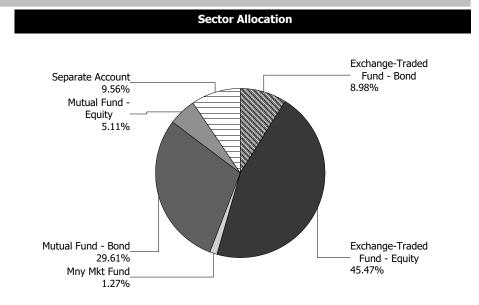


Portfolio Summary and Statistics

For the Month Ending June 30, 2024

SUNLINE EMPLOYEES RETIREMENT BARGAINING -

	Account Summary		
Description	Par Value	Market Value	Percent
Separate Account	3,301,329.97	4,001,512.73	9.56
Mutual Fund - Equity	94,242.86	2,137,430.51	5.11
Mutual Fund - Bond	1,292,613.21	12,397,189.26	29.61
Money Market Mutual Fund	530,588.39	530,588.39	1.27
Exchange-Traded Fund - Equity	143,913.00	19,041,160.48	45.47
Exchange-Traded Fund - Bond	45,630.00	3,758,783.13	8.98
Managed Account Sub-Total	5,408,317.43	41,866,664.50	100.00%
Accrued Interest		0.00	
Total Portfolio	5,408,317.43	41,866,664.50	
Unsettled Trades	0.00	0.00	





Detail of Securities Held & Market Analytics

For the Month Ending June 30, 2024

SUNLINE EMPLOYEES RETIREM	ENT BARGA	INING -							
Security Type/Description Dated Date/Coupon/Maturity	CUSIP	Ticker	Shares	Average Cost/Share	Original Cost	Market Price	Market Value	Unreal G/L on Cost	Percentage
Exchange-Traded Fund - Bond									
ISHARES CORE U.S. AGGREGATE	464287226	AGG	17,918.00	98.65	1,767,610.70	97.07	1,739,300.26	(28,310.44	4.15
ISHARES CORE U.S. AGGREGATE	464287226	AGG	3,322.00	99.13	329,309.86	97.07	322,466.54	(6,843.32	.) 0.77
ISHARES CORE U.S. AGGREGATE	464287226	AGG	3,307.00	96.41	318,827.87	97.07	321,010.49	2,182.62	0.77
ISHARES CORE U.S. AGGREGATE	464287226	AGG	6,446.00	92.77	597,994.78	97.07	625,713.22	27,718.44	1.49
ISHARES INTERMEDIATE-TERM CO	464288638	IGIB	7,097.00	50.33	357,192.01	51.26	363,792.22	6,600.21	0.83
ISHARES INTERMEDIATE-TERM CO	464288638	IGIB	2,389.00	60.31	144,080.59	51.26	122,460.14	(21,620.45	0.29
ISHARES INTERMEDIATE-TERM CO	464288638	IGIB	1,146.00	61.13	70,054.98	51.26	58,743.96	(11,311.02	0.14
ISHARES INTERMEDIATE-TERM CO	464288638	IGIB	965.00	61.01	58,874.65	51.26	49,465.90	(9,408.75	0.12
ISHARES INTERMEDIATE-TERM CO	464288638	IGIB	1,776.00	57.68	102,441.46	51.26	91,037.76	(11,403.70	0.22
ISHARES INTERMEDIATE-TERM CO	464288638	IGIB	633.00	56.99	36,074.67	51.26	32,447.58	(3,627.09	0.08
ISHARES INTERMEDIATE-TERM CO	464288638	IGIB	631.00	56.69	35,771.39	51.26	32,345.06	(3,426.33	0.08
Security Type Sub-Total			45,630.00)	3,818,232.96	747.10	3,758,783.13	(59,449.83) 8.98
Exchange-Traded Fund - Equity									
VANGUARD FTSE DEVELOPED MARKETS ETF	921943858	VEA	2,614.00	37.17	97,162.38	49.42	129,183.88	32,021.50	0.31
VANGUARD FTSE DEVELOPED MARKETS ETF	921943858	VEA	2,193.00	42.18	92,500.74	49.42	108,378.06	15,877.32	0.26
VANGUARD FTSE DEVELOPED MARKETS ETF	921943858	VEA	4,430.00	49.81	220,658.30	49.42	218,930.60	(1,727.70	0.52
VANGUARD FTSE DEVELOPED MARKETS ETF	921943858	VEA	6,816.00	38.86	264,869.76	49.42	336,846.72	71,976.96	0.80
VANGUARD FTSE DEVELOPED MARKETS ETF	921943858	VEA	2,629.00	39.68	104,318.72	49.42	129,925.18	25,606.46	0.3
VANGUARD TOTAL INTL STOCK	921909768	VXUS	6,979.00	65.37	456,217.23	60.30	420,833.70	(35,383.53	1.03
VANGUARD TOTAL INTL STOCK	921909768	VXUS	3,480.00	52.07	181,203.60	60.30	209,844.00	28,640.40	0.50
VANGUARD TOTAL INTL STOCK	921909768	VXUS	1,834.00	54.46	99,879.64	60.30	110,590.20	10,710.56	0.20
VANGUARD TOTAL INTL STOCK	921909768	VXUS	6,003.00	61.64	370,024.92	60.30	361,980.90	(8,044.02	0.80
VANGUARD TOTAL INTL STOCK	921909768	VXUS	18,820.00	47.87	900,909.64	60.30	1,134,846.00	233,936.36	2.7
VANGUARD TOTAL INTL STOCK	921909768	VXUS	593.00	56.01	33,213.93	60.30	35,757.90	2,543.97	0.09
VANGUARD TOTAL INTL STOCK	921909768	VXUS	2,586.00	56.20	145,333.20	60.30	155,935.80	10,602.60	0.37
VANGUARD TOTAL INTL STOCK	921909768	VXUS	553.00	64.35	35,585.55	60.30	33,345.90	(2,239.65	0.08
VANGUARD TOTAL INTL STOCK	921909768	VXUS	2,875.00	51.82	148,982.21	60.30	173,362.50	24,380.29	0.41
VANGUARD TOTAL INTL STOCK	921909768	VXUS	2,586.00	56.53	146,186.58	60.30	155,935.80	9,749.22	0.37
VANGUARD TOTAL INTL STOCK	921909768	VXUS	17,752.00	52.12	925,234.24	60.30	1,070,445.60	145,211.36	2.56

PFM Asset Management LLC

Account Page **3**



For the Month Ending June 30, 2024

SUNLINE EMPLOYEES RETIREME	ENT BARGA	INING -							
Security Type/Description Dated Date/Coupon/Maturity	CUSIP	Ticker	Shares	Average Cost/Share	Original Cost	Market Price	Market Value	Unreal G/L on Cost	Percentage
Exchange-Traded Fund - Equity									
VANGUARD TOTAL INTL STOCK	921909768	VXUS	8,244.00	52.51	432,892.44	60.30	497,113.20	64,220.76	1.19
VANGUARD TOTAL INTL STOCK	921909768	VXUS	1,932.00	53.54	103,439.28	60.30	116,499.60	13,060.32	0.28
VANGUARD TOTAL STOCK MKT ETF	922908769	VTI	4,809.00	195.76	941,409.84	267.51	1,286,455.59	345,045.75	3.06
VANGUARD TOTAL STOCK MKT ETF	922908769	VTI	624.00	198.24	123,701.76	267.51	166,926.24	43,224.48	0.40
VANGUARD TOTAL STOCK MKT ETF	922908769	VTI	20,572.00	204.04	4,197,510.88	267.51	5,503,215.72	1,305,704.84	13.14
VANGUARD TOTAL STOCK MKT ETF	922908769	VTI	433.00	233.92	101,287.36	267.51	115,831.83	14,544.47	0.28
VANGUARD TOTAL STOCK MKT ETF	922908769	VTI	625.00	199.58	124,737.50	267.51	167,193.75	42,456.25	0.40
VANGUARD TOTAL STOCK MKT ETF	922908769	VTI	2,772.00	225.33	624,614.76	267.51	741,537.72	116,922.96	1.77
VANGUARD TOTAL STOCK MKT ETF	922908769	VTI	2,635.00	261.82	689,895.70	267.51	704,888.85	14,993.1!	1.68
VANGUARD TOTAL STOCK MKT ETF	922908769	VTI	276.00	216.58	59,776.08	267.51	73,832.76	14,056.68	0.18
VANGUARD TOTAL STOCK MKT ETF	922908769	VTI	1,546.00	226.21	349,720.35	267.51	413,570.46	63,850.1	0.99
VANGUARD TOTAL STOCK MKT ETF	922908769	VTI	15,938.00	169.04	2,694,159.52	267.51	4,263,574.38	1,569,414.86	10.18
VANGUARD TOTAL STOCK MKT ETF	922908769	VTI	764.00	191.49	146,298.36	267.51	204,377.64	58,079.28	0.49
Security Type Sub-Total			143,913.00		14,811,724.47	3,973.61	19,041,160.48	4,229,436.01	45.46
Money Market Mutual Fund									
FIRST AMERICAN GOVERNMENT OBLIGATION - Z	31846V567	FGZXX	530,588.39	1.00	530,588.39	1.00	530,588.39	0.00) 1.27
Security Type Sub-Total			530,588.39		530,588.39	1.00	530,588.39	0.00	1.27
Mutual Fund - Bond									
BAIRD CORE PLUS BOND - INST	057071870	BCOIX	455,090.26	10.95	4,980,965.24	9.99	4,546,351.69	(434,613.55	5) 10.86
BBH LIMITED DURATION I	05528X851	BBBIX	0.03	10.29	0.35	10.33	0.35	0.00	0.00
DOUBLELINE CORE FIXED INCOME I	258620301	DBLFX	192,163.41	10.48	2,013,770.10	9.10	1,748,687.01	(265,083.09) 4.18
MAINSTAY MACKAY HIGH YIELD CORP BD R6	56063N881	MHYSX	131,744.71	5.18	683,002.52	5.14	677,167.83	(5,834.69) 1.62
PRUDENTIAL TOTAL RETRN BND-Q	74440B884	PTRQX	308,547.04	13.47	4,157,574.58	11.84	3,653,196.92	(504,377.66	8.73
VOYA INTERMEDIATE BOND R6	92913L569	IIBZX	205,067.76	10.05	2,061,657.67	8.64	1,771,785.46	(289,872.21) 4.23
Security Type Sub-Total			1,292,613.21		13,896,970.46	55.04	12,397,189.26	(1,499,781.20) 29.62

PFM Asset Management LLC



For the Month Ending June 30, 2024

SUNLINE EMPLOYEES RETIREME	ENT BARGAI	NING -							
Security Type/Description Dated Date/Coupon/Maturity	CUSIP	Ticker	Shares	Average Cost/Share	Original Cost	Market Price	Market Value	Unreal G/L on Cost	Percentage
Mutual Fund - Equity									
GOLDMAN SACHS GQG PTNRS INTL OPPS INSTL	38147N293	GSIMX	34,602.0	3 19.28	667,118.97	23.18	802,075.00	134,956.03	1.92
HARDING LOEVNER INTERNATIONAL EQUITY POR	412295107	HLMIX	18,363.0	9 28.95	531,566.14	26.36	484,050.95	(47,515.19	1.16
HRTFRD SCHR EM MRKT EQ-SDR	41665H789	SEMTX	20,199.8	3 15.19	306,926.65	17.08	345,013.16	38,086.5	0.82
JENSEN QUALITY GROWTH-Y	476313408	JENYX	0.0	66.67	0.02	62.16	0.02	0.00	0.00
JOHCM INTERNATIONAL SELECT I	46653M849	JOHIX	21,077.9	1 26.06	549,380.76	24.02	506,291.38	(43,089.38	3) 1.21
Security Type Sub-Total			94,242.80	5	2,054,992.54	152.80	2,137,430.51	82,437.97	5.11
Separate Account									
ATEL PRIVATE DEBT PARTNERS II	ATEL00019	SA406	21,070.0	1.00	21,070.00	91.39	19,255.12	(1,814.88	3) 0.05
ATEL PRIVATE DEBT PARTNERS II	ATEL00019	SA406	45,325.0	1.00	45,325.00	91.39	41,420.89	(3,904.1	0.10
ATEL PRIVATE DEBT PARTNERS II	ATEL00019	SA406	49,000.0	1.00	49,000.00	91.39	44,779.34	(4,220.66	0.11
ATEL PRIVATE DEBT PARTNERS II	ATEL00019	SA406	24,500.0	1.00	24,500.00	91.39	22,389.67	(2,110.33	0.05
ATEL PRIVATE DEBT PARTNERS II	ATEL00019	SA406	49,000.0	1.00	49,000.00	91.39	44,779.34	(4,220.66	0.11
ATEL PRIVATE DEBT PARTNERS II	ATEL00019	SA406	45,325.0	1.00	45,325.00	91.39	41,420.88	(3,904.12	2) 0.10
ATEL PRIVATE DEBT PARTNERS II	ATEL00019	SA406	45,325.0	1.00	45,325.00	91.39	41,420.88	(3,904.12	2) 0.10
ATEL PRIVATE DEBT PARTNERS II	ATEL00019	SA406	45,325.0	1.00	45,325.00	91.39	41,420.89	(3,904.1	0.10
ATEL PRIVATE DEBT PARTNERS II	ATEL00019	SA406	45,325.0	1.00	45,325.00	91.39	41,420.89	(3,904.1	0.10
ATEL PRIVATE DEBT PARTNERS II	ATEL00019	SA406	8,379.7	4 1.00	8,379.74	91.39	7,657.94	(721.80	0.02
ATEL PRIVATE DEBT PARTNERS II	ATEL00019	SA406	49,980.0	1.00	49,980.00	91.39	45,674.92	(4,305.08	0.11
GOLUB CAPITAL PARTNERS INT'L XIV	GOLUB0090	SA467	180,000.0	1.00	180,000.00	114.14	205,449.34	25,449.3	0.49
GOLUB CAPITAL PARTNERS INT'L XIV	GOLUB0090	SA467	1,239,328.0	1.00	1,239,328.00	114.14	1,414,550.66	175,222.60	3.38
NB SECONDARY OPPORTUNITIES V OFFSHORE	NBSOFV007	SA425	191,676.0	7 1.00	191,676.07	136.91	262,418.09	70,742.0	0.63
NB SECONDARY OPPORTUNITIES V OFFSHORE	NBSOFV007	SA425	252,000.0	1.00	252,000.00	136.91	345,005.81	93,005.8	0.82
NB SECONDARY OPPORTUNITIES V OFFSHORE	NBSOFV007	SA425	127,930.5	7 1.00	127,930.57	136.91	175,145.99	47,215.4	0.42
NB SECONDARY OPPORTUNITIES V OFFSHORE	NBSOFV007	SA425	105,000.0	1.00	105,000.00	136.91	143,752.42	38,752.4	0.34

PFM Asset Management LLC



For the Month Ending June 30, 2024

SUNLINE EMPLOYEES RETIRE	MENT BARGAI	NING							
Security Type/Description Dated Date/Coupon/Maturity	CUSIP	Ticker	Shares	Average Cost/Share	Original Cost	Market Price	Market Value	Unreal G/L on Cost	Percentage
Separate Account									
NB SECONDARY OPPORTUNITIES V OFFSHORE	NBSOFV007	SA425	180,319.43	1.00	180,319.43	136.91	246,870.04	66,550.6	0.59
NB SECONDARY OPPORTUNITIES V OFFSHORE	NBSOFV007	SA425	309,750.00	1.00	309,750.00	136.91	424,069.64	114,319.64	1.01
NB SECONDARY OPPORTUNITIES V OFFSHORE	NBSOFV007	SA425	130,837.59	1.00	130,837.59	136.91	179,125.91	48,288.32	0.43
NB SECONDARY OPPORTUNITIES V OFFSHORE	NBSOFV007	SA425	8,933.57	1.00	8,933.57	136.91	12,230.69	3,297.12	2 0.03
NB SECONDARY OPPORTUNITIES V OFFSHORE	NBSOFV007	SA425	147,000.00	1.00	147,000.00	136.91	201,253.38	54,253.38	0.48
Security Type Sub-Total			3,301,329.97		3,301,329.97	2,465.69	4,001,512.73	700,182.76	5 9.57
Managed Account Sub-Total			5,408,317.43		38,413,838.79	7,395.24	41,866,664.50	3,452,825.71	100.01
Securities Sub-Total			\$5,408,317.43		\$38,413,838.79	\$7,395.24	\$41,866,664.50	\$3,452,825.71	100.01%
Accrued Interest							\$0.00		

Total Investments \$41,866,664.50

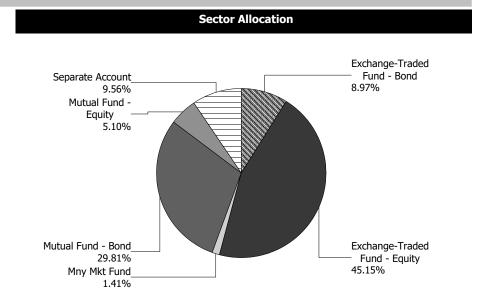


Portfolio Summary and Statistics

For the Month Ending June 30, 2024

SUNLINE EMPLOYEES RETIREMENT NON-BARGAIN -

	Account Summary		
Description	Par Value	Market Value	Percent
Separate Account	3,301,329.97	4,001,512.73	9.56
Mutual Fund - Equity	94,062.97	2,133,341.91	5.10
Mutual Fund - Bond	1,299,023.82	12,470,756.92	29.81
Money Market Mutual Fund	588,832.21	588,832.21	1.41
Exchange-Traded Fund - Equity	143,110.00	18,890,889.69	45.15
Exchange-Traded Fund - Bond	45,591.00	3,753,348.24	8.97
Managed Account Sub-Total	5,471,949.97	41,838,681.70	100.00%
Accrued Interest		0.00	
Total Portfolio	5,471,949.97	41,838,681.70	
Unsettled Trades	0.00	0.00	





For the Month Ending June 30, 2024

Exchange-Traded Fund - Bond ISHARES CORE U.S. AGGREGATE 464287226 AGG 17,957.00 98.65 1,771,458.05 97.07 1,743,085.99 (28,372.06 15.46.25 15.46.25 17.46.25	0.78 1.46 0.77 0.14 0.12 0.08 0.87 0.22 0.29
ISHARES CORE U.S. AGGREGATE 464287226 AGG 17,957.00 98.65 1.771,458.05 97.07 1,743,085.99 (28,372.06 ISHARES CORE U.S. AGGREGATE 464287226 AGG 3,372.00 99.13 334,266.36 97.07 327,320.04 (6,946.32 ISHARES CORE U.S. AGGREGATE 464287226 AGG 6,272.00 92.77 581,852.81 97.07 608,823.04 26,970.23 ISHARES CORE U.S. AGGREGATE 464287226 AGG 3,317.00 96.41 319,791.97 97.07 321,981.19 2,189.22 ISHARES INTERMEDIATE-TERM CO 46428638 IGIB 1,113.00 61.13 68,037.69 51.26 57,052.38 (10,985.31 ISHARES INTERMEDIATE-TERM CO 46428638 IGIB 982.00 61.01 59,911.82 51.26 50,337.32 (9,574.50 ISHARES INTERMEDIATE-TERM CO 46428638 IGIB 631.00 56.69 35,771.39 51.26 32,345.06 (3,426.33 ISHARES INTERMEDIATE-TERM CO 46428638 IGIB 7,130.00 50.33 358,852.90 51.26 365,483.80 6,630.90 ISHARES INTERMEDIATE-TERM CO 46428638 IGIB 1,779.00 57.68 102,614.50 51.26 91,191.54 (11,422.96 ISHARES INTERMEDIATE-TERM CO 46428638 IGIB 2,405.00 60.31 145,045.55 51.26 123,280.30 (21,765.25 ISHARES INTERMEDIATE-TERM CO 46428638 IGIB 2,405.00 60.31 145,045.55 51.26 32,447.58 (3,627.09 ISHARES INTERMEDIATE-TERM CO 46428638 IGIB 2,405.00 60.31 145,045.55 51.26 32,447.58 (3,627.09 ISHARES INTERMEDIATE-TERM CO 46428638 IGIB 2,405.00 60.31 145,045.55 51.26 32,447.58 (3,627.09 ISHARES INTERMEDIATE-TERM CO 46428638 IGIB 3,705.00 56.99 36,074.67 51.26 32,447.58 (3,627.09 ISHARES INTERMEDIATE-TERM CO 46428638 IGIB 3,705.00 56.99 36,074.67 51.26 32,447.58 (3,627.09 ISHARES INTERMEDIATE-TERM CO 46428638 IGIB 3,705.00 56.99 36,074.67 51.26 32,447.58 (3,627.09 ISHARES INTERMEDIATE-TERM CO 46428638 IGIB 3,705.00 56.99 36,074.67 51.26 32,447.58 (3,627.09 ISHARES INTERMEDIATE-TERM CO 46428638 IGIB 3,705.20 ISHARES INTERMEDIATE-TERM CO 464286638 IGIB 3,705.00 56.99 36,074.67 51.26 32,447.58 (3,627.09 ISHARES INTERMEDIATE-TERM CO 464286638 IGIB 3,705.00 56.99 36,074.67 51.26 32,447.58 (3,627.09 ISHARES INTERMEDIATE-TERM CO 464286638 IGIB 3,705.00 ISHARES INTERMEDIATE-TERM CO 464286638 IGIB 3,705.00 ISHARES INTERMEDIATE-TERM CO 464286638 IGIB 3,705.00 ISHARES INTERMEDIATE-TERM CO 464	0.78 1.46 0.77 0.14 0.12 0.08 0.87 0.22 0.29
ISHARES CORE U.S. AGGREGATE 464287226 AGG 3,372.00 99.13 334,266.36 97.07 327,320.04 (6,946.32 ISHARES CORE U.S. AGGREGATE 464287226 AGG 6,272.00 92.77 581,852.81 97.07 608,823.04 26,970.23 ISHARES CORE U.S. AGGREGATE 464287226 AGG 3,317.00 96.41 319,791.97 97.07 321,981.19 2,189.22 ISHARES INTERMEDIATE-TERM CO 464288638 IGIB 1,113.00 61.13 68,037.69 51.26 57,052.38 (10,985.31 ISHARES INTERMEDIATE-TERM CO 464288638 IGIB 982.00 61.01 59,911.82 51.26 50,337.32 (9,574.50 ISHARES INTERMEDIATE-TERM CO 464288638 IGIB 631.00 56.69 35,771.39 51.26 32,345.06 (3,426.33 ISHARES INTERMEDIATE-TERM CO 464288638 IGIB 7,130.00 50.33 358.852.90 51.26 365,483.80 6,630.90 ISHARES INTERMEDIATE-TERM CO 464288638 IGIB 7,79.00 57.68 102,614.50 51.26 91,191.54 (11,422.96 ISHARES INTERMEDIATE-TERM CO 464288638 IGIB 2,405.00 60.31 145,045.55 51.26 123,280.30 (21,765.25 ISHARES INTERMEDIATE-TERM CO 464288638 IGIB 633.00 56.99 36,074.67 51.26 32,447.58 (3,627.09 Security Type Sub-Total 45,591.00 3,813,677.71 747.10 3,753,348.24 (60,329.47 Exchange-Traded Fund - Equity	0.78 1.46 0.77 0.14 0.12 0.08 0.87 0.22 0.29
ISHARES CORE U.S. AGGREGATE 464287226 AGG 6,272.00 92.77 581,852.81 97.07 608,823.04 26,970.23 ISHARES CORE U.S. AGGREGATE 464287226 AGG 3,317.00 96.41 319,791.97 97.07 321,981.19 2,189.22 ISHARES INTERMEDIATE-TERM CO 464288638 IGIB 1,113.00 61.13 68,037.69 51.26 57,052.38 (10,985.31 ISHARES INTERMEDIATE-TERM CO 464288638 IGIB 982.00 61.01 59,911.82 51.26 50,337.32 (9,574.50 ISHARES INTERMEDIATE-TERM CO 464288638 IGIB 631.00 56.69 35,771.39 51.26 32,345.06 (3,426.33 ISHARES INTERMEDIATE-TERM CO 464288638 IGIB 7,130.00 50.33 358,852.90 51.26 365,483.80 6,630.90 ISHARES INTERMEDIATE-TERM CO 464288638 IGIB 1,779.00 57.68 102,614.50 51.26 91,191.54 (11,422.96 ISHARES INTERMEDIATE-TERM CO 464288638 IGIB 2,405.00 60.31 145,045.55 51.26 123,280.30 (21,765.25 ISHARES INTERMEDIATE-TERM CO 464288638 IGIB 2,405.00 60.31 145,045.55 51.26 123,280.30 (21,765.25 ISHARES INTERMEDIATE-TERM CO 464288638 IGIB 633.00 56.99 36,074.67 51.26 32,447.58 (3,627.09 Security Type Sub-Total 45,591.00 3,813,677.71 747.10 3,753,348.24 (60,329.47 Exchange-Traded Fund - Equity	1.46 0.77) 0.14) 0.12) 0.08 0.87) 0.22) 0.29
ISHARES CORE U.S. AGGREGATE 464287226 AGG 3,317.00 96.41 319,791.97 97.07 321,981.19 2,189.22 ISHARES INTERMEDIATE-TERM CO 464288638 IGIB 1,113.00 61.13 68,037.69 51.26 57,052.38 (10,985.31 ISHARES INTERMEDIATE-TERM CO 464288638 IGIB 982.00 61.01 59,911.82 51.26 50,337.32 (9,574.50 ISHARES INTERMEDIATE-TERM CO 464288638 IGIB 631.00 56.69 35,771.39 51.26 32,345.06 (3,426.33 ISHARES INTERMEDIATE-TERM CO 464288638 IGIB 7,130.00 50.33 358,852.90 51.26 365,483.80 6,630.90 ISHARES INTERMEDIATE-TERM CO 464288638 IGIB 1,779.00 57.68 102,614.50 51.26 91,191.54 (11,422.96 ISHARES INTERMEDIATE-TERM CO 464288638 IGIB 2,405.00 60.31 145,045.55 51.26 123,280.30 (21,765.25 ISHARES INTERMEDIATE-TERM CO 464288638 IGIB 633.00 56.99 36,074.67 51.26 32,447.58 (3,627.09 Security Type Sub-Total 45,591.00 3,813,677.71 747.10 3,753,348.24 (60,329.47) Exchange-Traded Fund - Equity	0.77) 0.14) 0.12) 0.08 0.87) 0.22) 0.29
ISHARES INTERMEDIATE-TERM CO 464288638 IGIB 1,113.00 61.13 68,037.69 51.26 57,052.38 (10,985.31 ISHARES INTERMEDIATE-TERM CO 464288638 IGIB 982.00 61.01 59,911.82 51.26 50,337.32 (9,574.50 ISHARES INTERMEDIATE-TERM CO 464288638 IGIB 631.00 56.69 35,771.39 51.26 32,345.06 (3,426.33 ISHARES INTERMEDIATE-TERM CO 464288638 IGIB 7,130.00 50.33 358,852.90 51.26 365,483.80 6,630.90 ISHARES INTERMEDIATE-TERM CO 464288638 IGIB 1,779.00 57.68 102,614.50 51.26 91,191.54 (11,422.96 ISHARES INTERMEDIATE-TERM CO 464288638 IGIB 2,405.00 60.31 145,045.55 51.26 123,280.30 (21,765.25 ISHARES INTERMEDIATE-TERM CO 464288638 IGIB 633.00 56.99 36,074.67 51.26 32,447.58 (3,627.09 Security Type Sub-Total 45,591.00 3,813,677.71 747.10 3,753,348.24 (60,329.47 IExchange-Traded Fund - Equity	0.14 0.12 0.08 0.87 0.22 0.29
ISHARES INTERMEDIATE-TERM CO 464288638 IGIB 982.00 61.01 59,911.82 51.26 50,337.32 (9,574.50 ISHARES INTERMEDIATE-TERM CO 464288638 IGIB 631.00 56.69 35,771.39 51.26 32,345.06 (3,426.33 ISHARES INTERMEDIATE-TERM CO 464288638 IGIB 7,130.00 50.33 358,852.90 51.26 365,483.80 6,630.90 ISHARES INTERMEDIATE-TERM CO 464288638 IGIB 1,779.00 57.68 102,614.50 51.26 91,191.54 (11,422.96 ISHARES INTERMEDIATE-TERM CO 464288638 IGIB 2,405.00 60.31 145,045.55 51.26 123,280.30 (21,765.25 ISHARES INTERMEDIATE-TERM CO 464288638 IGIB 633.00 56.99 36,074.67 51.26 32,447.58 (3,627.09 Security Type Sub-Total 45,591.00 3,813,677.71 747.10 3,753,348.24 (60,329.47 Exchange-Traded Fund - Equity	0.12 0.08 0.87 0.22 0.29
ISHARES INTERMEDIATE-TERM CO 464288638 IGIB 631.00 56.69 35,771.39 51.26 32,345.06 (3,426.33 ishares intermediate-term co 464288638 IGIB 7,130.00 50.33 358,852.90 51.26 365,483.80 6,630.90 ishares intermediate-term co 464288638 IGIB 1,779.00 57.68 102,614.50 51.26 91,191.54 (11,422.96 ishares intermediate-term co 464288638 IGIB 2,405.00 60.31 145,045.55 51.26 123,280.30 (21,765.25 ishares intermediate-term co 464288638 IGIB 633.00 56.99 36,074.67 51.26 32,447.58 (3,627.09 Security Type Sub-Total 45,591.00 3,813,677.71 747.10 3,753,348.24 (60,329.47 is exchange-Traded Fund - Equity	0.08 0.87 0.22 0.29
ISHARES INTERMEDIATE-TERM CO 464288638 IGIB 7,130.00 50.33 358,852.90 51.26 365,483.80 6,630.90 ISHARES INTERMEDIATE-TERM CO 464288638 IGIB 1,779.00 57.68 102,614.50 51.26 91,191.54 (11,422.96 ISHARES INTERMEDIATE-TERM CO 464288638 IGIB 2,405.00 60.31 145,045.55 51.26 123,280.30 (21,765.25 ISHARES INTERMEDIATE-TERM CO 464288638 IGIB 633.00 56.99 36,074.67 51.26 32,447.58 (3,627.09 Security Type Sub-Total 45,591.00 3,813,677.71 747.10 3,753,348.24 (60,329.47 ISA) Exchange-Traded Fund - Equity	0.87) 0.22) 0.29
ISHARES INTERMEDIATE-TERM CO 464288638 IGIB 1,779.00 57.68 102,614.50 51.26 91,191.54 (11,422.96 ISHARES INTERMEDIATE-TERM CO 464288638 IGIB 2,405.00 60.31 145,045.55 51.26 123,280.30 (21,765.25 ISHARES INTERMEDIATE-TERM CO 464288638 IGIB 633.00 56.99 36,074.67 51.26 32,447.58 (3,627.09 Security Type Sub-Total 45,591.00 3,813,677.71 747.10 3,753,348.24 (60,329.47 Exchange-Traded Fund - Equity) 0.22) 0.29
ISHARES INTERMEDIATE-TERM CO 464288638 IGIB 2,405.00 60.31 145,045.55 51.26 123,280.30 (21,765.25 ISHARES INTERMEDIATE-TERM CO 464288638 IGIB 633.00 56.99 36,074.67 51.26 32,447.58 (3,627.09 Security Type Sub-Total 45,591.00 3,813,677.71 747.10 3,753,348.24 (60,329.47 Exchange-Traded Fund - Equity) 0.29
ISHARES INTERMEDIATE-TERM CO 464288638 IGIB 633.00 56.99 36,074.67 51.26 32,447.58 (3,627.09 Security Type Sub-Total 45,591.00 3,813,677.71 747.10 3,753,348.24 (60,329.47 Exchange-Traded Fund - Equity	•
Security Type Sub-Total 45,591.00 3,813,677.71 747.10 3,753,348.24 (60,329.47) Exchange-Traded Fund - Equity	0.00
Exchange-Traded Fund - Equity) 0.08
) 8.98
VANGUARD FTSE DEVELOPED MARKETS ETF 921943858 VEA 2,614.00 37.17 97,162.38 49.42 129,183.88 32,021.50	0.31
VANGUARD FTSE DEVELOPED MARKETS ETF 921943858 VEA 4,430.00 49.81 220,658.30 49.42 218,930.60 (1,727.70) 0.52
VANGUARD FTSE DEVELOPED MARKETS ETF 921943858 VEA 2,484.00 39.68 98,565.12 49.42 122,759.28 24,194.16	0.29
VANGUARD FTSE DEVELOPED MARKETS ETF 921943858 VEA 2,211.00 42.18 93,259.98 49.42 109,267.62 16,007.64	0.26
VANGUARD FTSE DEVELOPED MARKETS ETF 921943858 VEA 6,915.00 38.86 268,716.90 49.42 341,739.30 73,022.40	0.82
VANGUARD TOTAL INTL STOCK 921909768 VXUS 1,375.00 54.46 74,882.50 60.30 82,912.50 8,030.00	0.20
VANGUARD TOTAL INTL STOCK 921909768 VXUS 2,875.00 51.82 148,982.21 60.30 173,362.50 24,380.29	0.41
VANGUARD TOTAL INTL STOCK 921909768 VXUS 18,935.00 47.87 906,414.66 60.30 1,141,780.50 235,365.84	2.73
VANGUARD TOTAL INTL STOCK 921909768 VXUS 8,570.00 52.51 450,010.70 60.30 516,771.00 66,760.30	1.24
VANGUARD TOTAL INTL STOCK 921909768 VXUS 2,470.00 56.53 139,629.10 60.30 148,941.00 9,311.90	0.36
VANGUARD TOTAL INTL STOCK 921909768 VXUS 17,679.00 52.12 921,429.48 60.30 1,066,043.70 144,614.22	2.55
VANGUARD TOTAL INTL STOCK 921909768 VXUS 6,003.00 61.64 370,024.92 60.30 361,980.90 (8,044.02) 0.87
VANGUARD TOTAL INTL STOCK 921909768 VXUS 3,770.00 52.07 196,303.90 60.30 227,331.00 31,027.10	0.54
VANGUARD TOTAL INTL STOCK 921909768 VXUS 6,883.00 65.37 449,941.71 60.30 415,044.90 (34,896.81) 0.99
VANGUARD TOTAL INTL STOCK 921909768 VXUS 2,469.00 56.20 138,757.80 60.30 148,880.70 10,122.90	0.36

PFM Asset Management LLC



For the Month Ending June 30, 2024

SUNLINE EMPLOYEES RETIREME	ENT NON-BA	ARGAIN -							
Security Type/Description Dated Date/Coupon/Maturity	CUSIP	Ticker	Shares	Average Cost/Share	Original Cost	Market Price	Market Value	Unreal G/L on Cost	Percentage
Exchange-Traded Fund - Equity									
VANGUARD TOTAL INTL STOCK	921909768	VXUS	1,714.00	53.54	91,767.56	60.30	103,354.20	11,586.6	1 0.25
VANGUARD TOTAL INTL STOCK	921909768	VXUS	632.00) 64.35	40,669.20	60.30	38,109.60	(2,559.60	0.09
VANGUARD TOTAL STOCK MKT ETF	922908769	VTI	433.00	233.92	101,287.36	267.51	115,831.83	14,544.4	7 0.28
VANGUARD TOTAL STOCK MKT ETF	922908769	VTI	500.00) 199.58	99,790.00	267.51	133,755.00	33,965.0	0.32
VANGUARD TOTAL STOCK MKT ETF	922908769	VTI	2,635.00	261.82	689,895.70	267.51	704,888.85	14,993.1	1.68
VANGUARD TOTAL STOCK MKT ETF	922908769	VTI	499.00	198.24	98,921.76	267.51	133,487.49	34,565.7	3 0.32
VANGUARD TOTAL STOCK MKT ETF	922908769	VTI	20,562.00	204.04	4,195,470.48	267.51	5,500,540.62	1,305,070.1	13.15
VANGUARD TOTAL STOCK MKT ETF	922908769	VTI	15,479.00	169.04	2,616,570.16	267.51	4,140,787.29	1,524,217.1	9.90
VANGUARD TOTAL STOCK MKT ETF	922908769	VTI	1,551.00	226.21	350,851.40	267.51	414,908.01	64,056.6	0.99
VANGUARD TOTAL STOCK MKT ETF	922908769	VTI	983.00	191.49	188,234.67	267.51	262,962.33	74,727.6	0.63
VANGUARD TOTAL STOCK MKT ETF	922908769	VTI	138.00	216.58	29,888.04	267.51	36,916.38	7,028.3	0.09
VANGUARD TOTAL STOCK MKT ETF	922908769	VTI	2,790.00	225.33	628,670.70	267.51	746,352.90	117,682.2	1.78
VANGUARD TOTAL STOCK MKT ETF	922908769	VTI	4,931.00) 195.76	965,292.56	267.51	1,319,091.81	353,799.2	3.15
Security Type Sub-Total			143,110.00)	14,704,535.05	3,973.61	18,890,889.69	4,186,354.64	45.16
Money Market Mutual Fund									
FIRST AMERICAN GOVERNMENT OBLIGATION	31846V567	FGZXX	588,832.2	1.00	588,832.21	1.00	588,832.21	0.0) 1.41
- Z Security Type Sub-Total			588,832.21		588,832.21	1.00	588,832.21	0.00) 1.41
Mutual Fund - Bond			330,03		300,0322	1100	300,032.21	0.00	
BAIRD CORE PLUS BOND - INST	057071870	BCOIX	459,203.5	10.93	5,020,668.30	9.99	4,587,443.04	(433,225.26	5) 10.96
BBH LIMITED DURATION I	05528X851	BBBIX	0.03	3 10.29	0.35	10.33	0.35	0.0	0.00
DOUBLELINE CORE FIXED INCOME I	258620301	DBLFX	191,693.8	10.48	2,008,976.51	9.10	1,744,413.66	(264,562.8	5) 4.17
MAINSTAY MACKAY HIGH YIELD CORP BD R6	56063N881	MHYSX	131,396.2	5.18	681,030.75	5.14	675,376.50	(5,654.2	5) 1.61
PRUDENTIAL TOTAL RETRN BND-Q	74440B884	PTRQX	312,179.33	3 13.45	4,197,629.97	11.84	3,696,203.28	(501,426.69	-
VOYA INTERMEDIATE BOND R6	92913L569	IIBZX	204,550.94	10.05	2,056,166.71	8.64	1,767,320.09	(288,846.62	2) 4.22
Security Type Sub-Total			1,299,023.82	2	13,964,472.59	55.04	12,470,756.92	(1,493,715.67	29.79

PFM Asset Management LLC

Account

Page 4



For the Month Ending June 30, 2024

SUNLINE EMPLOYEES RETIREM!	ENT NON-BA	ARGAIN -							
Security Type/Description Dated Date/Coupon/Maturity	CUSIP	Ticker	Shares	Average Cost/Share	Original Cost	Market Price	Market Value	Unreal G/L on Cost	Percentage
Mutual Fund - Equity									
GOLDMAN SACHS GQG PTNRS INTL OPPS INSTL	38147N293	GSIMX	34,546.06	19.28	666,093.46	23.18	800,777.68	134,684.22	1.91
HARDING LOEVNER INTERNATIONAL EQUITY POR	412295107	HLMIX	18,332.57	28.93	530,449.56	26.36	483,246.43	(47,203.13	1.16
HRTFRD SCHR EM MRKT EQ-SDR	41665H789	SEMTX	20,162.83	15.19	306,364.44	17.08	344,381.17	38,016.73	0.82
JOHCM INTERNATIONAL SELECT I	46653M849	JOHIX	21,021.51	26.08	548,223.76	24.02	504,936.63	(43,287.13	1.21
Security Type Sub-Total			94,062.97		2,051,131.22	90.64	2,133,341.91	82,210.69	5.10
Separate Account									
ATEL PRIVATE DEBT PARTNERS II	ATEL00020	SA407	21,070.00	1.00	21,070.00	91.39	19,255.12	(1,814.88	0.05
ATEL PRIVATE DEBT PARTNERS II	ATEL00020	SA407	24,500.00		24,500.00	91.39	22,389.67	(2,110.33	-
ATEL PRIVATE DEBT PARTNERS II	ATEL00020	SA407	45,325.00	1.00	45,325.00	91.39	41,420.89	(3,904.11) 0.10
ATEL PRIVATE DEBT PARTNERS II	ATEL00020	SA407	49,000.00	1.00	49,000.00	91.39	44,779.34	(4,220.66	0.11
ATEL PRIVATE DEBT PARTNERS II	ATEL00020	SA407	45,325.00	1.00	45,325.00	91.39	41,420.88	(3,904.12	0.10
ATEL PRIVATE DEBT PARTNERS II	ATEL00020	SA407	49,000.00	1.00	49,000.00	91.39	44,779.34	(4,220.66	0.11
ATEL PRIVATE DEBT PARTNERS II	ATEL00020	SA407	45,325.00	1.00	45,325.00	91.39	41,420.88	(3,904.12	0.10
ATEL PRIVATE DEBT PARTNERS II	ATEL00020	SA407	8,379.74	1.00	8,379.74	91.39	7,657.94	(721.80	0.02
ATEL PRIVATE DEBT PARTNERS II	ATEL00020	SA407	45,325.00	1.00	45,325.00	91.39	41,420.89	(3,904.11	0.10
ATEL PRIVATE DEBT PARTNERS II	ATEL00020	SA407	45,325.00	1.00	45,325.00	91.39	41,420.89	(3,904.11	0.10
ATEL PRIVATE DEBT PARTNERS II	ATEL00020	SA407	49,980.00	1.00	49,980.00	91.39	45,674.92	(4,305.08	0.11
GOLUB CAPITAL PARTNERS INT'L XIV	GOLUB0091	SA468	180,000.00	1.00	180,000.00	114.14	205,449.34	25,449.34	0.49
GOLUB CAPITAL PARTNERS INT'L XIV	GOLUB0091	SA468	1,239,328.00	1.00	1,239,328.00	114.14	1,414,550.66	175,222.66	3.38
NB SECONDARY OPPORTUNITIES V OFFSHORE	NBSOFV008	SA426	105,000.00	1.00	105,000.00	136.91	143,752.42	38,752.42	0.33
NB SECONDARY OPPORTUNITIES V OFFSHORE	NBSOFV008	SA426	8,933.57	1.00	8,933.57	136.91	12,230.69	3,297.12	0.03
NB SECONDARY OPPORTUNITIES V OFFSHORE	NBSOFV008	SA426	127,930.57	1.00	127,930.57	136.91	175,145.99	47,215.42	0.42
NB SECONDARY OPPORTUNITIES V OFFSHORE	NBSOFV008	SA426	147,000.00	1.00	147,000.00	136.91	201,253.38	54,253.38	0.48

PFM Asset Management LLC



For the Month Ending June 30, 2024

Accrued Interest							\$0.00		
Securities Sub-Total			\$5,471,949.97		\$38,423,978.75	\$7,333.08	\$41,838,681.70	\$3,414,702.95	100.00%
Managed Account Sub-Total			5,471,949.97		38,423,978.75	7,333.08	41,838,681.70	3,414,702.95	100.00
Security Type Sub-Total			3,301,329.97		3,301,329.97	2,465.69	4,001,512.73	700,182.76	9.56
NB SECONDARY OPPORTUNITIES V OFFSHORE	NBSOFV008	SA426	252,000.00	1.00	252,000.00	136.91	345,005.81	93,005.81	0.82
NB SECONDARY OPPORTUNITIES V OFFSHORE	NBSOFV008	SA426	130,837.59	1.00	130,837.59	136.91	179,125.91	48,288.32	0.43
NB SECONDARY OPPORTUNITIES V OFFSHORE	NBSOFV008	SA426	191,676.07	1.00	191,676.07	136.91	262,418.09	70,742.02	0.63
NB SECONDARY OPPORTUNITIES V OFFSHORE	NBSOFV008	SA426	309,750.00	1.00	309,750.00	136.91	424,069.64	114,319.64	1.01
NB SECONDARY OPPORTUNITIES V OFFSHORE	NBSOFV008	SA426	180,319.43	1.00	180,319.43	136.91	246,870.04	66,550.61	0.59
Separate Account									
Security Type/Description Dated Date/Coupon/Maturity	CUSIP	Ticker	Shares	Average Cost/Share	Original Cost	Market Price	Market Value	Unreal G/L on Cost	Percentage
SUNLINE EMPLOYEES RETIRE									

Total Investments \$41,838,681.70



Unsettled Trades

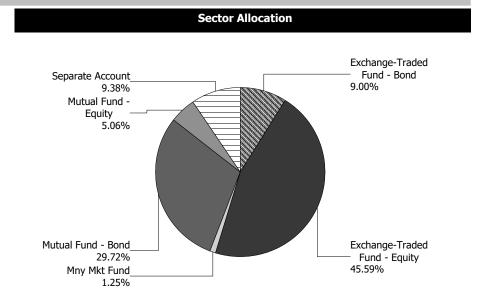
Portfolio Summary and Statistics

0.00

For the Month Ending July 31, 2024

29.97 4,00 42.86 2,15 96.07 12,67	201,512.73 59,607.66 74,489.64 32.616.33	9.38 5.06 29.72 1.25
2,15 96.07 12,67	59,607.66 74,489.64	5.06 29.72
)6.07 12,67	74,489.64	29.72
•	,	
6.33 53	32.616.33	1 25
	_,	1.23
.3.00 19,44	14,320.76	45.59
3,83	38,841.40	9.00
8.22 42,651	1,388.52	100.00%
	0.00	
8.22 42,651	1,388.52	
	8.22 42,651	8.22 42,651,388.52 0.00

0.00





For the Month Ending July 31, 2024

SUNLINE EMPLOYEES RETIREM	ENT BARGA	INING -							
Security Type/Description Dated Date/Coupon/Maturity	CUSIP	Ticker	Shares	Average Cost/Share	Original Cost	Market Price	Market Value	Unreal G/L on Cost	Percentage
Exchange-Traded Fund - Bond									
ISHARES CORE U.S. AGGREGATE	464287226	AGG	6,446.00	92.77	597,994.78	99.11	638,863.06	40,868.28	1.50
ISHARES CORE U.S. AGGREGATE	464287226	AGG	17,918.00	98.65	1,767,610.70	99.11	1,775,852.98	8,242.28	4.16
ISHARES CORE U.S. AGGREGATE	464287226	AGG	3,307.00	96.41	318,827.87	99.11	327,756.77	8,928.90	0.77
ISHARES CORE U.S. AGGREGATE	464287226	AGG	3,322.00	99.13	329,309.86	99.11	329,243.42	(66.44) 0.77
ISHARES INTERMEDIATE-TERM CO	464288638	IGIB	965.00	61.01	58,874.65	52.41	50,575.65	(8,299.00	0.12
ISHARES INTERMEDIATE-TERM CO	464288638	IGIB	2,389.00	60.31	144,080.59	52.41	125,207.49	(18,873.10) 0.29
ISHARES INTERMEDIATE-TERM CO	464288638	IGIB	1,776.00	57.68	102,441.46	52.41	93,080.16	(9,361.30) 0.22
ISHARES INTERMEDIATE-TERM CO	464288638	IGIB	631.00	56.69	35,771.39	52.41	33,070.71	(2,700.68	0.08
ISHARES INTERMEDIATE-TERM CO	464288638	IGIB	1,146.00	61.13	70,054.98	52.41	60,061.86	(9,993.12	0.14
ISHARES INTERMEDIATE-TERM CO	464288638	IGIB	7,097.00	50.33	357,192.01	52.41	371,953.77	14,761.76	0.87
ISHARES INTERMEDIATE-TERM CO	464288638	IGIB	633.00	56.99	36,074.67	52.41	33,175.53	(2,899.14) 0.08
Security Type Sub-Total			45,630.00		3,818,232.96	763.31	3,838,841.40	20,608.44	9.00
Exchange-Traded Fund - Equity									
VANGUARD FTSE DEVELOPED MARKETS ETF	921943858	VEA	6,816.00	38.86	264,869.76	50.91	347,002.56	82,132.80	0.81
VANGUARD FTSE DEVELOPED MARKETS ETF	921943858	VEA	2,193.00	42.18	92,500.74	50.91	111,645.63	19,144.89	0.26
VANGUARD FTSE DEVELOPED MARKETS ETF	921943858	VEA	4,430.00	49.81	220,658.30	50.91	225,531.30	4,873.00	
VANGUARD FTSE DEVELOPED MARKETS ETF	921943858	VEA	2,614.00	37.17	97,162.38	50.91	133,078.74	35,916.36	0.31
VANGUARD FTSE DEVELOPED MARKETS ETF	921943858	VEA	2,629.00	39.68	104,318.72	50.91	133,842.39	29,523.67	0.31
VANGUARD TOTAL INTL STOCK	921909768	VXUS	6,979.00	65.37	456,217.23	61.88	431,860.52	(24,356.71) 1.01
VANGUARD TOTAL INTL STOCK	921909768	VXUS	3,480.00	52.07	181,203.60	61.88	215,342.40	34,138.80	0.50
VANGUARD TOTAL INTL STOCK	921909768	VXUS	1,834.00	54.46	99,879.64	61.88	113,487.92	13,608.28	0.27
VANGUARD TOTAL INTL STOCK	921909768	VXUS	18,820.00	47.87	900,909.64	61.88	1,164,581.60	263,671.96	2.73
VANGUARD TOTAL INTL STOCK	921909768	VXUS	6,003.00	61.64	370,024.92	61.88	371,465.64	1,440.72	0.87
VANGUARD TOTAL INTL STOCK	921909768	VXUS	553.00	64.35	35,585.55	61.88	34,219.64	(1,365.91	0.08
VANGUARD TOTAL INTL STOCK	921909768	VXUS	1,932.00	53.54	103,439.28	61.88	119,552.16	16,112.88	0.28
VANGUARD TOTAL INTL STOCK	921909768	VXUS	593.00	56.01	33,213.93	61.88	36,694.84	3,480.91	0.09
VANGUARD TOTAL INTL STOCK	921909768	VXUS	2,586.00	56.20	145,333.20	61.88	160,021.68	14,688.48	
VANGUARD TOTAL INTL STOCK	921909768	VXUS	2,875.00	51.82	148,982.21	61.88	177,905.00	28,922.79	
VANGUARD TOTAL INTL STOCK	921909768	VXUS	2,586.00	56.53	146,186.58	61.88	160,021.68	13,835.10	0.38

PFM Asset Management LLC



For the Month Ending July 31, 2024

SUNLINE EMPLOYEES RETIREME	ENT BARGA	INING -							
Security Type/Description Dated Date/Coupon/Maturity	CUSIP	Ticker	 Shares	Average Cost/Share	Original Cost	Market Price	Market Value	Unreal G/L on Cost	Percentage
Exchange-Traded Fund - Equity									
VANGUARD TOTAL INTL STOCK	921909768	VXUS	8,244.00	52.51	432,892.44	61.88	510,138.72	77,246.28	3 1.20
VANGUARD TOTAL INTL STOCK	921909768	VXUS	17,752.00	52.12	925,234.24	61.88	1,098,493.76	173,259.52	2.58
VANGUARD TOTAL STOCK MKT ETF	922908769	VTI	433.00	233.92	101,287.36	272.57	118,022.81	16,735.45	0.28
VANGUARD TOTAL STOCK MKT ETF	922908769	VTI	2,772.00	225.33	624,614.76	272.57	755,564.04	130,949.28	3 1.77
VANGUARD TOTAL STOCK MKT ETF	922908769	VTI	15,938.00	169.04	2,694,159.52	272.57	4,344,220.66	1,650,061.14	10.19
VANGUARD TOTAL STOCK MKT ETF	922908769	VTI	1,546.00	226.21	349,720.35	272.57	421,393.22	71,672.87	7 0.99
VANGUARD TOTAL STOCK MKT ETF	922908769	VTI	4,809.00	195.76	941,409.84	272.57	1,310,789.13	369,379.29	3.07
VANGUARD TOTAL STOCK MKT ETF	922908769	VTI	624.00	198.24	123,701.76	272.57	170,083.68	46,381.92	0.40
VANGUARD TOTAL STOCK MKT ETF	922908769	VTI	20,572.00	204.04	4,197,510.88	272.57	5,607,310.04	1,409,799.16	13.15
VANGUARD TOTAL STOCK MKT ETF	922908769	VTI	764.00	191.49	146,298.36	272.57	208,243.48	61,945.12	0.49
VANGUARD TOTAL STOCK MKT ETF	922908769	VTI	625.00	199.58	124,737.50	272.57	170,356.25	45,618.7	0.40
VANGUARD TOTAL STOCK MKT ETF	922908769	VTI	2,635.00	261.82	689,895.70	272.57	718,221.95	28,326.25	1.68
VANGUARD TOTAL STOCK MKT ETF	922908769	VTI	276.00	216.58	59,776.08	272.57	75,229.32	15,453.24	1 0.18
Security Type Sub-Total			143,913.00	1	14,811,724.47	4,057.26	19,444,320.76	4,632,596.29	45.61
Money Market Mutual Fund									
FIRST AMERICAN GOVERNMENT OBLIGATION	31846V567	FGZXX	532,616.33	1.00	532,616.33	1.00	532,616.33	0.00) 1.25
- Z Security Type Sub-Total			532,616.33		532,616.33	1.00	532,616.33	0.00) 1.25
Mutual Fund - Bond			332,010.33		552,010.55	1.00	552,010.55	0.00	1.23
BAIRD CORE PLUS BOND - INST	057071870	BCOIX	456,606.05	10.94	4,996,229.25	10.19	4,652,815.64	(343,413.61) 10.91
BBH LIMITED DURATION I	05528X851	BBBIX	0.03		0.35	10.37	0.35	0.00	.,
DOUBLELINE CORE FIXED INCOME I	258620301	DBLFX	193,002.84		2,021,560.02	9.28	1,791,066.34	(230,493.68	
MAINSTAY MACKAY HIGH YIELD CORP BD R6	56063N881	MHYSX	132,426.33		686,533.28	5.18	685,968.38	(564.90	•
PRUDENTIAL TOTAL RETRN BND-Q	74440B884	PTROX	309,791.92		4,172,575.37	12.05	3,732,992.59	(439,582.78	,
VOYA INTERMEDIATE BOND R6	92913L569	IIBZX	205,868.90		2,068,707.70	8.80	1,811,646.34	(257,061.36	•
Security Type Sub-Total			1,297,696.07		13,945,605.97	55.87	12,674,489.64	(1,271,116.33	3) 29.72

PFM Asset Management LLC



For the Month Ending July 31, 2024

SUNLINE EMPLOYEES RETIREM	ENT BARGA	INING -							
Security Type/Description Dated Date/Coupon/Maturity	CUSIP	Ticker	Shares	Average Cost/Share	Original Cost	Market Price	Market Value	Unreal G/L on Cost	Percentage
Mutual Fund - Equity									
GOLDMAN SACHS GQG PTNRS INTL OPPS INSTL	38147N293	GSIMX	34,602.03	19.28	667,118.97	23.23	803,805.10	136,686.13	1.88
HARDING LOEVNER INTERNATIONAL EQUITY POR	412295107	HLMIX	18,363.09	28.95	531,566.14	26.89	493,783.39	(37,782.75	5) 1.16
HRTFRD SCHR EM MRKT EQ-SDR	41665H789	SEMTX	20,199.83	15.19	306,926.65	17.12	345,821.15	38,894.50	0.81
JENSEN QUALITY GROWTH-Y	476313408	JENYX	0.00	66.67	0.02	63.85	0.02	0.00	0.00
JOHCM INTERNATIONAL SELECT I	46653M849	JOHIX	21,077.91	26.06	549,380.76	24.49	516,198.00	(33,182.76	5) 1.21
Security Type Sub-Total			94,242.86		2,054,992.54	155.58	2,159,607.66	104,615.12	5.06
Separate Account									
ATEL PRIVATE DEBT PARTNERS II	ATEL00019	SA406	45,325.00	1.00	45,325.00	91.39	41,420.89	(3,904.11	0.10
ATEL PRIVATE DEBT PARTNERS II	ATEL00019	SA406	21,070.00	1.00	21,070.00	91.39	19,255.12	(1,814.88	3) 0.05
ATEL PRIVATE DEBT PARTNERS II	ATEL00019	SA406	8,379.74	1.00	8,379.74	91.39	7,657.94	(721.80	0.02
ATEL PRIVATE DEBT PARTNERS II	ATEL00019	SA406	45,325.00	1.00	45,325.00	91.39	41,420.89	(3,904.11	0.10
ATEL PRIVATE DEBT PARTNERS II	ATEL00019	SA406	45,325.00	1.00	45,325.00	91.39	41,420.88	(3,904.12	2) 0.10
ATEL PRIVATE DEBT PARTNERS II	ATEL00019	SA406	49,980.00	1.00	49,980.00	91.39	45,674.92	(4,305.08	3) 0.11
ATEL PRIVATE DEBT PARTNERS II	ATEL00019	SA406	49,000.00	1.00	49,000.00	91.39	44,779.34	(4,220.66	5) 0.11
ATEL PRIVATE DEBT PARTNERS II	ATEL00019	SA406	49,000.00	1.00	49,000.00	91.39	44,779.34	(4,220.66	5) 0.11
ATEL PRIVATE DEBT PARTNERS II	ATEL00019	SA406	45,325.00	1.00	45,325.00	91.39	41,420.89	(3,904.11	0.10
ATEL PRIVATE DEBT PARTNERS II	ATEL00019	SA406	24,500.00	1.00	24,500.00	91.39	22,389.67	(2,110.33	3) 0.05
ATEL PRIVATE DEBT PARTNERS II	ATEL00019	SA406	45,325.00	1.00	45,325.00	91.39	41,420.88	(3,904.12	2) 0.10
GOLUB CAPITAL PARTNERS INT'L XIV	GOLUB0090	SA467	1,239,328.00	1.00	1,239,328.00	114.14	1,414,550.66	175,222.66	3.31
GOLUB CAPITAL PARTNERS INT'L XIV	GOLUB0090	SA467	180,000.00	1.00	180,000.00	114.14	205,449.34	25,449.34	1 0.48
NB SECONDARY OPPORTUNITIES V OFFSHORE	NBSOFV007	SA425	252,000.00	1.00	252,000.00	136.91	345,005.81	93,005.81	0.81
NB SECONDARY OPPORTUNITIES V OFFSHORE	NBSOFV007	SA425	191,676.07	1.00	191,676.07	136.91	262,418.09	70,742.02	0.62
NB SECONDARY OPPORTUNITIES V OFFSHORE	NBSOFV007	SA425	105,000.00	1.00	105,000.00	136.91	143,752.42	38,752.42	0.34
NB SECONDARY OPPORTUNITIES V OFFSHORE	NBSOFV007	SA425	8,933.57	1.00	8,933.57	136.91	12,230.69	3,297.12	0.03

PFM Asset Management LLC



For the Month Ending July 31, 2024

Accrued Interest							\$0.00		
Securities Sub-Total			\$5,415,428.22		\$38,464,502.24	\$7,498.71	\$42,651,388.52	\$4,186,886.28	3 100.05%
Managed Account Sub-Total			5,415,428.22		38,464,502.24	7,498.71	42,651,388.52	4,186,886.28	3 100.05
Security Type Sub-Total			3,301,329.97		3,301,329.97	2,465.69	4,001,512.73	700,182.76	5 9.41
NB SECONDARY OPPORTUNITIES V OFFSHORE	NBSOFV007	SA425	130,837.59	1.00	130,837.59	136.91	179,125.91	48,288.32	2 0.42
NB SECONDARY OPPORTUNITIES V OFFSHORE	NBSOFV007	SA425	127,930.57	1.00	127,930.57	136.91	175,145.99	47,215.42	2 0.41
NB SECONDARY OPPORTUNITIES V OFFSHORE	NBSOFV007	SA425	147,000.00	1.00	147,000.00	136.91	201,253.38	54,253.38	8 0.47
NB SECONDARY OPPORTUNITIES V OFFSHORE	NBSOFV007	SA425	180,319.43	1.00	180,319.43	136.91	246,870.04	66,550.6	1 0.58
NB SECONDARY OPPORTUNITIES V OFFSHORE	NBSOFV007	SA425	309,750.00	1.00	309,750.00	136.91	424,069.64	114,319.64	4 0.99
Separate Account									
Security Type/Description Dated Date/Coupon/Maturity	CUSIP	Ticker	Shares	Average Cost/Share	Original Cost	Market Price	Market Value	Unreal G/L on Cost	Percentage
SUNLINE EMPLOYEES RETIRE									

Total Investments \$42,651,388.52



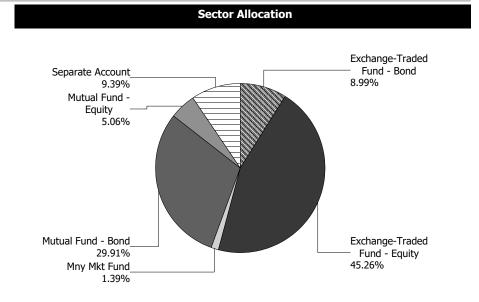


Portfolio Summary and Statistics

For the Month Ending July 31, 2024

SUNLINE EMPLOYEES RETIREMENT NON-BAR	GAIN - I
--------------------------------------	----------

l l	Account Summary										
Description	Par Value	Market Value	Percent								
Separate Account	3,301,329.97	4,001,512.73	9.39								
Mutual Fund - Equity	94,062.97	2,155,472.11	5.06								
Mutual Fund - Bond	1,304,129.16	12,749,731.66	29.91								
Money Market Mutual Fund	594,075.64	594,075.64	1.39								
Exchange-Traded Fund - Equity	143,110.00	19,291,068.11	45.26								
Exchange-Traded Fund - Bond	45,591.00	3,833,294.91	8.99								
Managed Account Sub-Total	5,482,298.74	42,625,155.16	100.00%								
Accrued Interest		0.00									
Total Portfolio	5,482,298.74	42,625,155.16									
Unsettled Trades	0.00	0.00									





For the Month Ending July 31, 2024

JNLINE EMPLOYEES RETIREMENT NON-BARGAIN -										
Security Type/Description Dated Date/Coupon/Maturity	CUSIP	Ticker	Shares	Average Cost/Share	Original Cost	Market Price	Market Value	Unreal G/L on Cost	Percentage	
Exchange-Traded Fund - Bond										
ISHARES CORE U.S. AGGREGATE	464287226	AGG	3,372.00	99.13	334,266.36	99.11	334,198.92	(67.44)	0.78	
ISHARES CORE U.S. AGGREGATE	464287226	AGG	17,957.00	98.65	1,771,458.05	99.11	1,779,718.27	8,260.22	4.18	
ISHARES CORE U.S. AGGREGATE	464287226	AGG	3,317.00	96.41	319,791.97	99.11	328,747.87	8,955.90	0.77	
ISHARES CORE U.S. AGGREGATE	464287226	AGG	6,272.00	92.77	581,852.81	99.11	621,617.92	39,765.11	1.46	
ISHARES INTERMEDIATE-TERM CO	464288638	IGIB	982.00	61.01	59,911.82	52.41	51,466.62	(8,445.20)	0.12	
ISHARES INTERMEDIATE-TERM CO	464288638	IGIB	1,113.00	61.13	68,037.69	52.41	58,332.33	(9,705.36)	0.14	
ISHARES INTERMEDIATE-TERM CO	464288638	IGIB	1,779.00	57.68	102,614.50	52.41	93,237.39	(9,377.11)	0.22	
ISHARES INTERMEDIATE-TERM CO	464288638	IGIB	633.00	56.99	36,074.67	52.41	33,175.53	(2,899.14)	0.08	
ISHARES INTERMEDIATE-TERM CO	464288638	IGIB	631.00	56.69	35,771.39	52.41	33,070.71	(2,700.68)	0.08	
ISHARES INTERMEDIATE-TERM CO	464288638	IGIB	7,130.00	50.33	358,852.90	52.41	373,683.30	14,830.40	0.88	
ISHARES INTERMEDIATE-TERM CO	464288638	IGIB	2,405.00	60.31	145,045.55	52.41	126,046.05	(18,999.50)	0.30	
Security Type Sub-Total			45,591.00		3,813,677.71	763.31	3,833,294.91	19,617.20	9.01	
Exchange-Traded Fund - Equity										
VANGUARD FTSE DEVELOPED MARKETS ETF	921943858	VEA	6,915.00	38.86	268,716.90	50.91	352,042.65	83,325.75	0.83	
VANGUARD FTSE DEVELOPED MARKETS ETF	921943858	VEA	2,211.00	42.18						
VALIGUADO ETCE DEVELODED MADVETO ETC			2,211.00	42.10	93,259.98	50.91	112,562.01	19,302.03	0.26	
VANGUARD FTSE DEVELOPED MARKETS ETF	921943858	VEA	2,484.00	39.68	93,259.98 98,565.12	50.91 50.91	112,562.01 126,460.44	19,302.03 27,895.32		
VANGUARD FISE DEVELOPED MARKETS ETF VANGUARD FTSE DEVELOPED MARKETS ETF	921943858 921943858	VEA VEA	•		·		•	•	0.30	
			2,484.00	39.68	98,565.12	50.91	126,460.44	27,895.32	0.30 0.53	
VANGUARD FTSE DEVELOPED MARKETS ETF	921943858	VEA	2,484.00 4,430.00	39.68 49.81	98,565.12 220,658.30	50.91 50.91	126,460.44 225,531.30	27,895.32 4,873.00	0.30 0.53 0.31	
VANGUARD FTSE DEVELOPED MARKETS ETF VANGUARD FTSE DEVELOPED MARKETS ETF	921943858 921943858	VEA VEA	2,484.00 4,430.00 2,614.00	39.68 49.81 37.17	98,565.12 220,658.30 97,162.38	50.91 50.91 50.91	126,460.44 225,531.30 133,078.74	27,895.32 4,873.00 35,916.36	0.30 0.53 0.31 0.20	
VANGUARD FTSE DEVELOPED MARKETS ETF VANGUARD FTSE DEVELOPED MARKETS ETF VANGUARD TOTAL INTL STOCK	921943858 921943858 921909768	VEA VEA VXUS	2,484.00 4,430.00 2,614.00 1,375.00	39.68 49.81 37.17 54.46	98,565.12 220,658.30 97,162.38 74,882.50	50.91 50.91 50.91 61.88	126,460.44 225,531.30 133,078.74 85,085.00	27,895.32 4,873.00 35,916.36 10,202.50	0.30 0.53 0.31 0.20 0.09	
VANGUARD FTSE DEVELOPED MARKETS ETF VANGUARD FTSE DEVELOPED MARKETS ETF VANGUARD TOTAL INTL STOCK VANGUARD TOTAL INTL STOCK	921943858 921943858 921909768 921909768	VEA VEA VXUS VXUS	2,484.00 4,430.00 2,614.00 1,375.00 632.00	39.68 49.81 37.17 54.46 64.35	98,565.12 220,658.30 97,162.38 74,882.50 40,669.20	50.91 50.91 50.91 61.88 61.88	126,460.44 225,531.30 133,078.74 85,085.00 39,108.16	27,895.32 4,873.00 35,916.36 10,202.50 (1,561.04)	0.30 0.53 0.31 0.20 0.09	
VANGUARD FTSE DEVELOPED MARKETS ETF VANGUARD FTSE DEVELOPED MARKETS ETF VANGUARD TOTAL INTL STOCK VANGUARD TOTAL INTL STOCK VANGUARD TOTAL INTL STOCK	921943858 921943858 921909768 921909768 921909768	VEA VEA VXUS VXUS VXUS	2,484.00 4,430.00 2,614.00 1,375.00 632.00 1,714.00	39.68 49.81 37.17 54.46 64.35 53.54	98,565.12 220,658.30 97,162.38 74,882.50 40,669.20 91,767.56	50.91 50.91 50.91 61.88 61.88	126,460.44 225,531.30 133,078.74 85,085.00 39,108.16 106,062.32	27,895.32 4,873.00 35,916.36 10,202.50 (1,561.04) 14,294.76	0.30 0.53 0.31 0.20 0.09 0.25 2.75	
VANGUARD FTSE DEVELOPED MARKETS ETF VANGUARD FTSE DEVELOPED MARKETS ETF VANGUARD TOTAL INTL STOCK VANGUARD TOTAL INTL STOCK VANGUARD TOTAL INTL STOCK VANGUARD TOTAL INTL STOCK	921943858 921943858 921909768 921909768 921909768 921909768	VEA VXUS VXUS VXUS VXUS VXUS	2,484.00 4,430.00 2,614.00 1,375.00 632.00 1,714.00 18,935.00	39.68 49.81 37.17 54.46 64.35 53.54 47.87	98,565.12 220,658.30 97,162.38 74,882.50 40,669.20 91,767.56 906,414.66	50.91 50.91 50.91 61.88 61.88 61.88	126,460.44 225,531.30 133,078.74 85,085.00 39,108.16 106,062.32 1,171,697.80	27,895.32 4,873.00 35,916.36 10,202.50 (1,561.04) 14,294.76 265,283.14	0.30 0.53 0.31 0.20 0.09 0.25 2.75 0.87	
VANGUARD FTSE DEVELOPED MARKETS ETF VANGUARD FTSE DEVELOPED MARKETS ETF VANGUARD TOTAL INTL STOCK	921943858 921943858 921909768 921909768 921909768 921909768 921909768	VEA VXUS VXUS VXUS VXUS VXUS VXUS	2,484.00 4,430.00 2,614.00 1,375.00 632.00 1,714.00 18,935.00 6,003.00	39.68 49.81 37.17 54.46 64.35 53.54 47.87 61.64	98,565.12 220,658.30 97,162.38 74,882.50 40,669.20 91,767.56 906,414.66 370,024.92	50.91 50.91 50.91 61.88 61.88 61.88 61.88	126,460.44 225,531.30 133,078.74 85,085.00 39,108.16 106,062.32 1,171,697.80 371,465.64	27,895.32 4,873.00 35,916.36 10,202.50 (1,561.04 14,294.76 265,283.14 1,440.72	0.30 0.53 0.31 0.20 0.09 0.25 2.75 0.87 2.57	
VANGUARD FTSE DEVELOPED MARKETS ETF VANGUARD FTSE DEVELOPED MARKETS ETF VANGUARD TOTAL INTL STOCK	921943858 921943858 921909768 921909768 921909768 921909768 921909768	VEA VEA VXUS VXUS VXUS VXUS VXUS VXUS VXUS	2,484.00 4,430.00 2,614.00 1,375.00 632.00 1,714.00 18,935.00 6,003.00 17,679.00	39.68 49.81 37.17 54.46 64.35 53.54 47.87 61.64 52.12	98,565.12 220,658.30 97,162.38 74,882.50 40,669.20 91,767.56 906,414.66 370,024.92 921,429.48	50.91 50.91 50.91 61.88 61.88 61.88 61.88 61.88	126,460.44 225,531.30 133,078.74 85,085.00 39,108.16 106,062.32 1,171,697.80 371,465.64 1,093,976.52	27,895.32 4,873.00 35,916.36 10,202.50 (1,561.04 14,294.76 265,283.14 1,440.72	0.30 0.53 0.31 0.20 0.09 0.25 2.75 0.87 2.57 0.55	
VANGUARD FTSE DEVELOPED MARKETS ETF VANGUARD FTSE DEVELOPED MARKETS ETF VANGUARD TOTAL INTL STOCK	921943858 921943858 921909768 921909768 921909768 921909768 921909768 921909768	VEA VEA VXUS VXUS VXUS VXUS VXUS VXUS VXUS VXUS	2,484.00 4,430.00 2,614.00 1,375.00 632.00 1,714.00 18,935.00 6,003.00 17,679.00 3,770.00	39.68 49.81 37.17 54.46 64.35 53.54 47.87 61.64 52.12 52.07	98,565.12 220,658.30 97,162.38 74,882.50 40,669.20 91,767.56 906,414.66 370,024.92 921,429.48 196,303.90	50.91 50.91 50.91 61.88 61.88 61.88 61.88 61.88 61.88	126,460.44 225,531.30 133,078.74 85,085.00 39,108.16 106,062.32 1,171,697.80 371,465.64 1,093,976.52 233,287.60	27,895.32 4,873.00 35,916.36 10,202.50 (1,561.04 14,294.76 265,283.14 1,440.72 172,547.04 36,983.70	0.30 0.53 0.31 0.20 0.09 0.25 2.75 0.87 2.57 0.55 1.24	
VANGUARD FTSE DEVELOPED MARKETS ETF VANGUARD FTSE DEVELOPED MARKETS ETF VANGUARD TOTAL INTL STOCK	921943858 921943858 921909768 921909768 921909768 921909768 921909768 921909768 921909768	VEA VEA VXUS VXUS VXUS VXUS VXUS VXUS VXUS VXUS	2,484.00 4,430.00 2,614.00 1,375.00 632.00 1,714.00 18,935.00 6,003.00 17,679.00 3,770.00 8,570.00	39.68 49.81 37.17 54.46 64.35 53.54 47.87 61.64 52.12 52.07 52.51	98,565.12 220,658.30 97,162.38 74,882.50 40,669.20 91,767.56 906,414.66 370,024.92 921,429.48 196,303.90 450,010.70	50.91 50.91 50.91 61.88 61.88 61.88 61.88 61.88 61.88	126,460.44 225,531.30 133,078.74 85,085.00 39,108.16 106,062.32 1,171,697.80 371,465.64 1,093,976.52 233,287.60 530,311.60	27,895.32 4,873.00 35,916.36 10,202.50 (1,561.04) 14,294.76 265,283.14 1,440.72 172,547.04 36,983.70 80,300.90	0.30 0.53 0.31 0.20 0.09 0.25 2.75 0.87 2.57 0.55 1.24 0.08	

PFM Asset Management LLC



For the Month Ending July 31, 2024

SUNLINE EMPLOYEES RETIREME	ENT NON-BA	ARGAIN -							
Security Type/Description Dated Date/Coupon/Maturity	CUSIP	Ticker	Shares	Average Cost/Share	Original Cost	Market Price	Market Value	Unreal G/L on Cost	Percentage
Exchange-Traded Fund - Equity									
VANGUARD TOTAL INTL STOCK	921909768	VXUS	2,875.0	51.82	148,982.21	61.88	177,905.00	28,922.79	0.42
VANGUARD TOTAL INTL STOCK	921909768	VXUS	2,469.0	56.20	138,757.80	61.88	152,781.72	14,023.92	0.36
VANGUARD TOTAL STOCK MKT ETF	922908769	VTI	15,479.0	169.04	2,616,570.16	272.57	4,219,111.03	1,602,540.8	9.90
VANGUARD TOTAL STOCK MKT ETF	922908769	VTI	4,931.0) 195.76	965,292.56	272.57	1,344,042.67	378,750.1	3.15
VANGUARD TOTAL STOCK MKT ETF	922908769	VTI	433.0	233.92	101,287.36	272.57	118,022.81	16,735.4	0.28
VANGUARD TOTAL STOCK MKT ETF	922908769	VTI	2,635.0	261.82	689,895.70	272.57	718,221.95	28,326.2	1.69
VANGUARD TOTAL STOCK MKT ETF	922908769	VTI	983.0	191.49	188,234.67	272.57	267,936.31	79,701.6	1 0.63
VANGUARD TOTAL STOCK MKT ETF	922908769	VTI	138.0	216.58	29,888.04	272.57	37,614.66	7,726.62	0.09
VANGUARD TOTAL STOCK MKT ETF	922908769	VTI	20,562.0	204.04	4,195,470.48	272.57	5,604,584.34	1,409,113.80	13.15
VANGUARD TOTAL STOCK MKT ETF	922908769	VTI	500.0) 199.58	99,790.00	272.57	136,285.00	36,495.0	0.32
VANGUARD TOTAL STOCK MKT ETF	922908769	VTI	1,551.0	226.21	350,851.40	272.57	422,756.07	71,904.6	7 0.99
VANGUARD TOTAL STOCK MKT ETF	922908769	VTI	499.0) 198.24	98,921.76	272.57	136,012.43	37,090.63	7 0.32
VANGUARD TOTAL STOCK MKT ETF	922908769	VTI	2,790.0	225.33	628,670.70	272.57	760,470.30	131,799.60	1.78
Security Type Sub-Total			143,110.00)	14,704,535.05	4,057.26	19,291,068.11	4,586,533.06	5 45.27
Money Market Mutual Fund									
FIRST AMERICAN GOVERNMENT OBLIGATION	31846V567	FGZXX	594,075.6	1.00	594,075.64	1.00	594,075.64	0.00) 1.39
- Z Security Type Sub-Total			594,075.64	•	594,075.64	1.00	594,075.64	0.00	1.39
Mutual Fund - Bond			334,073.0-	•	334,073.04	1.00	394,073.04	0.00	1.53
BAIRD CORE PLUS BOND - INST	057071870	BCOIX	460,733.0	10.93	5,036,070.27	10.19	4,694,869.25	(341,201.02	2) 11.01
BBH LIMITED DURATION I	05528X851	BBBIX	0.00		0.35	10.37	0.35		-
DOUBLELINE CORE FIXED INCOME I	258620301	DBLFX	192,531.1	10.47	2,016,747.40	9.28	1,786,689.44		
MAINSTAY MACKAY HIGH YIELD CORP BD R6	56063N881	MHYSX	132,076.0		684,552.17	5.18	684,153.77	` '	•
PRUDENTIAL TOTAL RETRN BND-Q	74440B884	PTRQX	313,438.8		4,212,807.34	12.05	3,776,938.32	•	-
VOYA INTERMEDIATE BOND R6	92913L569	IIBZX	205,350.0	5 10.05	2,063,199.00	8.80	1,807,080.53		-
Security Type Sub-Total			1,304,129.10	5	14,013,376.53	55.87	12,749,731.66	(1,263,644.87	29.91

PFM Asset Management LLC

Account



For the Month Ending July 31, 2024

SUNLINE EMPLOYEES RETIREM	ENT NON-BA	ARGAIN -							
Security Type/Description Dated Date/Coupon/Maturity Mutual Fund - Equity	CUSIP	Ticker	Shares	Average Cost/Share	Original Cost	Market Price	Market Value	Unreal G/L on Cost	Percentage
GOLDMAN SACHS GQG PTNRS INTL OPPS INSTL	38147N293	GSIMX	34,546.06	19.28	666,093.46	23.23	802,504.99	136,411.53	1.88
HARDING LOEVNER INTERNATIONAL EQUITY POR	412295107	HLMIX	18,332.57	28.93	530,449.56	26.89	492,962.69	(37,486.87)	1.16
HRTFRD SCHR EM MRKT EQ-SDR	41665H789	SEMTX	20,162.83	15.19	306,364.44	17.12	345,187.69	38,823.25	0.81
JOHCM INTERNATIONAL SELECT I	46653M849	JOHIX	21,021.51	26.08	548,223.76	24.49	514,816.74	(33,407.02)	1.21
Security Type Sub-Total			94,062.97		2,051,131.22	91.73	2,155,472.11	104,340.89	5.06
Separate Account									
ATEL PRIVATE DEBT PARTNERS II	ATEL00020	SA407	45,325.00	1.00	45,325.00	91.39	41,420.89	(3,904.11)	0.09
ATEL PRIVATE DEBT PARTNERS II	ATEL00020	SA407	21,070.00	1.00	21,070.00	91.39	19,255.12	(1,814.88)	
ATEL PRIVATE DEBT PARTNERS II	ATEL00020	SA407	49,000.00	1.00	49,000.00	91.39	44,779.34	(4,220.66)	0.11
ATEL PRIVATE DEBT PARTNERS II	ATEL00020	SA407	49,980.00	1.00	49,980.00	91.39	45,674.92	(4,305.08)	0.11
ATEL PRIVATE DEBT PARTNERS II	ATEL00020	SA407	45,325.00	1.00	45,325.00	91.39	41,420.89	(3,904.11)	0.10
ATEL PRIVATE DEBT PARTNERS II	ATEL00020	SA407	24,500.00	1.00	24,500.00	91.39	22,389.67	(2,110.33)	0.05
ATEL PRIVATE DEBT PARTNERS II	ATEL00020	SA407	49,000.00	1.00	49,000.00	91.39	44,779.34	(4,220.66)	0.11
ATEL PRIVATE DEBT PARTNERS II	ATEL00020	SA407	45,325.00	1.00	45,325.00	91.39	41,420.88	(3,904.12)	0.10
ATEL PRIVATE DEBT PARTNERS II	ATEL00020	SA407	45,325.00	1.00	45,325.00	91.39	41,420.88	(3,904.12)	0.10
ATEL PRIVATE DEBT PARTNERS II	ATEL00020	SA407	8,379.74	1.00	8,379.74	91.39	7,657.94	(721.80)	0.02
ATEL PRIVATE DEBT PARTNERS II	ATEL00020	SA407	45,325.00	1.00	45,325.00	91.39	41,420.89	(3,904.11)	0.10
GOLUB CAPITAL PARTNERS INT'L XIV	GOLUB0091	SA468	180,000.00	1.00	180,000.00	114.14	205,449.34	25,449.34	0.48
GOLUB CAPITAL PARTNERS INT'L XIV	GOLUB0091	SA468	1,239,328.00	1.00	1,239,328.00	114.14	1,414,550.66	175,222.66	3.32
NB SECONDARY OPPORTUNITIES V OFFSHORE	NBSOFV008	SA426	147,000.00	1.00	147,000.00	136.91	201,253.38	54,253.38	0.47
NB SECONDARY OPPORTUNITIES V OFFSHORE	NBSOFV008	SA426	8,933.57	1.00	8,933.57	136.91	12,230.69	3,297.12	0.03
NB SECONDARY OPPORTUNITIES V OFFSHORE	NBSOFV008	SA426	252,000.00	1.00	252,000.00	136.91	345,005.81	93,005.81	0.81
NB SECONDARY OPPORTUNITIES V OFFSHORE	NBSOFV008	SA426	105,000.00	1.00	105,000.00	136.91	143,752.42	38,752.42	0.34

PFM Asset Management LLC



For the Month Ending July 31, 2024

Accrued Interest							\$0.00		
Securities Sub-Total			\$5,482,298.74		\$38,478,126.12	\$7,434.86	\$42,625,155.16	\$4,147,029.04	100.05%
Managed Account Sub-Total			5,482,298.74		38,478,126.12	7,434.86	42,625,155.16	4,147,029.04	100.05
Security Type Sub-Total			3,301,329.97		3,301,329.97	2,465.69	4,001,512.73	700,182.76	9.41
NB SECONDARY OPPORTUNITIES V OFFSHORE	NBSOFV008	SA426	191,676.07	1.00	191,676.07	136.91	262,418.09	70,742.02	0.62
NB SECONDARY OPPORTUNITIES V OFFSHORE	NBSOFV008	SA426	180,319.43	1.00	180,319.43	136.91	246,870.04	66,550.61	0.58
NB SECONDARY OPPORTUNITIES V OFFSHORE	NBSOFV008	SA426	127,930.57	1.00	127,930.57	136.91	175,145.99	47,215.42	0.41
NB SECONDARY OPPORTUNITIES V OFFSHORE	NBSOFV008	SA426	309,750.00	1.00	309,750.00	136.91	424,069.64	114,319.64	0.99
NB SECONDARY OPPORTUNITIES V OFFSHORE	NBSOFV008	SA426	130,837.59	1.00	130,837.59	136.91	179,125.91	48,288.32	0.42
Separate Account									
Security Type/Description Dated Date/Coupon/Maturity	CUSIP	Ticker	Shares	Average Cost/Share	Original Cost	Market Price	Market Value	Unreal G/L on Cost	Percentage
SUNLINE EMPLOYEES RETIRE									

Total Investments \$42,625,155.16

SunLine Transit Agency

CONSENT CALENDAR

DATE: September 25, 2024 RECEIVE & FILE

TO: Finance/Audit Committee

Board of Directors

RE: Ridership Report for July 2024

Summary:

Mon	thly Ridership		Monthly Variance			
	July 24	July 23	Net	Percent		
Fixed Route	193,744	186,280	7,464	4.0%		
SunRide	2,019	1,228	791	64.4%		
Taxi Voucher*	152	173	(21)	(12.1)%		
SunDial	9,493	9,836	(343)	(3.5)%		
Total	205,408	197,517	7,891	(4.0)%		

*Taxi Voucher rides are included for the system total; however, they are not NTD reportable.

Yearly Ridership									
Fiscal Year 2024	205,408								
Fiscal Year 2023	197,517								
Ridership Increase	7,891								

Fiscal year to date system ridership increased by 7,891 rides or 4.0% compared to the previous fiscal year. The baseline of the attached COVID-19 Recovery chart is calendar year 2020, this allows a comparison of three (3) years.

Recommendation:

Receive and file.

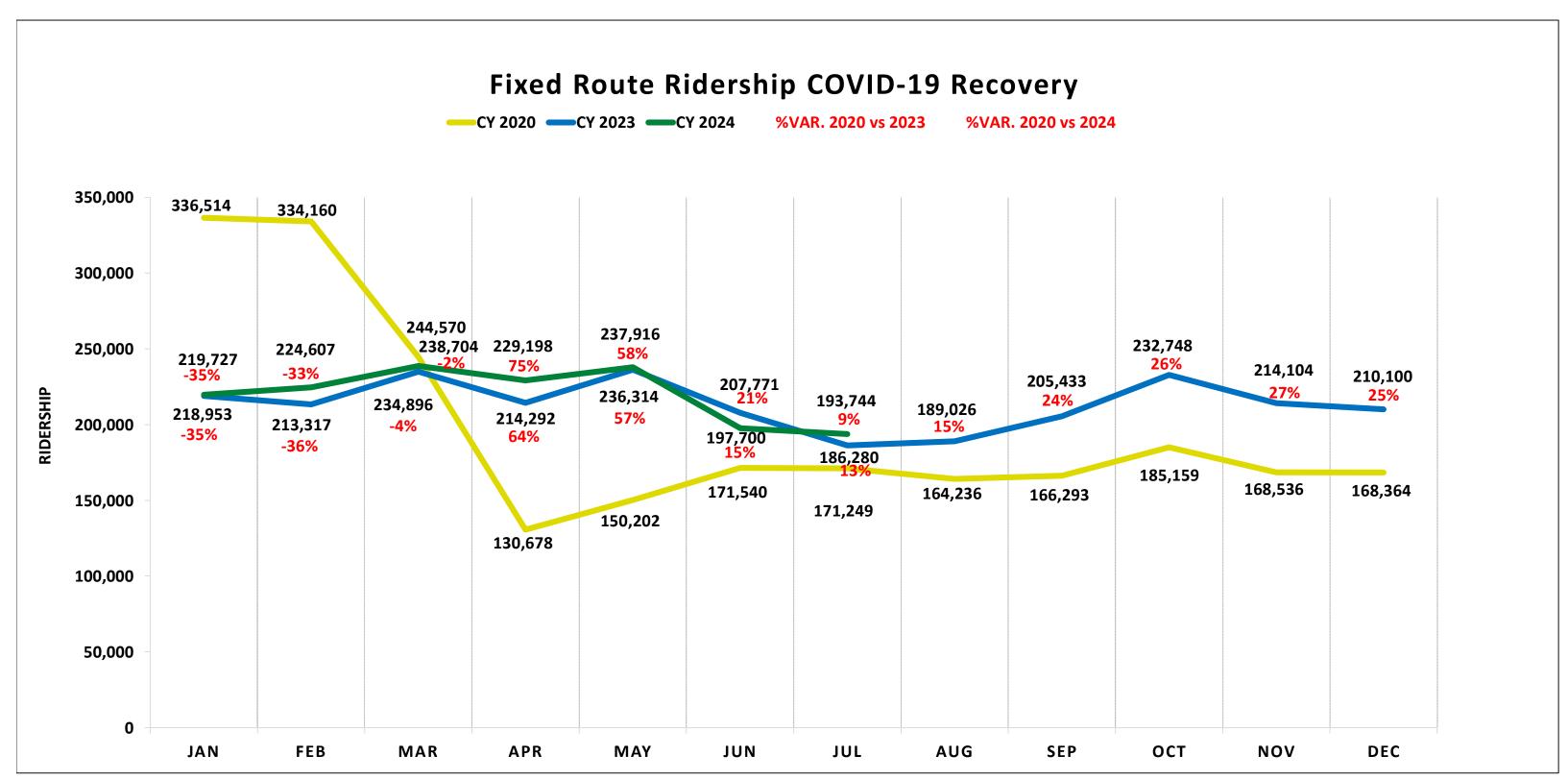


SunLine Transit Agency Monthly Ridership Report July 2024

IIIUG to the	Tuturo			FY 2024	FY 2023	Month	ly KPI				
	Fixed Route	Jul 2024	Jul 2023	YTD	YTD	Passengers/ Rev. Hours	Passengers/ Rev. Miles	Bik	es	Wheel	chairs
								Monthly	FYTD	Monthly	FYTD
Route 1EV	Coachella - Hwy 111 - Palm Desert Mall	45,610	46,003	45,610	46,003	16.2	1.4	1,748	1,748	236	236
Route 1WV	Palm Springs - Hwy 111 - Palm Desert Mall	33,428	36,728	33,428	36,728	13.3	1.1	1,168	1,168	236	236
Route 2	Desert Hot Springs - Palm Springs - Cathedral City	60,420	57,517	60,420	57,517	17.1	1.3	2,005	2,005	564	564
Route 3	Desert Hot Springs - Desert Edge	6,186	3,985	6,186	3,985	7.8	0.5	237	237	103	103
Route 4	Westfield Palm Desert - Palm Springs	17,270	16,432	17,270	16,432	9.7	0.7	548	548	106	106
Route 5	Desert Hot Springs - CSUSB - Palm Desert	1,863	1,165	1,863	1,165	3.9	0.2	88	88	5	5
Route 6	Coachella - Fred Waring - Westfield Palm Desert	3,429	3,004	3,429	3,004	6.5	0.5	115	115	33	33
Route 7	Bermuda Dunes - Indian Wells - La Quinta	5,274	5,203	5,274	5,203	6.5	0.5	255	255	9	9
Route 8	North Indio - Coachella -Thermal/Mecca	16,309	12,984	16,309	12,984	10.6	0.7	490	490	69	69
Route 9	North Shore - Mecca - Oasis	2,395	2,270	2,395	2,270	4.1	0.2	47	47	4	4
Route 10	Indio - CSUSB - San Bernardino - Metrolink	1,560	989	1,560	989	17.0	0.1	25	25	9	9
Route 200 SB	Palm Springs High School AM Tripper	-	-	-	-	-	-		-		-
Route 400 SB	Raymond Cree / Palm Springs HS Tripper	-	-	-	-	-	-		-		-
Route 401 SB	Palm Canyon / Stevens AM Tripper	-	-	-	-	-	-		-		-
Route 402 NB	Palm Canyon / Stevens AM Tripper	-	-	-	-	-	-		-		-
Route 403 NB	Vista Chino /Sunrise PM Tripper	-	-	-	-	-	-		-		-
Route 500 SB	Westfield Palm Desert PM Tripper	-	-	-	-	-	-		-		-
Route 501 NB	Palm Desert High School AM Tripper	-	-	-	-	-	-		-		-
Route 700 SB/NB	Harris / Washington - Calle Madrid / Ave Vallejo AM Tripper	-	-	-	-	-	-		-		-
Route 701 SB/NB	Harris / Washington - Calle Madrid / Ave Vallejo PM Tripper	-	-	-	-	-	-		-		-
Route 800 NB	Shadow Hills High School AM Tripper	-	-	-	-	-	-		-		-
Route 801 SB	Jackson / 44th PM Tripper	-	-	-	-	-	-		-		-
Route 802 SB	Hwy 111 / Golf Center Pkwy PM Tripper	-	-	_	-	_	-		_		-
Route 803 NB	Shadow Hills High School AM Tripper	-	-	-	-	-	-		-		-
	Fixed Route Total	193,744	186,280	193,744	186,280	12.2	0.8	6,726	6,726	1,374	1,374
SunRide		2,019	1,228	22,667	1,228	0.8	0.2	·		·	
Taxi Voucher		152	173	1,987	173						
SunDial		9,493	9,836	119,953	9,836	2.1	0.1				
•	System Total	205,408	197,517	338,351	197,517	9.0	0.7				
	5 ,515	Jul-24	Jul-23	000,001	,	0.0	· · ·				
	Weekdays:		20								
	Saturdays:		5								
	Saturdays:		6								
	Total Days:		31								

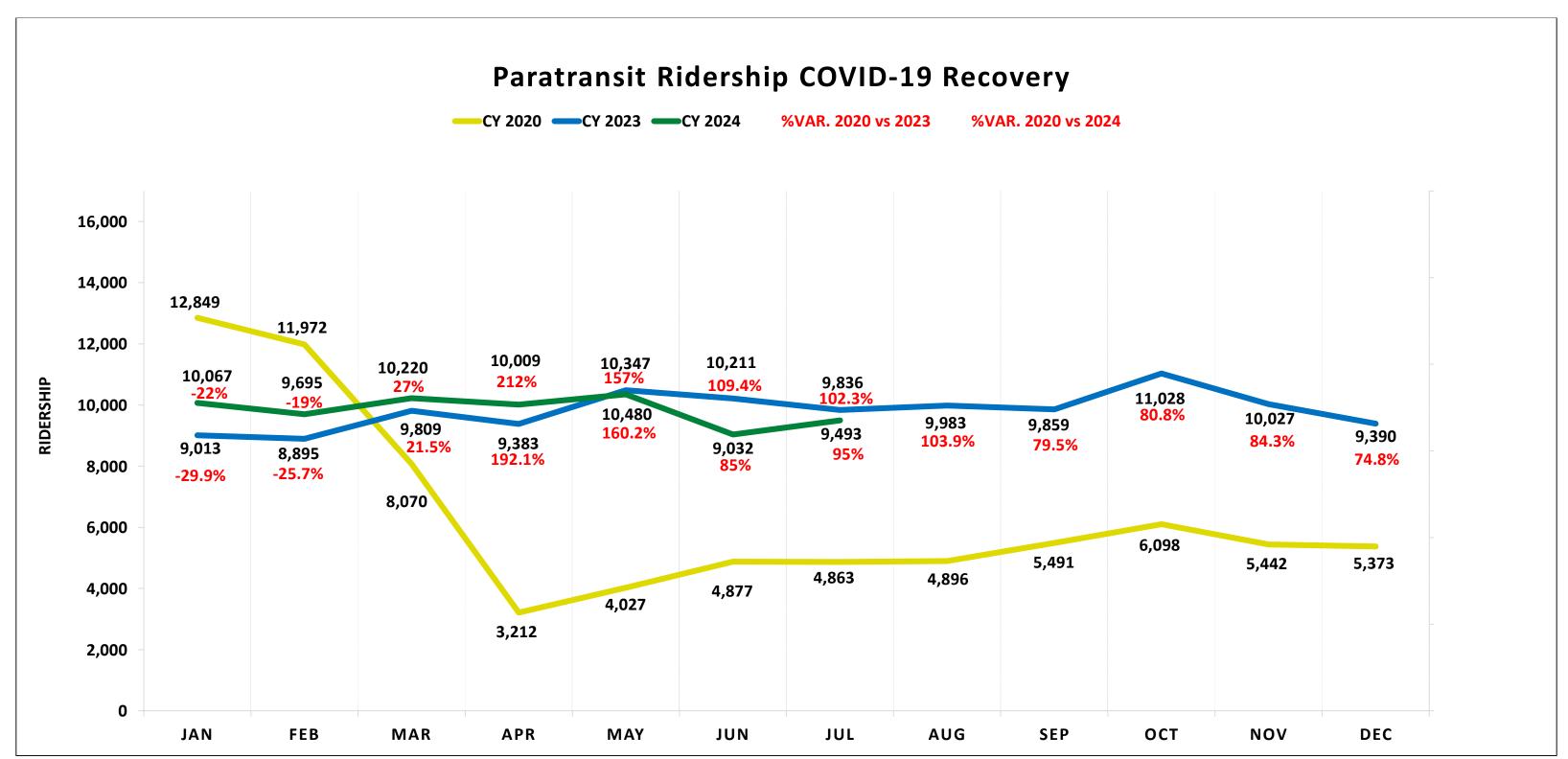
Haul Pass COD contributed with 3,278 rides, CSUSB with 474 rides.

Mobile Ticketing contributed with 23,860 rides, the total for July 2024 includes 136 paratransit mobile tickets.



The COVID-19 pandemic caused a major national and global disruption with closures of businesses, schools and entertainment venues due to the implementation of national and statewide public health policies. Variances are in red close to their corresponding ridership number. 2023 and 2024 are referring to the baseline of 2020.

CY 2020 will remain on the chart since it is the baseline needed to compare ridership recovery for CY 2023 & CY 2024. CY 2021/2022 have been removed to reflect the two (2) most recent years in recovery.



The COVID-19 pandemic caused a major national and global disruption with closures of businesses, schools and entertainment venues due to the implementation of national and statewide public health policies. Variances are in red close to their corresponding ridership number. 2023 and 2024 are referring to the baseline of 2020.

CY 2020 will remain on the chart since it is the baseline needed to compare ridership recovery for CY 2023 & CY 2024. CY 2021/2022 have been removed to reflect the two (2) most recent years in recovery.

SunLine Transit Agency

CONSENT CALENDAR

DATE: September 25, 2024 RECEIVE & FILE

TO: Finance/Audit Committee

Board of Directors

RE: SunDial Operational Notes for July 2024

Summary:

The attached report summarizes SunDial's operation for the month of July 2024. This report identifies that for the month of July, the on-time performance for SunDial did meet the internal service goal of 85% which is comparable to the fixed route service goal. The on-time performance for the month of July was 89.1%.

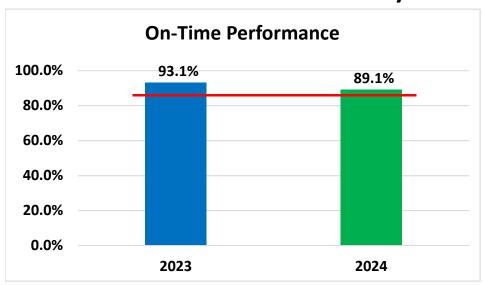
Fiscal-year-to-date, SunDial has maintained an on-time performance of 90.6%. Total vehicle miles for July 2024 decreased by 1,044 compared to July 2023. Total trips for the month of July were 9,064. When compared to July 2023, this is a decrease of 158 trips or 1.7%.

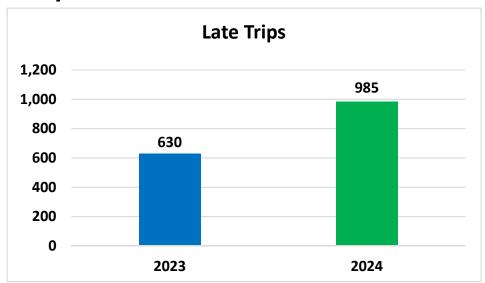
The total number of passengers for the month of July 2024 was 9,493, which indicates a decrease of 343 passengers or 3.5% when compared to July 2023. Mobility device boardings for July 2024 decreased by 220 or 15% when compared to July 2023. During this month, the field supervisors conducted a total of 76 onboard inspections and 87 safety evaluations, which included pre-trip inspections and trailing evaluations. The supervisors have exceeded their monthly on-board evaluations goal of 60 by 16, indicating an increase of 73% when compared to July 2023. Similarly, they have also exceeded their safety evaluations goal of 60 by 17, indicating an increase of 71% when compared to July 2023.

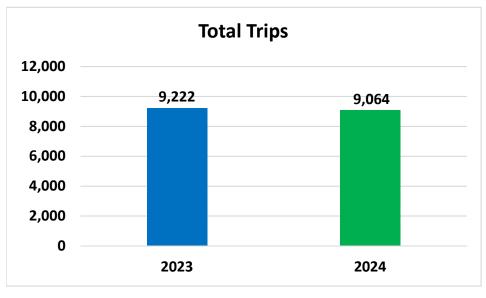
Recommendation:

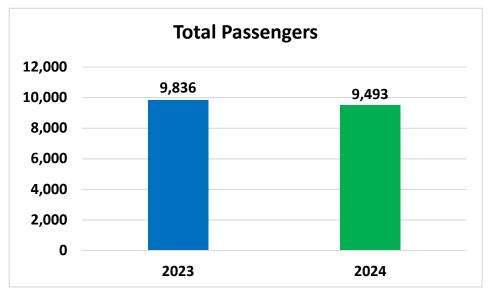
Receive and file.

Paratransit Operational Charts July 2023 vs. July 2024

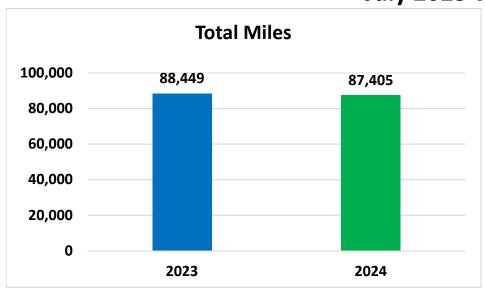


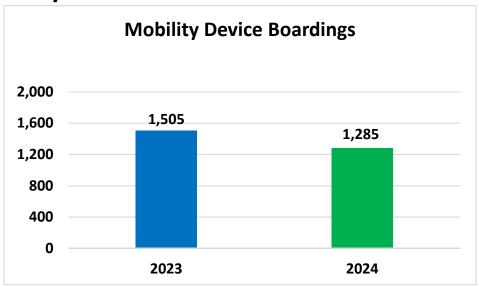


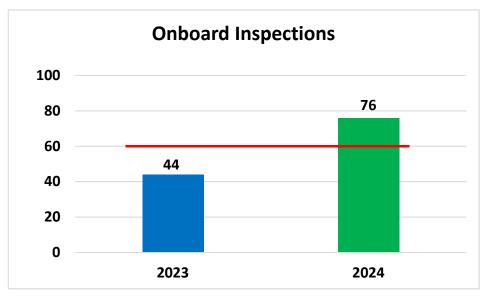


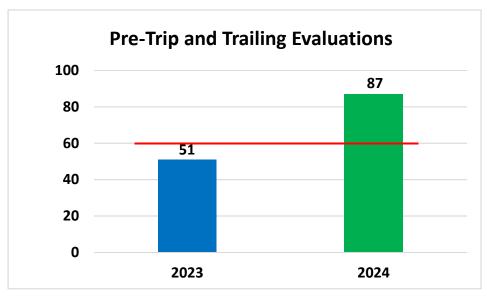


Paratransit Operational Charts July 2023 vs. July 2024









SunLine Transit Agency

CONSENT CALENDAR

DATE: September 25, 2024 RECEIVE & FILE

TO: Finance/Audit Committee

Board of Directors

RE: Metrics for July 2024

Summary:

The metrics packet includes data highlighting on-time performance, early departures, late departures, late cancellations, operator absences, fixed route customer complaints, paratransit customer complaints, advertising revenue, and system performance. SunRide performance includes system-wide metrics, trip booking method and geo-fence metrics for Desert Hot Springs/Desert Edge, Palm Desert, Coachella, Mecca/North Shore, Indio, Cathedral City, La Quinta and Palm Springs. Included in this packet is ridership data for the mobile ticketing usage of the Token Transit application and the Haul Pass programs with the various High Schools in the Coachella Valley, College of the Desert (COD) and California State University San Bernardino (CSUSB) Palm Desert Campus.

SunRide

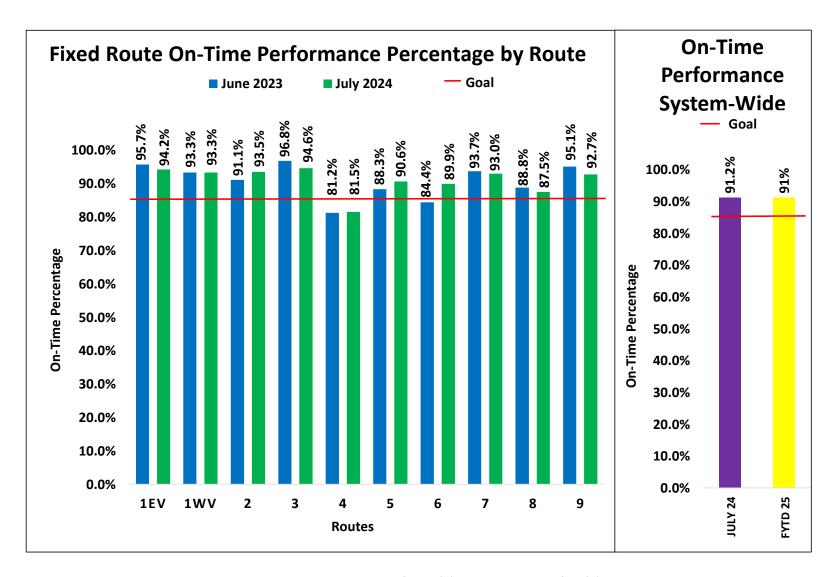
- SunRide has continued to see growth year-over-year. July 2024 saw the following increase percentages when compared to July 2023:
 - System-wide saw an increase of 66% over July 2023 and an increase of 14% over June 2024.
 - Cathedral City is up 19% over July 2023 but is down 38% when compared to May 2024 so we will be monitoring ridership trends in this geo-fence.
 - Desert Hot Springs is up 65% over July 2023 and increased 14% over June 2024
 - Indio is up 85% when compared to July 2023 and increased 9 % over June 2024.
 - Mecca North Shore is up 116% when compared to July 2023, again, due in large part to SunRide supplementing Route 9 between 10:00 am and 2:00 pm.
 - o Palm Desert was up 88% when compared to July 2023 and increased 30% when compared to June 2024.

Fixed Route

- Fixed route's on-time performance remained consistent, with 91.2% in June 2024 and 91.2% in July 2024. For July, the agency exceeded the service standard goal of 85%.
 - Route 4 did not meet its service standard goal due to ongoing road work on Sunrise Way, Gene Autry Trail, and Vista Chino in Palm Springs.
- Late departures decreased by 0.4% in July 2024 compared to the previous month.
- Early departures increased by 0.3% in July 2024 compared to the previous month.
- For the month of July 2024, 23% of SunLine's fixed route operator workforce was absent when compared to July 2023 at 24%.
- For the month of July 2024, workforce was at a total of 140 operators when compared to July 2023 at 141 operators.

Recommendation:

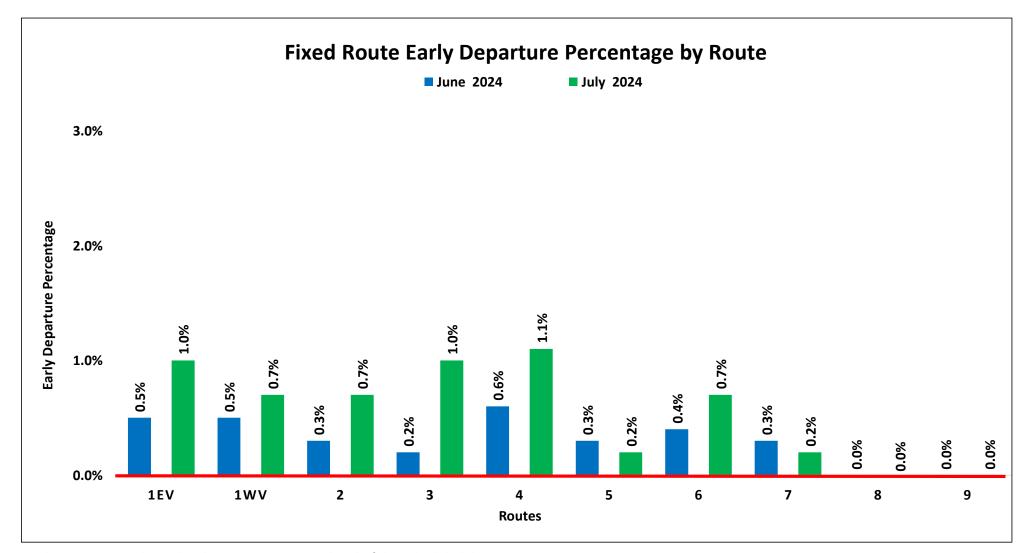
Receive and file.



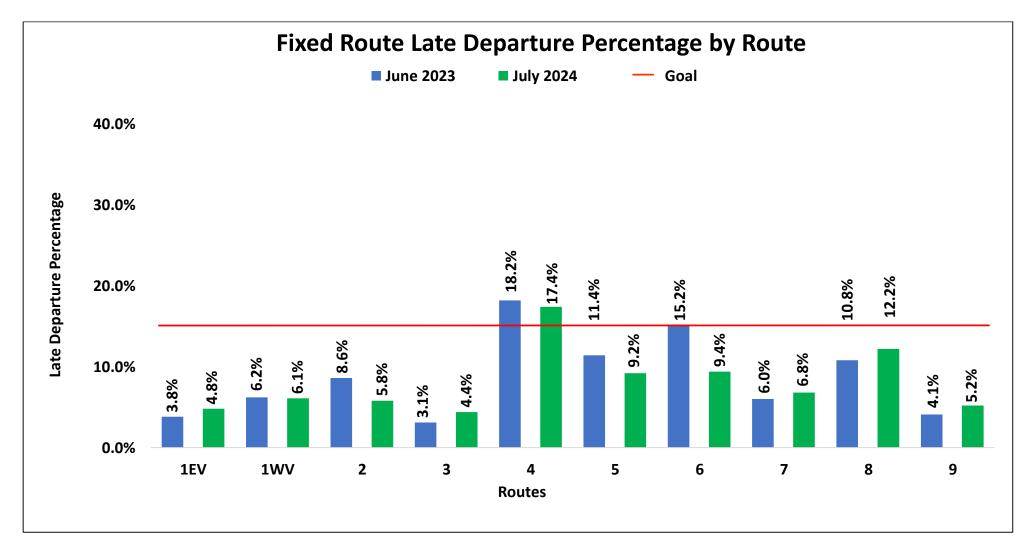
On-Time: When a trip departs a time point within a range of zero (0) minutes early to five (5) minutes late.

Goal: Minimum target for On-Time Performance is 85%.

Note: For the month of July 2024, the Agency's on-time performance was at 91.2%, when compared to July 2023 at 93.3%. This is a decrease of 2.1%.



Early Departure: When a bus leaves a time point ahead of the scheduled departure time. Goal: To reduce early departures to 0%.

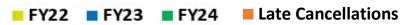


Late Departure: When a bus leaves a time point after the scheduled departure time and the route is running late with a departure greater than five (5) minutes.

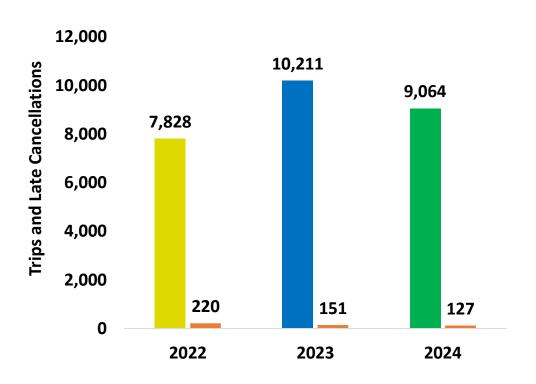
Goal: To ensure late departures remain below 15%.

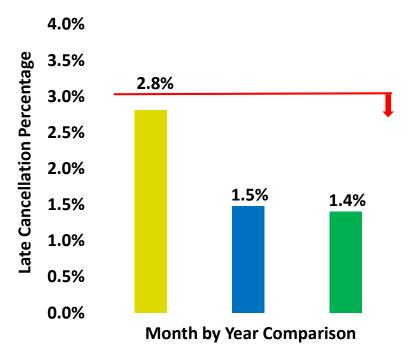
Paratransit Total Trips vs. Late Cancellations July









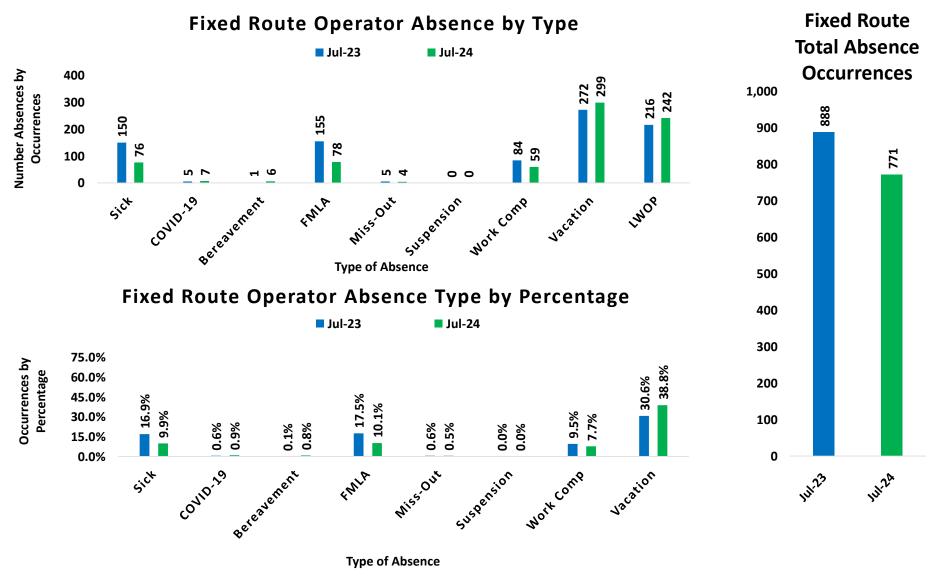


Trip: A one-way trip booked by the rider. A round trip is counted as two (2) trips.

Late Cancellation: A trip for which a rider cancels two (2) hours or less before the scheduled pick-up time.

Goal for Late Cancellations: 3% or below.

Total Trips: Total one-way trips completed.

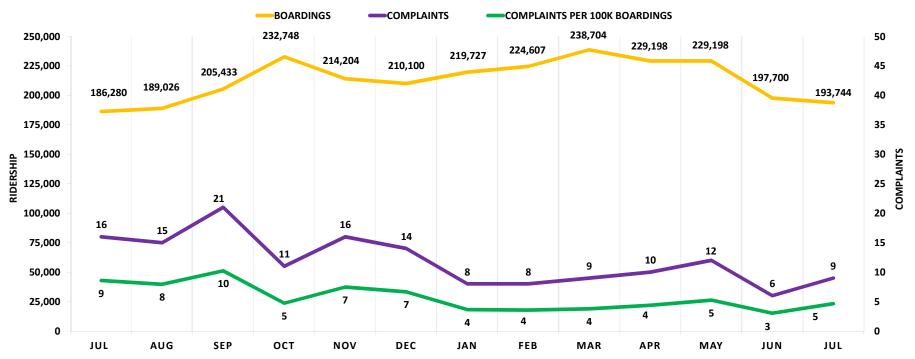


This chart includes unplanned/unscheduled and COVID-19 absences for Fixed Route drivers.

For the month of July 2024, 23% of SunLine's fixed route operator workforce was absent when compared to July 2023 at 24%.

For the month of July 2024, workforce was at a total of 140 operators when compared to July 2023 at 141 operators.

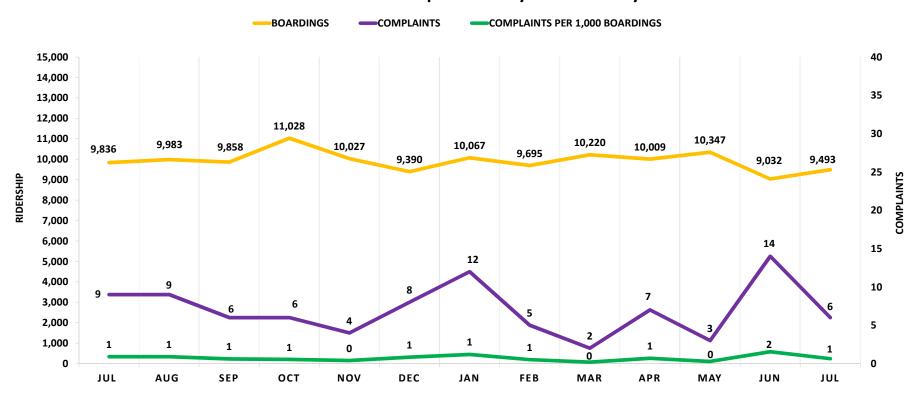
Fixed Route Customer Complaints July 2023 to July 2024



This chart represents the number of boardings and total valid complaints, as well as the number of valid complaints per 100,000 boardings for the fixed route system.

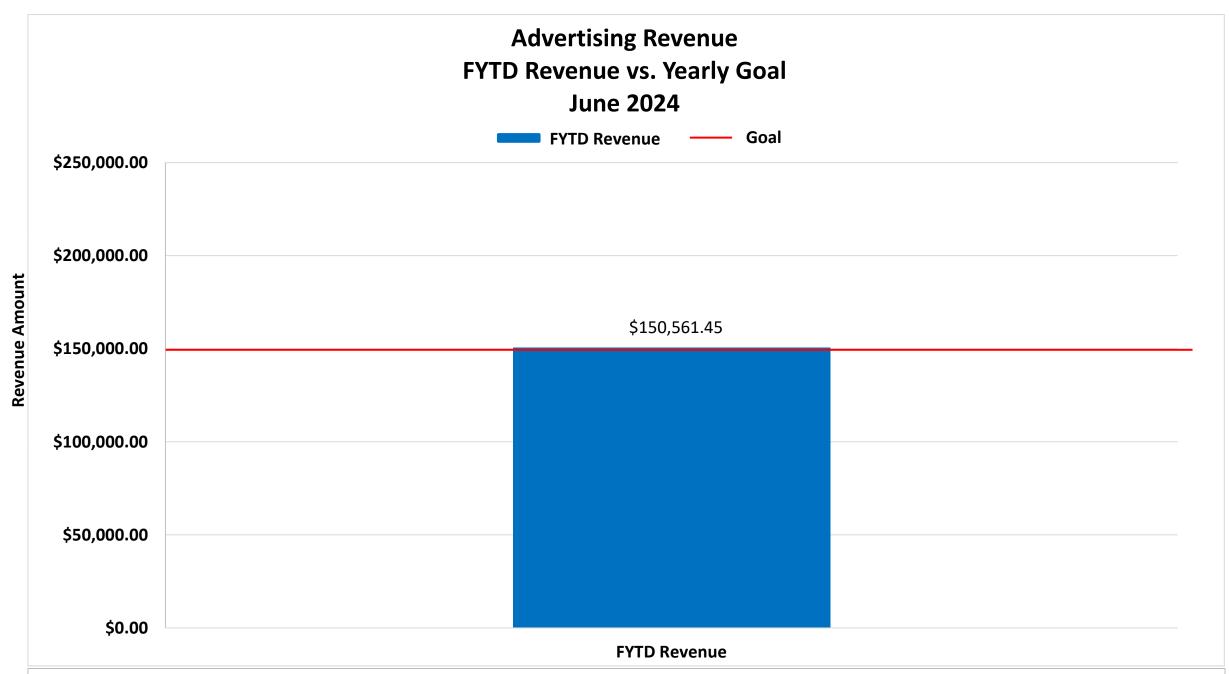
For the month of July, 99.99% of our total boardings did not receive a complaint.

Paratransit Customer Complaints July 2023 to July 2024

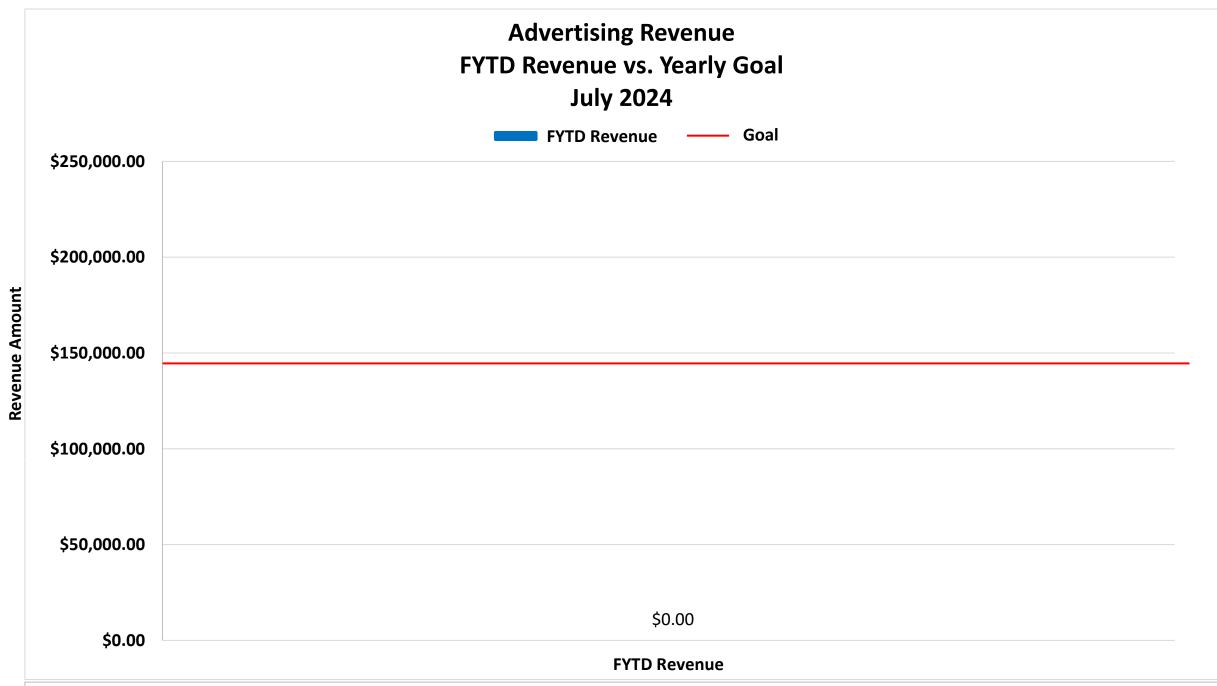


This chart represents the total number of boardings and valid complaints, as well as the number of valid complaints per 1,000 boardings for the paratansit service.

For the month of July, 99.84% of our total boardings did not receive a complaint.



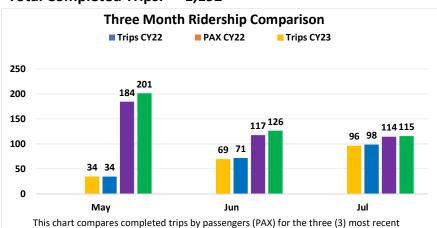
Advertising revenue tracks revenue of invoiced contracts for bus shelter and bus wrap advertising. The graph tracks FYTD revenue versus our yearly goal. The yearly goal for FY24 is \$150,000 (advertising revenues follow Finance Department reporting from the previous two (2) months).



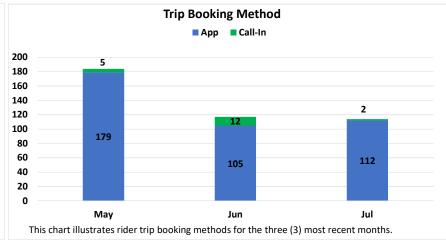
Advertising revenue tracks revenue of invoiced contracts for bus shelter and bus wrap advertising. The graph tracks FYTD revenue versus our yearly goal. The yearly goal for FY25 is \$150,000 (advertising revenues follow Finance Department reporting from the previous two (2) months).

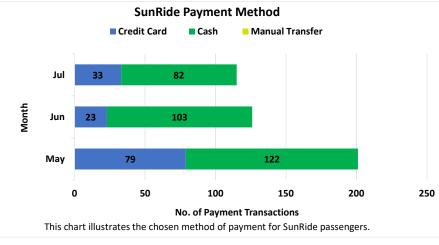
Cathedral City Geo-Fence Metrics CYTD 2024

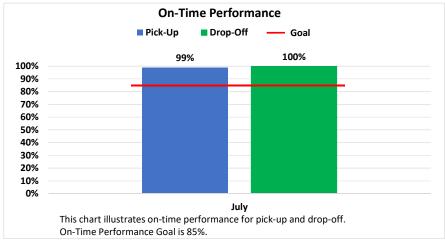
Total Completed Trips: 1,192













Percentage of Trips as Ridesharing: Four (4) percent.

[Based on No. of Shared Rides for the month (4) divided by Total Trips Completed (114).

Customer Satisfaction Rating Avg. rider trip rating 5.0 Goal: 4.5

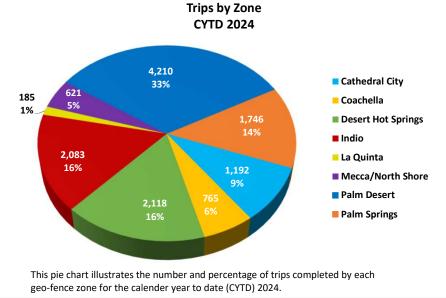


SunRide System-Wide Metrics CYTD 2024

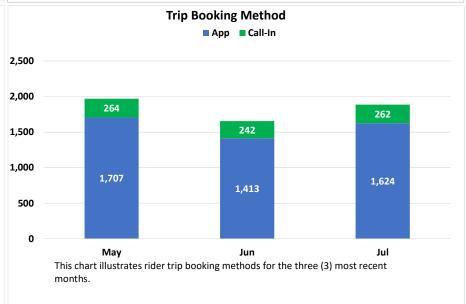
Total Completed Trips: 12,920

Three Month Trips by Passengers Comparison ■ Trips CY23 ■ PAX CY23 ■ Trips CY24 ■ PAX CY24 2,500 2,152 2,019 1,971 2,000 1,886 1,787 1,655 1,256 1,341 1,500 1,139 1,228 1,055 1,135 1,000 500 May June July This chart compares completed trips by passengers (PAX) for the three (3) most recent months.

Total Number of Passengers: 13,920



SunRide Payment Method CYTD 2024 Credit Card Cash Manual Transfer Card 7,128 51% 6,750 49% This pie chart illustrates the chosen method of payment for SunRide passengers by number and percentage of riders for calendar year to date (CYTD) 2024.





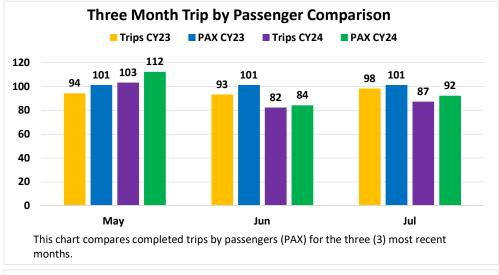
Percentage of Trips System-wide as Ridesharing: 25%.

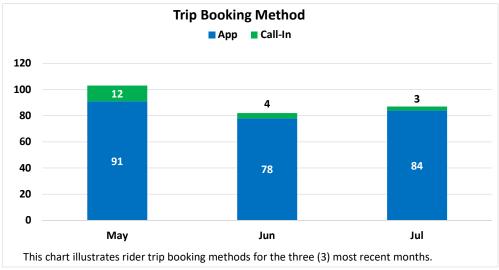
[Based on No. of Shared Rides for the month (467) divided by Total Trips Completed (1,886)].

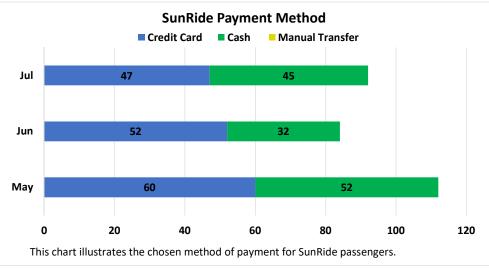
Coachella Geo-Fence Metrics CYTD 2024

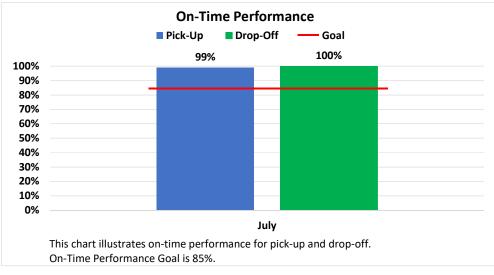
Total Completed Trips: 765

Total Number of Passengers: 854











Combined Zone: Coachella-Indio-LaQuinta Percentage of Trips as Ridesharing: 17%.

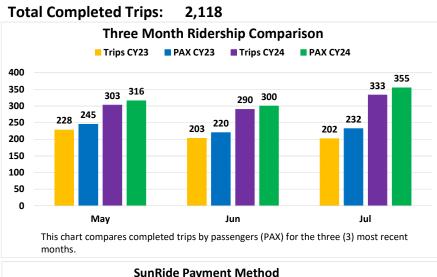
[Based on No. of Shared Rides for the month (74) divided by Total Trips Completed (448).

Customer Satisfaction Rating
Avg. rider trip rating: 5.0

Avg. rider trip rating: 5.0 Goal: 4.5

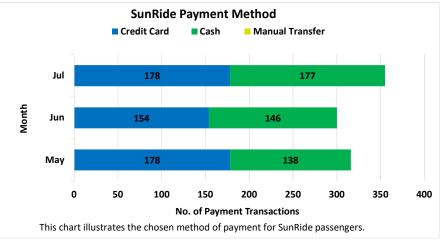


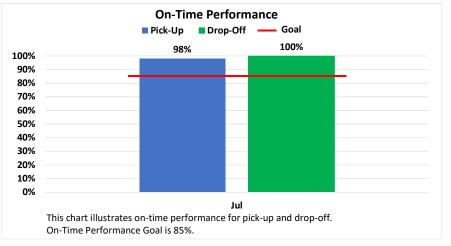
Desert Hot Springs/Desert Edge Geo-Fence Metrics CYTD 2024











Percentage of Trips as Ridesharing: 33%.

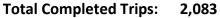
[Based on No. of Shared Rides for the month (109) divided by Total Trips Completed (333).

Customer Satisfaction Rating Avg. rider trip rating 5.0

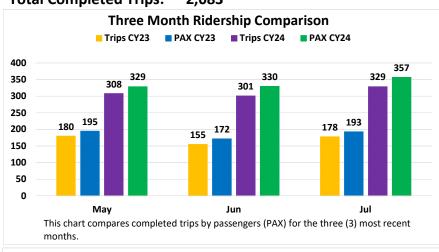
Goal: 4.5

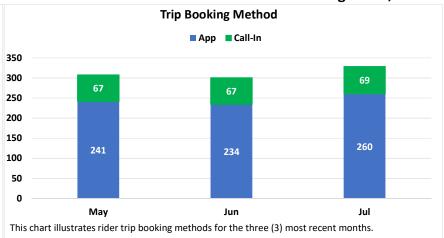


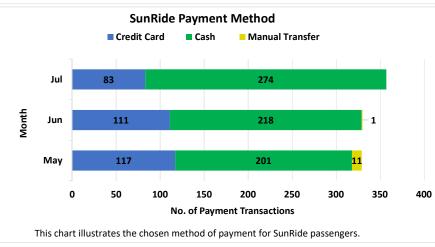
Indio Geo-Fence Metrics CYTD 2024

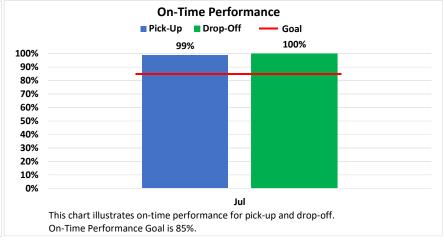


Total Number of Passengers: 2,274









Combined Zone: Coachella-Indio-LaQuinta Percentage of Trips as Ridesharing: 17%.

[Based on No. of Shared Rides for the month (74) divided by Total Trips Completed (448).

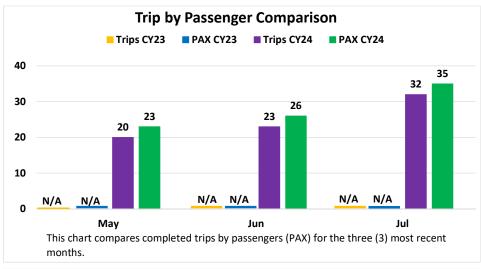
Customer Satisfaction RatingAvg. rider trip rating 4.7
Goal: 4.5

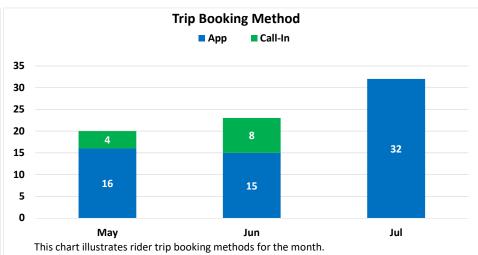


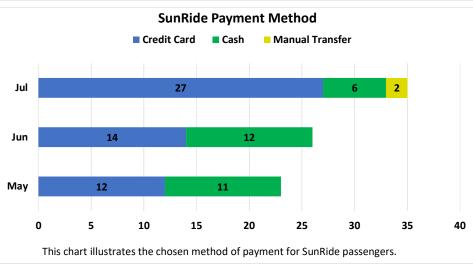
La Quinta Geo-Fence Metrics CYTD 2024

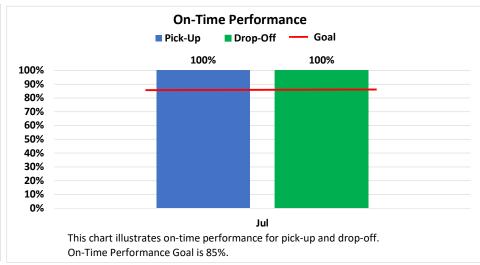
Total Completed Trips: 185

CYTD 2024 Total Number of Passengers: 206











Combined Zone: Coachella-Indio-LaQuinta Percentage of Trips as Ridesharing: 17%.

[Based on No. of Shared Rides for the month (74) divided by Total Trips Completed (448).

Customer Satisfaction Rating

Avg. rider trip rating: 3.7

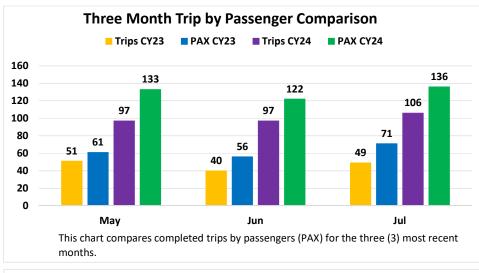
Goal: 4.5

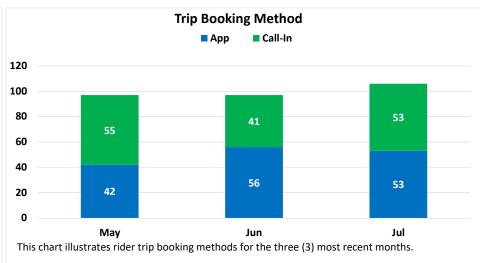


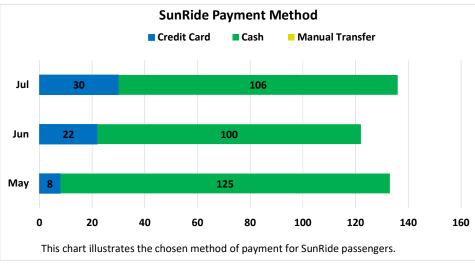
Mecca/North Shore Geo-Fence Metrics CYTD 2024

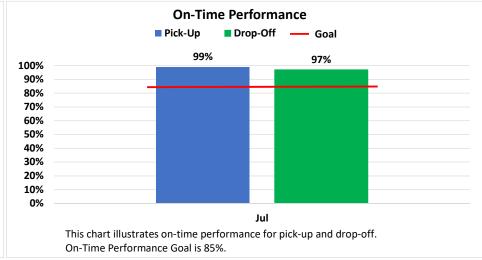
Total Completed Trips: 621

Total Number of Passengers: 785











Percentage of Trips as Ridesharing: Nine (9) percent.

[Based on No. of Shared Rides for the month (10) divided by Total Trips Completed (106).

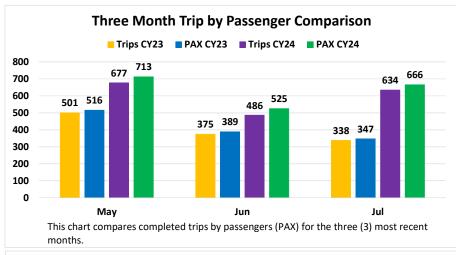
Customer Satisfaction Rating Avg. rider trip rating: 4.8 Goal: 4.5

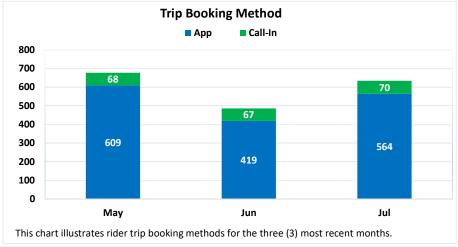


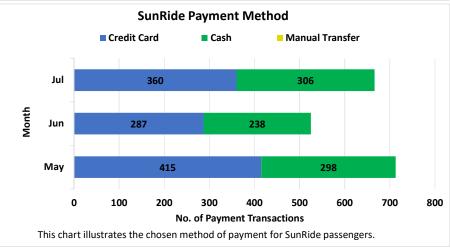
Palm Desert Geo-Fence Metrics CYTD 2024

Total Completed Trips: 4,210

Total Number of Passengers: 4,422











Percentage of Trips as Ridesharing: 38%.

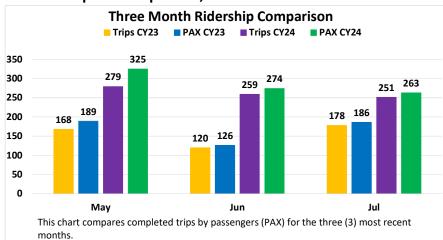
[Based on No. of Shared Rides for the month (242) divided by Total Trips Completed (634).

Customer Satisfaction Rating Avg. rider trip rating: 4.9 Goal: 4.5

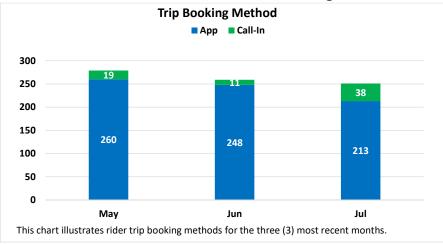



Palm Springs Geo-Fence Metrics CYTD 2024

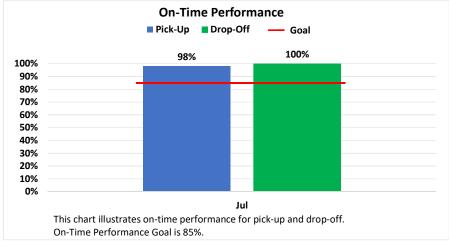














Percentage of Trips as Ridesharing: 11%.

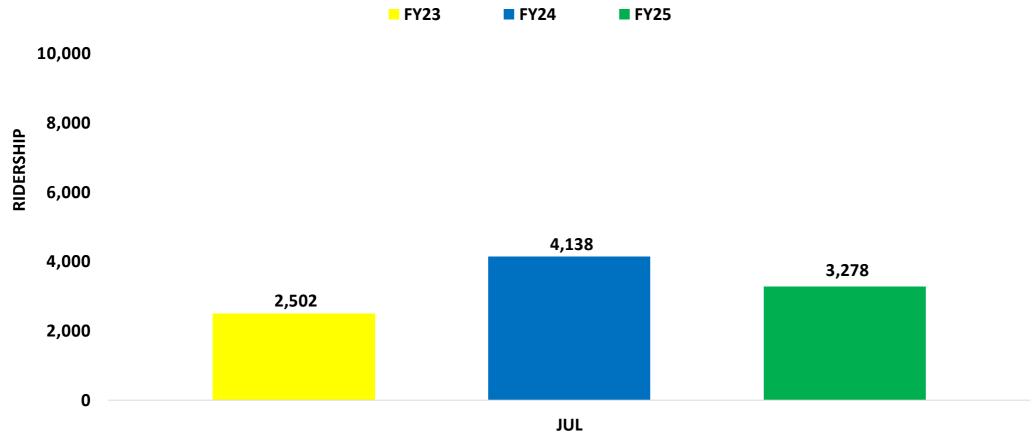
[Based on No. of Shared Rides for the month (28) divided by Total Trips Completed (251).

Customer Satisfaction Rating

Avg. rider trip rating 5.0 Goal: 4.5



Haul Pass COD Ridership - July 2024



The Haul Pass program was introduced in August 2018.

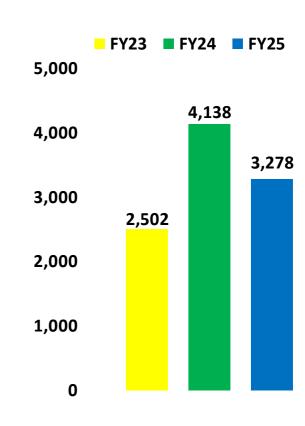
This chart represents monthly ridership on the Haul Pass COD.

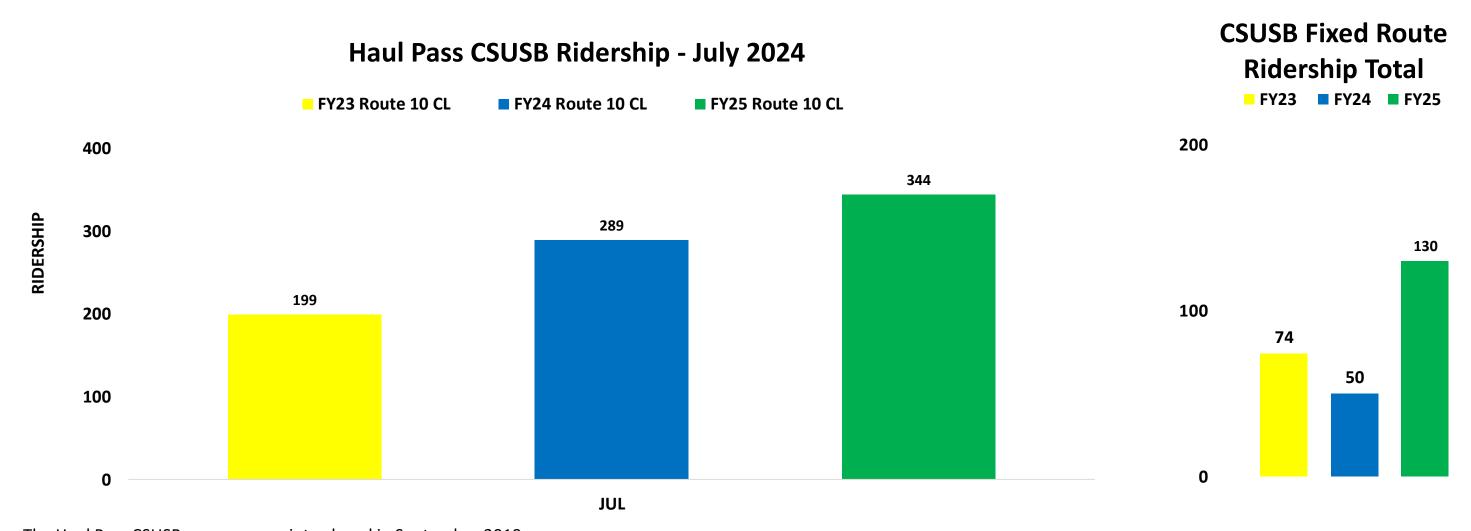
For the month of July 2024, Haul Pass COD contributed with 3,278 rides.

Token Transit contributed 3,075 rides. 31 Day Paper Pass contributed 203 rides.

COD moved over to Token Transit & 31 Day University Paper Pass as of June 3, 2024.

COD Fixed Route Ridership Year to Date





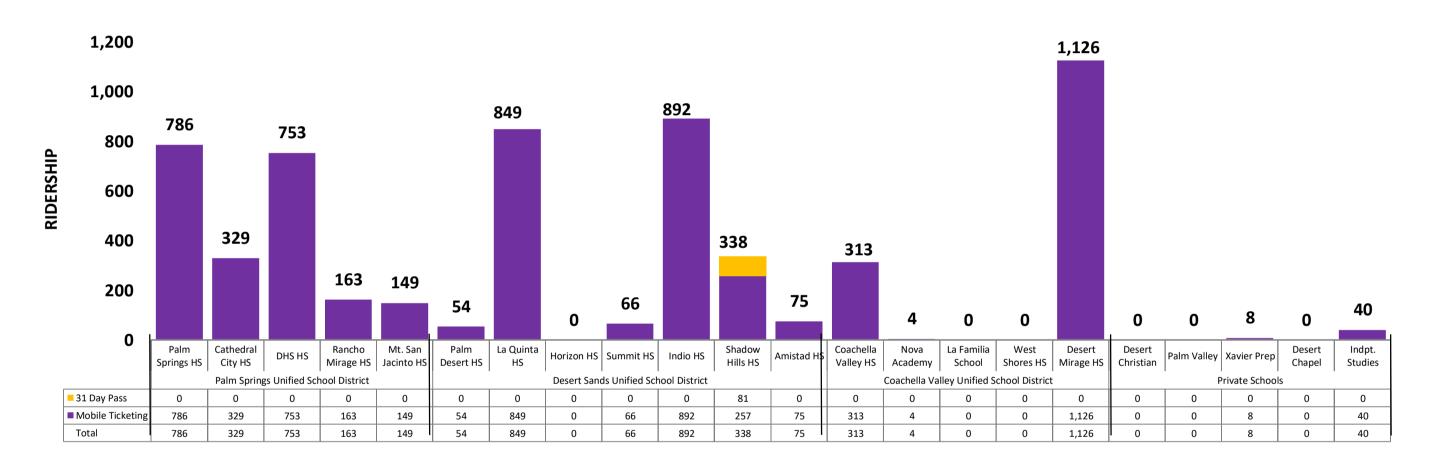
The Haul Pass CSUSB program was introduced in September 2019.

This chart represents monthly ridership on the Haul Pass CSUSB.

For the month of July 2024, CSUSB contributed 474 rides from 66 unique users. From that total, 344 rides were used on Route 10 and 130 rides on the fixed route system.

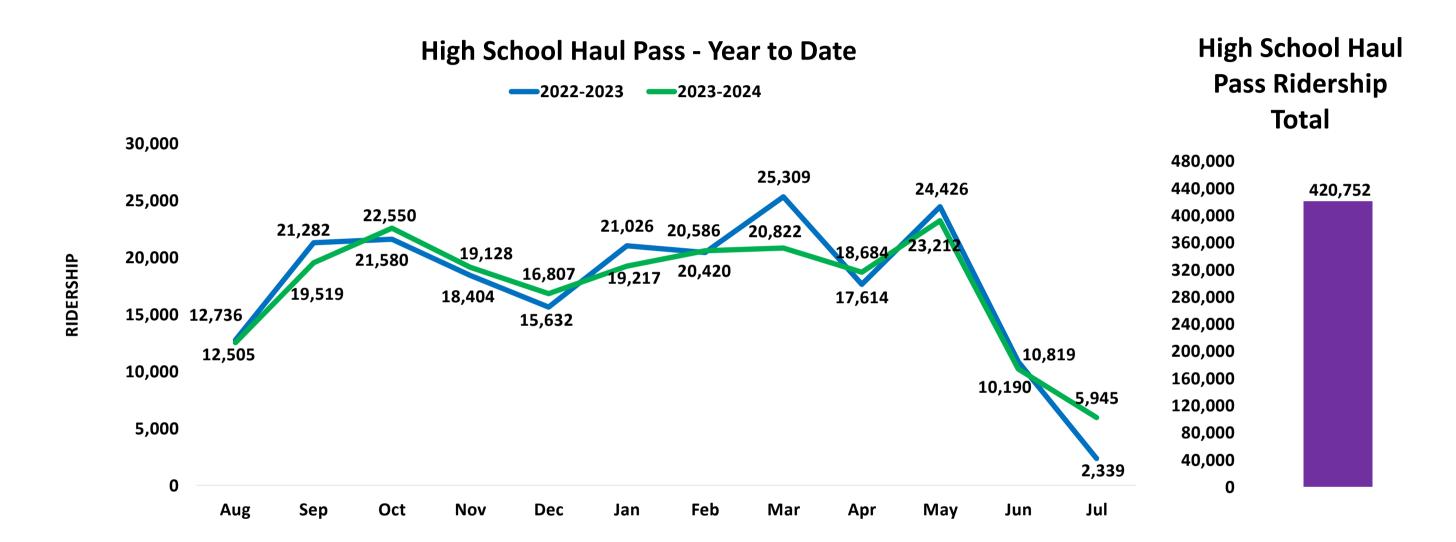
High School Haul Pass - July 2024





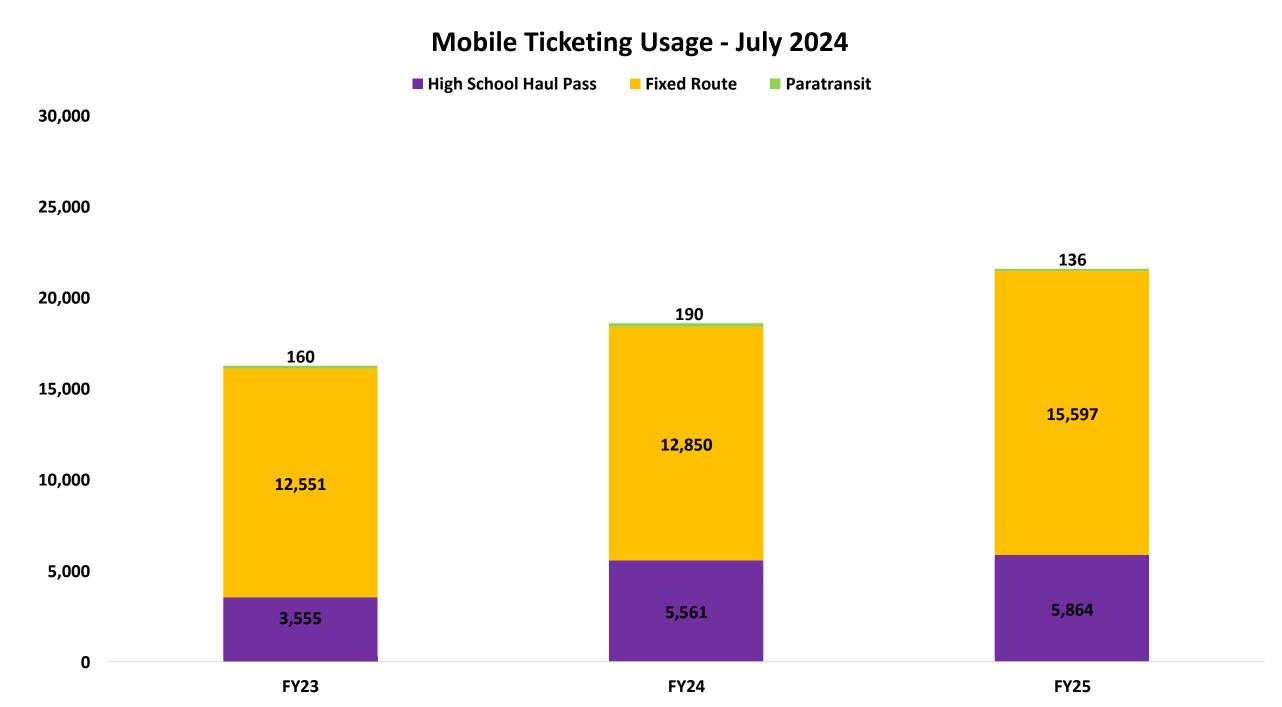
The High School Haul Pass program was introduced in August 2021.

This chart represents a monthly combination of Mobile Ticketing and 31 Day Pass ridership by school for the High School Haul Pass.



The High School Haul Pass program was introduced in August 2021.

This chart represents monthly ridership comparison for the High School Haul Pass.



This chart represents all monthly mobile ticketing usage by catergory based on the Token Transit app data.

The total for July 2024 includes the following passes used through Token Transit: High School Haul Pass, COD Haul Pass, Fixed Route and Paratransit. A total of 1,616 unique users used mobile ticketing. Unique users made a total of 23,860 rides.

SunLine Transit Agency

CONSENT CALENDAR

DATE: September 25, 2024 RECEIVE & FILE

TO: Finance/Audit Committee

Board of Directors

RE: Board Member Attendance for July 2024

Summary:

The attached report summarizes the Board of Directors' attendance for fiscal year to date July 2024.

Recommendation:

Receive and file.

FY 24/25		Board Member Matrix Attendance												
	Jul	Aug	Sep	Oct	Nov	Dec	Jan	Feb	Mar	Apr	May	Jun	Total Meetings	Total Attended
Desert Hot Springs	Χ												10	1
Palm Desert	Х												10	1
Palm Springs	Х												10	1
Cathedral City	X												10	1
Rancho Mirage	Х												10	1
Indian Wells	Х												10	1
La Quinta	Х												10	1
Indio	X												10	1
Coachella	X												10	1
County of Riverside	Х												10	1

X - ATTENDED (Primary/Alternate)

DARK -

SunLine Services Group

CONSENT CALENDAR

DATE: September 25, 2024 RECEIVE & FILE

TO: Taxi Committee

Board of Directors

RE: Checks \$1,000 and Over Report for June and July 2024

Summary:

This report lists all of the checks processed at the Agency with a value of over \$1,000 for a given month.

Recommendation:

Receive and file.

SunLine Regulatory Administration Checks \$1,000 and Over June 2024

Vendor Filed As Name BURKE, WILLIAMS & SORENSEN, LLP	Description Legal Service	Check # 91311	Payment Date 06/12/2024	Payment Amount 3,209.50
SUNLINE TRANSIT AGENCY	Payroll Liabilities 06/07/2024	91315	06/19/2024	2,532.16
SUNLINE TRANSIT AGENCY	Payroll Liabilities 06/21/2024	91318	06/25/2024	2,532.16
BURKE, WILLIAMS & SORENSEN, LLP	Legal Service	91310	06/05/2024	1,078.00
Total Checks Over \$1,000 Total Checks Under \$1,000 Total Checks	\$9,351.82 \$1,638.57 \$10,990.39			

SunLine Regulatory Administration Checks \$1,000 and Over July 2024

Vendor Filed As Name SUNLINE TRANSIT AGENCY	Description Due To Transit Jul 2023-May 2024	Check # 91328	Payment Date 07/10/2024	Payment Amount 12,746.36
VALLEY OFFICE EQUIPMENT, INC.	Computer/Network Support	91326	07/03/2024	3,102.12
SUNLINE TRANSIT AGENCY	Payroll Liabilities 07/19/2024	91333	07/24/2024	2,532.16
SUNLINE TRANSIT AGENCY	Payroll Liabilities 07/03/2024	91329	07/10/2024	2,505.64
Total Checks Over \$1,000 Total Checks Under \$1,000 Total Checks	\$20,886.28 \$1,499.91 \$22,386.19			

SunLine Services Group

CONSENT CALENDAR

DATE: September 25, 2024 RECEIVE & FILE

TO: Taxi Committee

Board of Directors

RE: Monthly Budget Variance Report for June & July 2024

Summary:

The budget variance report compares revenues and expenses to the respective line item budgets. The report identifies current monthly revenues and expenses as well as fiscal year to date (FYTD) values. The budgetary figures are represented as a straight line budget. Accordingly, the current monthly budget values are calculated by taking 1/12th of the annual budget. The FYTD budget values for the month of June 2024 are equal to 12/12^{ths} and the month of July 2024 are equal to 1/12^{ths} of the respective yearly budgets.

Year to Date Summary

- As of June 30, 2024, the organization's unaudited revenues are \$5,212 or 2.6% above the FYTD budget.
- As of June 30, 2024, unaudited expenditures are \$64,923 or 32.8% below the FYTD budget.
- The net FYTD unaudited operating gain (loss) after expenses is \$70,135.
- As of July 31, 2024, the organization's revenues are \$1,995 or 12.63% above the FYTD budget.
- As of July 31, 2024, expenditures are \$9,420 or 59.62% below the FYTD budget.
- The net FYTD operating gain (loss) after expenses is \$11,415.

Recommendation:

Receive and file.

SunLine Regulatory Administration Budget Variance Report June 2024 - Unaudited

	Current Month			Year to Date				
Description	FY24 Total Budget	Actual	Budget	Positive (Negative)	FYTD Actual	FY24 FYTD Budget	Positive (Negative)	Percentage Remaining
Revenues:								
Revenue Fines	3,500	375	292	83	2,100	3,500	(1,400)	40.0%
New Driver Permit Revenue	750	75	63	13	1,950	750	1,200	-160.0%
Taxi Business Permit	96,000	(11,579)	8,000	(19,579)	96,000	96,000	-	0.0%
Driver Transfer Revenue	125	-	10	(10)	200	125	75	-60.0%
Driver Renewal Revenue	1,800	100	150	(50)	2,025	1,800	225	-12.5%
Driver Permit Reinstatement/Replacement	-	-	-	-	20	-	20	0%
Vehicle Permit Revenue	94,000	21,858	7,833	14,025	99,092	94,000	5,092	-5.4%
Operator Application Fee	1,500	1,500	125	1,375	1,500	1,500	-	0.0%
Total Revenue	197,675	12,329	16,473	(4,144)	202,887	197,675	5,212	2.6%
Expenses:								
Salaries and Wages	94,908	1,443	7,909	6,466	64,646	94,908	30,262	31.9%
Fringe Benefits	41,202	1,392	3,434	2,042	36,664	41,202	4,538	11.0%
Services	39,609	12,038	3,301	(8,737)	21,497	39,609	18,112	45.7%
Supplies and Materials	3,965	170	330	161	1,988	3,965	1,977	49.9%
Utilities	5,802	-	484	484	2,418	5,802	3,385	58.3%
Casualty and Liability	5,589	-	466	466	2,329	5,589	3,260	58.3%
Taxes and Fees	100	-	8	8	-	100	100	100.0%
Miscellaneous	6,500	62	542	480	3,210	6,500	3,290	50.6%
Total Expenses	197,675	15,104	16,473	1,369	132,752	197,675	64,923	32.8%
Total Operating Surplus (Deficit)	\$ -	\$ (2,775)			\$ 70,135			

Budget Variance Analysis - SunLine Regulatory Administration

Revenue

- The positive variance in revenue is largely due to vehicle permit revenue
- As of FYTD24, there is a decrease of 17,127 taxi trips compared to FYTD23.

ıaxı	Irı	Ŋ٩

	FY23-June	FY24-June	Variance	%∆
Trips	6,738	5,083	(1,655)	-24.6%

		Taxi Trips		
	FYTD-FY23	FYTD-FY24	Variance	%∆
Trips	123,784	106,657	(17,127)	-13.8%

Salaries and Wages

• Wage expenses are below budget due to vacancies throughout the year

Fringe Benefits

• Fringe benefit expenses are within an acceptable range of the budget

Services

• The favorable variance is due to lower than expected costs for legal and temporary help services

Supplies and Materials

• Supplies and material expenses are within an acceptable range of the budget

Utilities

• Utility expenses are within an acceptable range of the budget

Casualty and Liability

• Casualty and liability expenses are within an acceptable range of the budget

Taxes and Fees

• Tax expenses are within an acceptable range of the budget.

Miscellaneous

• Miscellaneous expenses are within an acceptable range of the budget

SunLine Regulatory Administration Budget Variance Report July 2024

			Current Month					Year to Date			
Description	FY25 Total Budget	Actual	Budget	Positive (Negative)	FYTD Actual	FY25 FYTD Budget	Positive (Negative)	Percentage Remaining			
Revenues:				_				_			
Revenue Fines	3,500	750	292	458	750	292	458	78.6%			
New Driver Permit Revenue	750	225	63	163	225	63	163	70.0%			
Taxi Business Permit	96,000	10,667	8,000	2,667	10,667	8,000	2,667	88.9%			
Driver Transfer Revenue	125	-	10	(10)	-	10	(10)	100.0%			
Driver Renewal Revenue	1,725	100	144	(44)	100	144	(44)	94.2%			
Vehicle Permit Revenue	86,000	6,053	7,167	(1,113)	6,053	7,167	(1,113)	93.0%			
Operator Application Fee	1,500	-	125	(125)	-	125	(125)	100.0%			
Total Revenue	189,600	17,795	15,800	1,995	17,795	15,800	1,995	12.6%			
Expenses:											
Salaries and Wages	88,369	3,476	7,364	3,888	3,476	7,364	3,888	96.1%			
Fringe Benefits	61,290	2,780	5,108	2,327	2,780	5,108	2,327	95.5%			
Services	18,315	-	1,526	1,526	-	1,526	1,526	100.0%			
Supplies and Materials	3,585	-	299	299	-	299	299	100.0%			
Utilities	5,802	-	484	484	-	484	484	100.0%			
Casualty and Liability	5,589	-	466	466	-	466	466	100.0%			
Taxes and Fees	50	-	4	4	-	4	4	100.0%			
Miscellaneous	6,600	123	550	427	123	550	427	98.1%			
Total Expenses	189,600	6,380	15,800	9,420	6,380	15,800	9,420	59.6%			
Total Operating Surplus (Deficit)	\$ -	\$ 11,415			\$ 11,415						

Budget Variance Analysis - SunLine Regulatory Administration

Revenue

- The positive variance in revenue is largely due to vehicle permit revenue
- As of FYTD25, there is a decrease of 504 taxi trips compared to FYTD24.

		raxi irips		
	FY24-July	FY25-July	Variance	%∆
Trins	5.007	4 503	(504)	-10.1%

		raxi irips		
	FYTD-FY24	FYTD-FY25	Variance	%∆
Trips	5,007	4,503	(504)	-10.1%

Salaries and Wages

• Wage expenses are below budget due to vacancies throughout the year

Fringe Benefits

• Fringe benefit expenses are within an acceptable range of the budget

Services

• The favorable variance is due to lower than expected costs for legal and temporary help services

Supplies and Materials

• Supplies and material expenses are within an acceptable range of the budget

Utilities

• Utility expenses are within an acceptable range of the budget

Casualty and Liability

• Casualty and liability expenses are within an acceptable range of the budget

Taxes and Fees

• Tax expenses are within an acceptable range of the budget.

Miscellaneous

• Miscellaneous expenses are within an acceptable range of the budget

SunLine Services Group

CONSENT CALENDAR

DATE: September 25, 2024 RECEIVE & FILE

TO: Taxi Committee

Board of Directors

RE: Taxi Trip Data – July 2024

Summary:

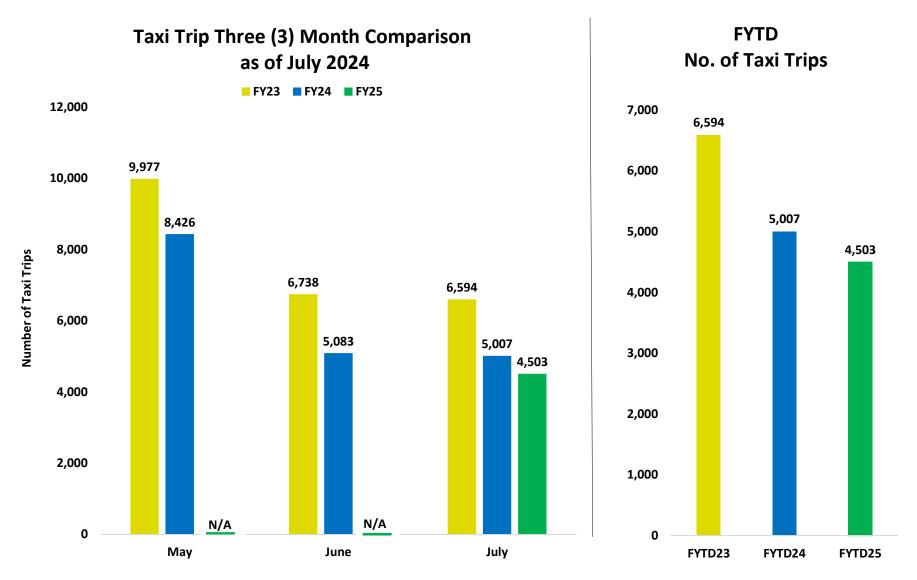
The attached charts summarize the total number of taxi trips generated in the Coachella Valley for the previous three (3) month period and total taxi trips for the current fiscal year to date (FYTD) compared to the last two (2) fiscal years.

For the month of July, there were 504 fewer taxi trips in July 2024 serviced by one (1) more cab when compared to July 2023 (47 cabs in 2024 compared to 46 cabs in 2023).

There were 504 fewer taxi trips for FYTD25 compared to FYTD24.

Recommendation:

Receive and file.



This chart compares the three (3) most recent months and measures the total number of taxi trips taken year to date for FY23, FY24, and FY25.

SunLine Transit Agency

DATE: September 25, 2024 ACTION

TO: Finance/Audit Committee

Board of Directors

FROM: Luis Garcia, Chief Financial Officer

RE: Award of Contract for Actuarial Services

Recommendation

Recommend that the Board of Directors delegate authority to the CEO/General Manager to negotiate and execute a contract with The Howard E. Nyhart Company, Inc., dba Nyhart for actuarial services, upon approval as to form by general counsel. The proposed agreement would be for a period of three (3) years with two (2) one-year option years and a total five (5) year cost not to exceed \$629,125.

Background

SunLine Transit Agency (Agency) administers two (2) fully funded long-established defined benefit pension plans and one (1) new defined benefit pension plan established in 2022 for the new Teamsters union. As of March 31st, 2024, the combined assets in the plans exceed \$85 million and have over 800 total participants. Actuarial valuations are required to be completed for each calendar year. These actuarial valuations dictate the recommended funding rates as well as provide necessary plan details as the basis for the yearly pension audits and state controller reports. In addition to the yearly valuation reports, the Agency's actuary assists human resources staff with retirement estimates and processing retirement paperwork on an ongoing basis.

On March 20, 2024 staff issued Request for Proposal (RFP) 24-075 for actuarial services. On May 2, 2024 three (3) proposals were received. An evaluation committee reviewed the proposals in accordance with the criteria listed in the RFP and determined that Nyhart's proposal represented the best value for the Agency. Staff performed a price analysis and determined the prices to be fair, reasonable, and consistent with those currently paid by other public agencies in Riverside County for similar services. The new actuarial services contract will accommodate SunLine's actuarial needs through October 2029.

Financial Impact

The financial impact of \$629,125 over five (5) years are eligible expenses for the plans and therefore will be paid out of the respective plan's assets every year and does not directly affect the Agency's yearly operating budget.

Performance Goal

Goal 3: Organizational Health & Resiliency – Ensure the good health of the employee's pension plans that are administered in a timely, accurate and cost effective manner.

Attachments:

- Item 10a Price Analysis
- Item 10b Solicitation List



REQUEST FOR PROPOSAL ACTUARIAL SERVICES 24-075

PRICE ANALYSIS

	_	hart BAFO May 2024	auterbach BAFO May 2024	KMS BAFO May 2024	
Years 1-3 Fee	\$	369,150.00	\$ 359,250.00	\$ 228,187.50	
Year 4 Fee	\$	128,600.00	\$ 137,050.00	\$ 83,668.75	
Year 5 Fee	\$	131,375.00	\$ 142,400.00	\$ 83,668.76	
Total Proposal Value for 5 year period	\$	629,125.00	\$ 638,700.00	\$ 395,525.00	

	Difference	Delta
Difference between Nyhart and KMS	\$ 233,600.00	37.13%
Difference between Nyhart and Lauterbach	\$ (9,575.00)	1.52%

There was adequate price competition for the Actuarial Services since three (3) bidders independently contended for the contract. The 5 year award is based on the highest evaluated proposal factors; Firm/Team Background Experience, Key Personnel, Work Plan Strategy & Implementation and Price. In comparing both the initial proposals and Best and Final proposals received, Nyhart scored the highest with a total of 531.16, KMS at 463.65 Lauterbach at 455.18.

Based upon the evaluation team's review of the proposals received, it has been determined Nyhart will provide the best value to the Agency. The above pricing represent the Best and Final Offers received for this solicitation.

Prepared by:		
Sara Parrish	 	
08/07/24		

PLANETBIDS SOLICITATION LIST ACTUARIAL SERVICES 24-075

Company Name	Address	City	State	Zip	Contact Name	Email
Aon	200 E. Randolph Street	Chicago	Illinois	60601	Bradley Au	brad.au@aon.com
Athena Consulting LLC	60 South 6th St #2800	Minneapolis	Minnesota	55402	Alicia Traviss	compliance@athenaactuarial.com
Buck, A Gallagher Company	1205 Westlakes Dr	Berwyn	Pennsylvania	19312	Jason Fine	Jason.fine@buck.com
Jefferson Solutions, Inc.	14 Brittany Oaks	Clifton Park	New York	12065	Raymond R. Cerrone	mike.gaylord@jefsi.com
KMS Actuaries	52 Hunt Road	Kingston	New Hampshire	03848	Linda Bournival	lindab@kmsactuaries.com
Lauterbach & Amen, LLP	668 N. River Road	Naperville	Illinois	60563	Todd Schroeder	tschroeder@lauterbachamen.com
MandateWire	330 Hudson Street	New York	New York	10013	Rachel So	rachel.so@ft.com
Segal	1800 M Street NW	Washington	Washington D.C.	20036	Herbert Afful	hafful@segalco.com
The Howard E. Nyhart Co., Inc.	5750 Castle Creek Parkway Suite 245	Indianapolis	Indiana	46250	Amanda Hacker	amanda.hacker@nyhart.com
VIA Actuarial Solutions	121 N Washington Ave, 4th Floor	Minneapolis	Minnesota	55401	Gina Ganab	gganab@viaactuarial.com

Footnote: Bold font indicates companies that participated in the bid

SunLine Transit Agency

DATE: September 25, 2024 INFORMATION

TO: Board of Directors

FROM: Edith Hernandez, Clerk of the Board/Director of Legislative Affairs

RE: Legislative Update for September 2024

Background

As we continue developing a comprehensive legislative platform for SunLine Transit Agency, this report provides an update on key bills and policies shaping the public transit landscape. While our formal legislative program will be finalized in December 2024, current legislative activities are already influencing strategic decisions. This report outlines these developments and their potential impact on our operations and priorities.

State

In August 2024, members of SunLine's executive team met with elected and appointed officials in Sacramento. We had productive discussions with Senator Steve Padilla, Assemblymember Eduardo Garcia, staff from Speaker Robert Rivas, staff from Senate Transportation Chair Dave Cortese, and the Assembly Transportation Committee. Key topics included SunLine's priorities such as the future of transit funding, hydrogen fueling resiliency, infrastructure modernization, workforce development, and renewable energy initiatives.

The 2024 legislative session concluded just after midnight on Saturday, August 31st. This adjournment marked the end of the two (2) year 2023-24 Legislative Session. Of the 2,525 total bill vehicles introduced this year, Governor Newsom has until September 30th to act on the nearly 1,000 bills that were recently passed.

While the Agency is monitoring several bills, two are particularly noteworthy:

- AB 2561 (McKinnor) requires local public agencies with a vacancy rate exceeding 20% in any bargaining unit to publicly present updates on vacancies, recruitment, and retention efforts at least once per fiscal year, passed the Legislature in the final days of the session and now awaits action by Governor Newsom.
- SB 1420 (Caballero) adds specific hydrogen production facilities and onsite storage and processing facilities to the types of facilities that existing law makes eligible for centralized permitting and expedited review under the California Environmental Quality Act (CEQA). SB 1420 provisions apply only to projects that

have received funds from one of three sources: the Hydrogen Program administered by the CEC, section 91530 in the 2024 Climate Bond, and ARCHES. Thus, so long as hydrogen is not derived from a fossil fuel feedstock, the nature of the projects benefitting from SB 1420 will ultimately be determined by the eligibility criteria of those three funding sources.

The conclusion of the 2024 Legislative Session also signals the start of the Interim Recess and the ramp-up to the November 2024 General Election. At least 23 State Assembly seats and 12 State Senate seats are set to be filled by new state representatives, representing over 25% of each house.

Federal

Congress has not yet approved a new Continuing Resolution (CR). The CR is intended to fund the government for an additional six (6) months to avoid a shutdown. The CR has encountered delays due to opposition from some members, which has impacted the timeline for its passage. Congress is expected to be out of session from September 27th through November 12th to finish the 118th Congress.

SunLine Transit Agency will serve as the host site for a legislative breakfast with Congressman Ken Calvert on October 4, 2024, organized by the Greater Coachella Valley Chamber of Commerce. This event highlights SunLine's commitment to strengthening relationships at local, state, and federal levels. By hosting this event, SunLine continues to enhance its role and visibility within the legislative and community landscape.

SunLine Transit Agency

DATE: September 25, 2024 INFORMATION

TO: Board of Directors

FROM: Mona Babauta, CEO/General Manager

RE: General Manager's Report for September 2024

Project Update

Liquid Hydrogen Station

Construction activity is complete and contractor is in the commissioning phase. Currently the contractor is onsite with nightly bus fueling. Data gathered is being used to increase fuel flow rates and station efficiency. Work is progressing on the public dispenser in preparation for the ribbon cutting on October 10, 2024.

Maintenance Update

The main focus for fleet maintenance is ensuring vehicle availability and reliability, with an emphasis on improving staffing, training, and processes to boost efficiency. For the SunFuels team, the key objective is to commission the liquid fuel station to meet both current and future fuel demands.

Facility management is centered on infrastructure and storage improvements, including energy-saving initiatives like LED lighting and the future transfer of Agency records to Division II in Indio from weather-impacted shipping containers in Thousand Palms. Regarding Stops and Zones, the lighting campaign is progressing well. Of the 111 bus stop shelter lighting systems identified as non-functional, 88 have been repaired, with 23 remaining. Batteries and control modules have been ordered, and we expect to complete the campaign before the next Board meeting.

Operations Update

Coachella Transit Hub Service Initiation – Coachella, CA (September 1, 2024)

On September 1st, staff implemented the last of three quarterly service changes for this calendar year as dictated by our collective bargaining agreement (CBA) with the ATU. One of the biggest changes involved moving service from 5th and Vine to the new Coachella Transit Hub on 4th and Caesar Chavez. This strategic alignment led to immediate success, with positive feedback from riders about the improved service efficiency and convenience.

Community/Industry Engagement Events

APTA Technology Conference – Philadelphia, PA (August 4-7, 2024)

Dylan Narz, Deputy Chief of Transit Systems and Technology, attended the APTA technology conference in Philadelphia, PA. There, he explored a range of topics, including new fare collection and revenue management systems such as contactless payments and dynamic pricing. He also learned about emerging technologies like smart ticketing and advanced data analytics, as well as the latest cybersecurity strategies for protecting transit systems. The conference covered mobility solutions for integrating and optimizing transportation modes, effective data governance practices, enhancements in customer experience through technology. Additionally, Dylan gained insights into best practices for transit ticketing policies and digital transformation strategies. The event also provided valuable networking opportunities with industry professionals and potential collaborators. Overall, he acquired a thorough understanding of current trends and innovations in transportation technology, which will help improve our organization.

Grant Funding Award – Thousand Palms, CA (August 5, 2024)

On Monday, August 5, 2024, Congressman Ruiz presented SunLine Transit Agency with a \$500,000 funding award that was secured by the Congressman and Senator Alex Padilla. These funds will create a head start on the crucial engineering work for our solar microgrid project. This means continuing to create clean energy for our bus fleet and reducing emissions that significantly affect the Coachella Valley.

APTA Sustainability/Operations Planning and Scheduling Workshop – Washington, DC (August 18–21, 2024)

Staff from the Operations and Planning departments, as well as myself, attended the APTA Sustainability/Operations Planning and Scheduling Workshop held from August 18 to 21 in Washington, DC. Staff gained insights into sustainable public transportation practices, including facilities planning, clean bus technologies, and route optimization. Participating in this training opportunity helps staff and me prepare for a Comprehensive Operational Analysis (COA), fare/ridership studies, and microtransit (SunRide) program changes that we plan to initiate within the next calendar year.

High School Haul Pass Outreach Events (August 19, 2024 – September 18, 2024)

SunLine staff has been participating in Back to School Nights at different High Schools throughout the Coachella Valley, including La Quinta High School, Shadow Hills High School, Rancho Mirage High School, Desert Hot Springs High School, and Palm Desert High School. The purpose of these outreach events is to inform students and their parents about the opportunity that high school students have of riding the bus free through our Haul Pass program. SunLine staff has helped many students at these high schools sign up for the program on the spot at these events. We have reached out to

the remaining high schools to see when we can participate with them in bringing this information to their students and their parents.

APTA Workforce Summit – Washington, DC (August 21–23, 2024)

Staff from the Operations and Human Resources departments, as well as myself, attended the APTA Workforce Summit held from August 21 to 23 in Washington, DC. The summit focused on recuiting, reskilling, and retaining transit employees, as well as exploring funding options and developing strategies to improve workforce management skills. Attending this training and networking opportunity was important for building critical partnerships with experts in the industry to establish a much needed zero emission bus (ZEB) training and apprenticeship program for our mechanics with the latest best practices and technology.

College of the Desert Welcome Day – Palm Desert, CA (August 23, 2024)

Marketing and Haul Pass team members attended College of the Desert's Welcome Day on Friday, August 23, 2024. The event was geared toward College of the Desert students and their families. We spoke to 146 students and families about the amazing opportunity to ride the bus for free with Haul Pass, for both those in college and their younger siblings in high school.

Zero Emission Bus (ZEB) Conference – Philadelphia, PA (August 27–29, 2024)

Staff from the Maintenance department and I attended the ZEB Conference in Philadelphia, PA, from August 27 to 29. The conference featured informative sessions on bus manufacturers and infrastructure providers in the ZEB space, along with valuable insights into battery-electric and fuel cell electric buses. The information we received through this training opportunity helps our staff and me better manage our valuable investments in our hydrogen program, maintain current knowledge of best practices, as well as build collaborative partnerships with other agencies who are embarking on the same ZEB journey as SunLine. These partnerhsips are especially important for ongoing information sharing, collaboration about technology changes/improvements, and problem solving outside of these training/networking opportunities.

September 2024 Service Change Outreach – (August 27 – September 3, 2024)

SunLine staff from all departments conducted public outreach at stops of those routes that were affected by service changes effective September 1, 2024. The biggest changes included: 1) new departure times for the Route 10 Commuter Link due to a new stop at the SunLine Transit Hub in Thousand Palms, and 2) the implementation of new service at the Coachella Transit Hub resulting in the discontinuation of service at the 5th and Vine stop. Other ways we communicated the changes were through the media with a press release, communication on our website and social media. There

were many opportunities to interact with our riders, and, generally, staff received positive feedback.

SunLine Youth Sustainability Advisory Committee's 1st meeting of 2024-25 School Year – Thousand Palms, CA (September 3, 2024)

The SunLine Youth Sustainability Advisory Committee held its first meeting of the 2024-2025 year on September 3, 2024. This is the Committee's third active year and we have a great group of students ready to learn more about what SunLine does. They seem to be excited about how they can help educate their peers on topics regarding public transportation, clean energy and sustainability.

7th International Conference on Women and Gender in Transportation (WGiT) – Irvine, CA (September 9-11, 2024)

Staff attended the 7th International Conference on Women and Gender in Transportation (WGiT) from September 9-11 in Irvine, CA. The conference focused on promoting gender equity and inclusion in transportation, highlighting research, policies, and best practices that support women's advancement in the industry. Women are generally underrepresented in the transportation industry, and this event is a good way to encourage passion, energy, leadership capacity, and a growth mindset among our staff.

Driver Hiring Event – Thousand Palms, CA (September 9 and 11, 2024)

The Human Resources department, along with other staff members, hosted a two-day on-site driver hiring event on September 9 and 11. The team extended contingent offers to 15 candidates and is now completing final steps of the hiring process. A big thank you to our Human Resources department for organizing a successful event that will help us recruit more drivers to support our mission of serving the Coachella Valley.

2024 Latinos in Transit Leadership Academy Summit – Portland, OR (September 12-14, 2024)

Staff attended the 2024 Latinos in Transit (LIT) Leadership Summit held from September 12 to 14 in Portland, Oregon. This annual event gathers transit professionals to discuss key industry issues and promotes leadership within the Latino and other minority communities in public transportation. The highlight of the summit was the Latinos in Transit Leadership Academy (LITLA) graduation ceremony. I want to congratulate Diosleyn Ayala Moreno, Planning Manager, Jessica Leon, Scheduler, and Edith Hernandez, Clerk of the Board/Director of Legislative Affairs, on their graduation from the Latinos in Transit's Leadership Academy. In order to graduate, each member completed a capstone project on a key issue facing the industry.

Staff's exposure to the networking and collaboration opportunity, as well as the relationships built through LITLA, is a strategy for helping them develop a deeper

understanding of the transit industry, growing their passion for public transportation, and retaining their talent at SunLine.

Greater Coachella Valley Chamber of Commerce – All Valley Mayors, County & Tribal Chairpersons Luncheon – Indian Wells, CA (September 13, 2024)

Management team members and I attended the Greater Coachella Valley Chamber of Commerce – All Valley Mayors, County & Tribal Chairpersons Luncheon on September 13. This engaging event brought together key leaders from across the Coachella Valley to discuss topics vital to the local business community. Staff gained valuable insights into the valley's current prosperity, potential challenges, and future outlook.

Benefits Fair – Thousand Palms, CA (September 16, 2024)

The Human Resources department kicked off open enrollment by hosting a Benefits Fair for all employees held on September 16. The fair featured over 16 vendors and served as a one-stop resource for open enrollment assistance, benefits information from healthcare providers, and complimentary flu and COVID-19 vaccinations. More than 100 employees attended, gaining valuable insights into the open enrollment process.